South Village Community Development District

August 9, 2022



South Village Community Development District

475 West Town Place Suite 114 St. Augustine, Florida 32092

Call In # 1-800-264-8432 Code 537347 District Website: www.SouthVillageCDD.com

August 2, 2022

Board of Supervisors South Village Community Development District

Dear Board Members:

The South Village Community Development District Meeting is scheduled for Tuesday, August 9, 2022 at 6:30 p.m. at the Eagle Landing Residents Club, 3975 Eagle Landing Parkway, Orange Park, Florida 32065.

Following is the advance agenda for the meeting:

- I. Roll Call
- II. Audience Comments
- III. Approval of Minutes of the June 7, 2022 Meeting
- IV. Update Regarding Open Items
 - A. Update on Phase 5 Construction
- V. Acceptance of Fiscal Year 2021 Audit Report
- VI. Consideration of Revised 2022 Standard Billing Rates with Matthews Design Group
- VII. Discussion of Fiscal Year 2023 Approved Budget (Public Hearing Date to Adopt September 6, 2022)
- VIII. Consideration of Agreement with View Point Security
 - IX. Consideration of Interlocal Agreement with Middleburg High School Swim Team
 - X. Staff Reports

- A. General Manager Report
- B. District Counsel
- C. District Manager Discussion of Fiscal Year 2023 Meeting Schedule
- D. District Engineer Public Facility Report
- XI. Supervisor's Requests
- XII. Audience Comments
- XIII. Financial Reports
 - A. Balance Sheet as of June 30, 2022 and Statement of Revenues and Expenses for the Period Ending June 30, 2022
 - B. Assessment Receipt Schedule
 - C. Approval of Check Register
- XIV. Next Scheduled Meeting: September 6, 2022 @ 6:30 p.m. @ Eagle Landing Residents Club
- XV. Adjournment

Board Oversight

- A. Chairman Payton Gym/Tennis
- B. Vice Chairman Randy Smith Parks
- C. Supervisor Brink Aquatics Center
- D. Supervisor Rick Smith Golf
- E. Supervisor Warren Landscape Maintenance



MINUTES OF MEETING SOUTH VILLAGE COMMUNITY DEVELOPMENT DISTRICT

The regular meeting of the Board of Supervisors of the South Village Community Development District was held Tuesday, June 7, 2022 at 6:30 p.m. at the Eagle Landing Residents Club, 3975 Eagle Landing Parkway, Orange Park, Florida.

Present and constituting a quorum were:

Chris Payton Chairman

Randy Smith Vice Chairman by telephone

Rick Smith Supervisor
Glenn Warren Supervisor
Allan Brink Supervisor

Also present were:

Marilee Giles District Manager Katie Buchanan District Counsel

Alex Acree District Engineer by telephone

Matt BiagettiDirector of Operations, Honours GolfJim HahnGeneral Manager, Honours GolfJosh HeintzmanGolf Professional, Honours Golf

Joe Halifco Operations, Honours Golf

The following is a summary of the actions taken at the June 7, 2022 meeting. An audio copy of the proceedings can be obtained by contacting the District Manager.

FIRST ORDER OF BUSINESS Roll Call

Ms. Giles called the meeting to order at 6:30 p.m. and called the roll.

SECOND ORDER OF BUSINESS Audience Comments

There being none, the next item followed.

THIRD ORDER OF BUSINESS

Approval of the Minutes of the May 3, 2022

Meeting

On MOTION by Mr. Brink seconded by Mr. Warren with all in favor the minutes of the May 3, 2022 meeting were approved as presented.

FOURTH ORDER OF BUSINESS

Update Regarding Open Items

A. Update on Phase 5 Construction

Mr. Biagetti stated we did hear from Dream Finders they are supposed to have their curbing inspected and once that passes they will move forward with their second lift of asphalt. There is no further information on their entry or street signs.

Mr. Payton stated Dream Finders has some curbing to fix before the inspection can be scheduled. It will be a month and a half to two months before the second lift goes in.

B. Sales Office Assessment Methodology

Ms. Giles stated GMS completed the assessment methodology for the sales center and that has been added to the proposed budget. The sales center equated to 6 ERUs and an approximate assessment amount of \$2,990. I think you will be pleased with GMS' invoice for that, the board had approved \$7,500 and GMS was able to do that for a lot less since we just did it on the general fund and community appearance side of the budget and I expect to have that invoice tomorrow.

FIFTH ORDER OF BUSINESS

Consideration of Resolution 2022-05 Approving the Proposed Budget for Fiscal Year 2023 and Setting a Public Hearing Date to Adopt (August 9, 2022)

Ms. Giles stated Resolution 2022-05 approves the proposed fiscal year 2023 budget and sets the public hearing for August 9, 2022 at 6:30 p.m. in this same location. The overall increase in the general fund budget is about \$33,000 that includes a small increase in the administrative expenses, due mostly from an increase in insurance cost and the community appearance increased by \$29,000. PDF page 21 shows the changes from FY 2022 to FY 2023. It does show the board's guidance of a \$60 increase in assessments per lot and under platted lots you will see the sales center.

Mr. Biagetti stated we took everything out of Phase 5 and 6 maintenance and included it in the landscape line item. We did see a 4% increase overall for landscape in the next fiscal year.

Mr. Payton stated there is an overall increase and I expected a decrease.

Ms. Giles stated the big difference in community appearance is the Phase 5 and 6 maintenance line went from \$60,000 to \$26,000 and at the same time landscape went up from \$171,000 to \$223,000.

Mr. Hahn gave an overview of the golf, recreation, and capital reserve budgets.

On MOTION by Mr. Payton seconded by Mr. Brink with all in favor Resolution 2022-05 approving the proposed budget and setting the public hearing for August 9, 2022 was approved.

SIXTH ORDER OF BUSINESS

Discussion of Suspension Letters

Ms. Buchanan stated the chairman and I discussed that if there is someone in the audience who received a letter and wants to provide input to the board, raise your hand when I'm done speaking. If someone is not here and has not provided any information then the board will go with the staff recommendation and move forward with their decision. If someone is here, we will go to staff first then the participant in the audience to provide input. I want to note for the board that it is my recommendation that if the offense involves a minor then I would not refer to that minor by name to protect their privacy.

Mr. Hahn stated the first incident regarding a fight, we made a recommendation for one resident a one-month suspension and the other individual a three-month suspension. We recommend the one-month suspension be lifted because it has been about a month since the letter went out and the individual who provoked the fight get an additional two-month suspension equaling a three-month suspension.

Next deals with theft, we feel we have done a very thorough job looking into this matter, supplying you with testimony eyewitnesses, and the fact that we found the merchandise taken from the business center on the two people involved. We stand by our recommendation of a six-month suspension for those two individuals with five months to be served allowing for the one month that has been served so there will be an additional five-months.

The other one, the flipping of a cart happened on the golf course. They could have caused serious damage to themselves from flipping a cart over. Making light of it requires a suspension. A resident was involved and a public player and all the public players have been red flagged we are not letting them back on the golf course and we may make that as long as a year. We don't need people like that on the golf course causing what could have been a very serious situation for

no reason other than horseplay. The resident was not involved in flipping the golf cart, he was part of the group and we have not had any problems with this resident in the past and we recommend that suspension be lifted for him. He served a one-month suspension and we ask that be lifted but we will keep a red flag in place for the public players. We received a letter from the family.

The last one has to do with treatment and abusive action towards staff. The police were involved in this situation, Mr. Payton was involved and we have a lot of information that showed not only poor behavior but threatening and concerning behavior of a resident. Things that should never be done to staff. We had staff who locked themselves in an office because they were afraid to confront this person. We are concerned about this incident and the treatment of our staff. Our recommendation is a six-month suspension for that individual and we are asking you to move forward and approve.

On MOTION by Mr. Payton seconded by Mr. Brink with all in favor the recommendations of the management for all cases was accepted.

SEVENTH ORDER OF BUSINESS Staff Reports

A. General Manager - Report

A copy of the operations report was included as part of the agenda package and included the operations of the amenity center, athletic center, tennis facility, golf and clubhouse operations, common areas and retention ponds and landscaping.

Mr. Biagetti stated there is a small amount of funds left in the Phase 5 and 6 bonds and I think a good idea came from Supervisor Randy Smith of adding some seeded areas. We have some areas that didn't germinate as well as we hoped and I'm not sure what the total cost will be, but we are looking to add some seed to fill in some bare areas around the dog park, park site, soccer fields. We can allocate \$400 from the fund to cover a portion of the reseed.

Looking at the early access swim that was requested by a resident, one option would be to provide a key fob type access to the gates that is a little pricey or we could staff it and eliminate a lot of concerns we have. If we opened three days a week in peak season at 5 a.m. or 6 a.m. and for eight months that would be an extra \$7,500 in labor. Modifying and adding to our key fob system would probably be \$20,000 to \$30,000 to modify a gate to give access to the pool area without staff here.

Mr. Payton asked when do you think you can get started with that?

Mr. Biagetti stated a lot would depend on finding staff to be here at 5 or 6 a.m., who we have on staff to make sure the chemicals are good and get everything opened. If that is the board direction we will get working on that tomorrow and see who we can get in that early.

Mr. Payton stated let's try it.

Mr. Biagetti stated we can start out slow with Tuesday and Thursday.

B. District Counsel

There being none, the next item followed.

C. District Manager

There being none, the next item followed.

D. District Engineer

1. Stormwater Needs Analysis

Mr. Acree presented the stormwater needs analysis, copy of which was included in the agenda package and will be sent to Clay County.

2. Public Facility Report

Mr. Acree we are still working on the public facility report and will have that for the next meeting.

EIGHTH ORDER OF BUSINESS Supervisor's Requests

Other items discussed: capital improvement program, institute cart path only on a given day, clean walkways, appropriate swim wear policy, family appropriate swim wear, no thong style bathing suits, additional seating at dog park, non-resident use of tennis courts.

NINTH ORDER OF BUSINESS Audience Comments

Other items discussed: guests with sports bras and athletic shorts, situation at the clubhouse with teens, cleanliness of some of the common areas, restrooms, gym and sometimes the pool, hire a professional service to clean rather than young employees, perhaps form a committee or group

to look at the details when things need attention, condition/treatment/appearance of ponds, care of bushes along Tynes, trimming of shrubs around monument sign.

TENTH ORDER OF BUSINESS Financial Reports

A. Balance Sheet as of April 30, 2022 and Statement of Revenues and Expenses for the Period Ending April 30, 2022

The balance sheet and income statement were included as part of the agenda package.

B. Assessment Receipt Schedule

The assessment receipt Schedule was included as part of the agenda package.

C. Approval of Check Register

On MOTION by Mr. Brink seconded by Mr. Payton with all in favor the check register was approved.

ELEVENTH ORDER OF BUSINESS

Next Meeting Scheduled for Tuesday, July 5, 2022 at 6:30 p.m. at Eagle Landing Residents Club

Ms. Giles stated the next meeting will be held July 5, 2022 at 6:30 p.m. in the same location.

On MOTION by Mr. Payton seconded by Mr. Brink with all in favor the meeting adjourned at 8:05 p.m.

Secretary/Assistant Secretary	Chairman/Vice Chairman



A.

PHASE 5 UPDATE 8.1.22

Matthew,

Working on getting updated proposals for the signs and hope to have the contractors started in August. Should also have the street sign installation completed in August / early September.



Louis Cowling

Land Development Manager **Dream Finders Homes**

a: 14701 Philips Highway, Suite 300, Jacksonville, FL 32256

m: 904.907.6388

e: louis.cowling@dreamfindershomes.com

w: www.dreamfindershomes.com











Eagle Landing – Phase 5B

Eagle Landing Residents,

Final Lift Paving – Curb Repairs

The paving project that <u>Dream Finders Homes</u> will be completing is for <u>Eagle Landing Phase 5B</u>. The Curb repair portion of the project will be starting on <u>August 1, 2022</u> weather permitting. This will include all sections of roadway within Phase 5A. Paving to follow curb repair.

Curb Replacement

• Curb repair and replacement will begin on August 1, 2022 and will continue until completed. Cones will be placed in areas under construction. Some driveways will be impacted, but the contractor will make effort to keep access open to portions of the driveway during repairs. Please do not drive over new curbs for 24hours.

Leaving Home

- Crews will be onsite by 7am, but no traffic should be disrupted before 8am.
- Contractor will NOT fully block both sides of the road at the same time..
- The paving equipment moves slowly and can potentially block your driveway for a period of 30 minutes or more. It is recommended that you park outside the paving area the night before if you are required to be leaving home after 8am at a scheduled time.
- Do NOT park on the street anywhere within or near the section to be paved that same day
- You may immediately drive on fresh asphalt, but should be careful NOT to turn your wheels or "dry steer" if the car is not in motion. This will damage the asphalt.

Returning Home

- Paving Operations are typically completed for the day by 5:30pm.
- DFH, and the Contractor will NOT block thru traffic from returning home or service companies from making pickup/ deliveries.
- You may drive on the new asphalt the same day to access your home.
- DO NOT DRIVE OVER THE TAR COAT ON THE ROAD.
- <u>DFH</u>, the South Village CDD, and the contractor will NOT be responsible for tire tracks on your driveway from the TAR COAT.

Other Items

- Prior to the paving date, curbing with structural damage will be replaced. NOT ALL cracked curbs are replaced.
- Following the paving date, re-striping of the pavement markings will be completed.
- *** This schedule represents time frames based upon past experience and is subject to change based on external factors beyond control.

This schedule is being provided to help you be able to make alternate arrangements should you need access to/from your home during this project. We apologize for any inconvenience created by this paving.



South Village Community Development District

ANNUAL FINANCIAL REPORT

September 30, 2021

South Village Community Development District

ANNUAL FINANCIAL REPORT

September 30, 2021

TABLE OF CONTENTS

	Page <u>Number</u>
REPORT OF INDEPENDENT AUDITORS	1-2
MANAGEMENT'S DISCUSSION AND ANALYSIS	3-8
BASIC FINANCIAL STATEMENTS Government-wide Financial Statements Statement of Net Position Statement of Activities	9 10
Fund Financial Statements Balance Sheet – Governmental Funds	11
Reconciliation of Total Governmental Fund Balances to Net Position of Governmental Activities	12
Statement of Revenues, Expenditures and Changes in Fund Balances – Governmental Funds	13
Reconciliation of the Statement of Revenues, Expenditures and Changes in Fund Balances of Governmental Funds to the Statement of Activities Statement of Revenues, Expenditures and Changes in Fund	14
Balances – Budget and Actual – General Fund Statement of Revenues, Expenditures and Changes in Fund	15
Balances – Budget and Actual – Special Revenue – Recreation Fund Statement of Fund Net Position – Enterprise Fund	16 17
Statement of Revenues, Expenses and Changes in Fund Net Position – Enterprise Fund Statement of Cash Flows – Enterprise Fund	18 19
Notes to Financial Statements	20-37
INDEPENDENT AUDITORS' REPORT ON INTERNAL CONTROL OVER FINANCIAL REPORTING AND ON COMPLIANCE AND OTHER MATTERS BASED ON AN AUDIT OF FINANCIAL STATEMENTS PERFORMED IN ACCORDANCE WITH GOVERNMENT AUDITING STANDARDS	38-39
MANAGEMENT LETTER	40-44
INDEPENDENT ACCOUNTANTS' REPORT/COMPLIANCE WITH SECTION 218.415, FLORIDA STATUTES	45

Certified Public Accountants PL

600 Citrus Avenue Suite 200 Fort Pierce, Florida 34950

772/461-6120 // 461-1155 FAX: 772/468-9278

REPORT OF INDEPENDENT AUDITORS

To the Board of Supervisors South Village Community Development District Clay County, Florida

Report on the Financial Statements

We have audited the accompanying financial statements of South Village Community Development District as of and for the year ended September 30, 2021, and the related notes to financial statements, which collectively comprise the District's basic financial statements as listed in the table of contents.

Management's Responsibility for the Financial Statements

Management is responsible for the preparation and fair presentation of these financial statements in accordance with accounting principles generally accepted in the United States of America; this includes the design, implementation, and maintenance of internal control relevant to the preparation and fair presentation of financial statements that are free from material misstatement, whether due to fraud or error.

Auditor's Responsibility

Our responsibility is to express an opinion on these financial statements based on our audit. We conducted our audit in accordance with auditing standards generally accepted in the United States of America and the standards applicable to financial audits contained in *Government Accounting Standards*, issued by the Comptroller General of the United States. Those standards require that we plan and perform the audit to obtain reasonable assurance about whether the financial statements are free from material misstatement.

An audit involves performing procedures to obtain audit evidence about the amounts and disclosures in the financial statements. The procedures selected depend on the auditor's judgment, including the assessment of the risks of material misstatement of the financial statements, whether due to fraud or error. In making those risk assessments, the auditor considers internal control relevant to the entity's preparation and fair presentation of the financial statements in order to design audit procedures that are appropriate in the circumstances, but not for the purpose of expressing an opinion on the effectiveness of the entity's internal control. Accordingly, we express no such opinion. An audit also includes evaluating the appropriateness of accounting policies used and the reasonableness of significant accounting estimates made by management, as well as evaluating the overall presentation of the financial statements.

We believe that the audit evidence we have obtained is sufficient and appropriate to provide a basis for our audit opinion.

Fort Pierce / Stuart



To the Board of Supervisors
South Village Community Development District

Opinion

In our opinion, the financial statements referred to above present fairly, in all material respects, the respective financial position of the governmental activities, business-type activities, and each major fund of the South Village Community Development District as of September 30, 2021, and the respective changes in financial position and cash flows for the Enterprise Fund and the budgetary comparison for the General and Special Revenue Funds for the year then ended in conformity with accounting principles generally accepted in the United States of America.

Other Matters

Required Supplementary Information

Accounting principles generally accepted in the United States of America require that the Management's Discussion and Analysis be presented to supplement the basic financial statements. Such information, although not a part of the basic financial statements, is required by *Governmental Accounting Standards Board* who considers it to be an essential part of financial reporting for placing the basic financial statements in an appropriate operational, economic, or historical context. We have applied certain limited procedures in accordance with governmental auditing standards generally accepted in the United States of America, which consisted principally of inquires of management regarding the methods of preparing the information and comparing the information for consistency with management's responses to our inquiries, the basic financial statements, and other knowledge we obtained during our audit of the basic financial statements. We do not express an opinion or provide any assurance on the information because the limited procedures do not provide us with sufficient evidence to express an opinion or provide any assurance.

Other Reporting Required by Government Auditing Standards

In accordance with *Government Auditing Standards*, we have also issued a report dated June 23, 2022 on our consideration of the District's internal control over financial reporting and on our tests of its compliance with certain provisions of laws, regulations and contracts.

The purpose of that report is to describe the scope of our testing of internal control over financial reporting and compliance and the results of that testing, and not to provide an opinion on internal control over financial reporting or on compliance. That report is an integral part of an audit performed in accordance with *Government Auditing Standards* in considering South Village Community Development District's internal control over financial reporting and compliance.

Berger, Toombs, Elam, Gaines & Frank Certified Public Accountants PL

Berger Joonbo Glam

Fort Pierce, Florida

June 23, 2022

South Village Community Development District MANAGEMENT'S DISCUSSION AND ANALYSIS For the Year Ended September 30, 2021

Management's discussion and analysis of South Village Community Development District's (the "District") financial performance provides an objective and easily readable analysis of the District's financial activities. The analysis provides summary financial information for the District and should be read in conjunction with the District's financial statements.

OVERVIEW OF THE FINANCIAL STATEMENTS

The District's basic financial statements comprise three components; 1) Government-wide financial statements, 2) Fund financial statements, and 3) Notes to financial statements. The Government-wide financial statements present an overall picture of the District's financial position and results of operations. The Fund financial statements present financial information for the District's major funds. The Notes to financial statements provide additional information concerning the District's finances.

The Government-wide financial statements are the **statement of net position** and the **statement of activities**. These statements use accounting methods similar to those used by private-sector companies. Emphasis is placed on the net position of governmental activities and business-type activities and the change in net position. Governmental activities are primarily supported by special assessments. Business-type activities are supported by charges to the users of those activities, such as golf course and restaurant service charges.

The **statement of net position** presents information on all assets and liabilities of the District, with the difference between assets and liabilities reported as net position. Net position is reported in three categories; 1) net investment in capital assets, 2) restricted and 3) unrestricted. Assets, liabilities, and net position are reported for all Governmental activities separate from the assets, liabilities, and net position of business-type activities.

The **statement of activities** presents information on all revenues and expenses of the District and the change in net position. Expenses are reported by major function and program revenues relating to those functions are reported, providing the net cost of all functions provided by the District. To assist in understanding the District's operations, expenses have been reported as governmental activities or business-type activities. Governmental activities financed by the District include general government, physical environment, culture/recreation, and debt service. Business-type activities financed by user charges include golf course and restaurant services.

Fund financial statements present financial information for governmental funds and the enterprise fund. These statements provide financial information for the major funds of the District. Governmental fund financial statements provide information on the current assets and liabilities of the funds, changes in current financial resources (revenues and expenditures), and current available resources. The enterprise fund financial statements provide information on all assets and liabilities of the funds, changes in the economic resources (revenues and expenses), and total economic resources.

South Village Community Development District MANAGEMENT'S DISCUSSION AND ANALYSIS For the Year Ended September 30, 2021

OVERVIEW OF THE FINANCIAL STATEMENTS (CONTINUED)

Fund financial statements include a balance sheet and a statement of revenues, expenditures and changes in fund balances for all governmental funds. A statement of revenues, expenditures, and changes in fund balances – budget and actual is provided for the District's General Fund and Special Revenue Fund. For the enterprise fund, a statement of fund net position, a statement of revenues, expenses, and changes in fund net position; and a statement of cash flows are presented. Fund financial statements provide more detailed information about the District's activities. Individual funds are established by the District to track revenues that are restricted to certain uses or to comply with legal requirements.

The government-wide financial statements and the fund financial statements provide different pictures of the District. The government-wide financial statements provide an overall picture of the District's financial standing, split between Governmental Activities and Business-type Activities. These statements are comparable to private-sector companies and give a good understanding of the District's overall financial health and how the District paid for the various activities, or functions, provided by the District. All assets of the District, including capital assets are reported in the **statement of net position**. All liabilities, including principal outstanding on bonds are included. The statement of activities includes depreciation on all long lived assets of the District, but transactions between the different functions of the District have been eliminated in order to avoid "doubling up" the revenues and expenses. The fund financial statements provide a picture of the major funds of the District. In the case of governmental activities, outlays for long lived assets are reported as expenditures and long-term liabilities, such as general obligation bonds, are not included in the fund financial statements. To provide a link from the fund financial statements to the government-wide financial statements, a reconciliation is provided from the fund financial statements to the government-wide financial statements.

Notes to financial statements provide additional detail concerning the financial activities and financial balances of the District. Additional information about the accounting practices of the District, investments of the District, capital assets and long-term debt are some of the items included in the *notes to financial statements*.

Financial Highlights

The following are the highlights of financial activity for the year ended September 30, 2021:

♦ The District's total liabilities exceeded total assets and deferred outflows of resources by \$(4,069,704) (net position). Net investment in capital assets for Governmental Activities was \$(7,511,585). Net investment in capital assets for Business-type Activities was \$2,419,940. Unrestricted net position for Governmental Activities was \$(286,768) and for Business-type Activities was \$180,125. Restricted net position for Governmental Activities was \$1,128,584.

South Village Community Development District MANAGEMENT'S DISCUSSION AND ANALYSIS For the Year Ended September 30, 2021

OVERVIEW OF THE FINANCIAL STATEMENTS (CONTINUED)

Financial Highlights (Continued)

♦ Governmental activities revenues totaled \$5,917,262, while governmental activities expenses totaled \$3,676,395. Business-type Activities revenues totaled \$4,194,498 while Business-type Activities expenses totaled \$4,173,643.

Financial Analysis of the District

The following schedule provides a summary of the assets, liabilities and net position of the District and is presented by category for comparison purposes.

Net Position

	Government	tal A	ctivities	Business-type Activities			Total			
	 2021		2020	2021		2020	2021			2020
Current assets Restricted assets Capital assets, net	\$ 918,072 2,470,680 15,657,727	\$	1,189,130 2,490,872 15,465,041	\$ 351,370 - 2,419,940	\$	245,479 - 2,480,057	\$	1,269,442 2,470,680 18,077,667	\$	1,434,609 2,490,872 17,945,098
Total Assets	 19,046,479		19,145,043	 2,771,310		2,725,536		21,817,789		21,870,579
Deferred outflows	 187,125		200,901	 <u>-</u>				187,125		200,901
Current liabilities	1,471,777		1,566,890	171,245		146,326		1,643,022		1,713,216
Non-current liabilities	24,431,596		26,689,690	-		-		24,431,596		26,689,690
Total Liabilities	25,903,373		28,256,580	171,245		146,326		26,074,618		28,402,906
Net Position Net investment in capital assets Restricted	(7,511,585) 1,128,584		(6,801,069) 484,112	2,419,940		2,480,057		(5,091,645) 1,128,584		(4,321,012) 484,112
			•	400 405		- 00 452		, ,		,
Unrestricted Total Net Position	\$ (286,768) (6,669,769)	\$	(2,593,679) (8,910,636)	\$ 180,125 2,600,065	\$	99,153 2,579,210	\$	(106,643) (4,069,704)	\$	(2,494,526) (6,331,426)

The decrease in current assets for governmental activities is related to the decrease in investments in the current year.

The decrease in current liabilities for governmental activities is related to the timing of payment to vendors.

The decrease in non-current liabilities for governmental activities is primarily related to principal payments made on the bonds in the current year.

South Village Community Development District MANAGEMENT'S DISCUSSION AND ANALYSIS For the Year Ended September 30, 2021

OVERVIEW OF THE FINANCIAL STATEMENTS (CONTINUED)

<u>Financial Analysis of the District</u> (Continued)

The following schedule provides a summary of the changes in net position of the District and is presented by category for comparison purposes.

Change in Net Position

	Governme	ntal Activities	Business-ty	pe Activities	Total			
	2021	2020	2021	2020	2021	2020		
Program Revenues								
Charges for services	\$ 5,711,477	\$ 5,022,641	\$ 3,954,498	\$ 3,250,885	\$ 9,665,975	\$ 8,273,526		
Capital contributions	204,824	-	-	-	204,824	-		
General Revenues								
Investment earnings	961	43,993	-	-	961	43,993		
Miscellaneous		10,545	240,000	198,682	240,000	209,227		
Total Revenues	5,917,262	5,077,179	4,194,498	3,449,567	10,111,760	8,526,746		
<u>Expenses</u>								
General government	177,792	173,436	-	-	177,792	173,436		
Physical environment	687,385	627,955	-	-	687,385	627,955		
Culture/recreation	1,634,567	1,578,689	-	-	1,634,567	1,578,689		
Interest and other charges	1,176,651	1,266,061	-	-	1,176,651	1,266,061		
Golf course and restaurant		<u> </u>	4,173,643	3,396,306	4,173,643	3,396,306		
Total Expenses	3,676,395	3,646,141	4,173,643	3,396,306	7,850,038	7,042,447		
Transfers		74,413		(74,413)				
Change in Net Position	2,240,867	1,505,451	20,855	(21,152)	2,261,722	1,484,299		
Net Position - Beginning of Year			2,579,210	2,600,362	(6,331,426)	(7,815,725)		
Net Position - End of Year	\$ (6,669,769) \$ (8,910,636)	\$ 2,600,065	\$ 2,579,210	\$ (4,069,704)	\$ (6,331,426)		

The increase in governmental activities charges for services is primarily the result of the increase in special assessments and swim and tennis revenues in the current year.

The increase in miscellaneous revenues in business-type activities relates to annex fees collected in the current year.

The increase in physical environment is related to the increase in security and Phase 5 and 6 maintenance in the current year.

The decrease in interest and other charges in governmental activities is related to the interest and other charges associated with the issuance of new debt in the prior year.

The increase in business-type activities charges for services and expenses is related to the increase activity at the golf course in the current year.

South Village Community Development District MANAGEMENT'S DISCUSSION AND ANALYSIS For the Year Ended September 30, 2021

OVERVIEW OF THE FINANCIAL STATEMENTS (CONTINUED)

Capital Assets Activity

The following schedule provides a summary of the District's capital assets as of September 30, 2021.

Description	Governmental Activities		siness-Type Activities	 Total
Land	\$	649,569	\$ 1,359,781	\$ 2,009,350
Construction in progress		5,430,892	2,040	5,432,932
Infrastructure		5,283,667	405,000	5,688,667
Recreation facilities		11,607,239	738,577	12,345,816
Equipment		197,945	219,973	417,918
Accumulated depreciation		(7,511,585)	(305,431)	 (7,817,016)
Total Capital Assets (Net)	\$	15,657,727	\$ 2,419,940	\$ 18,077,667

The governmental activities activity in the current year include depreciation of \$710,516, and capital asset additions in land, \$649,569, and construction in progress, \$253,633.

Business-type activities changes in the current year include depreciation of \$60,117.

General Fund Budgetary Highlights

Actual expenditures exceeded budgeted expenditures for the year mostly because there were more capital outlay expenditures than were anticipated.

The budget was amended during the year to increase capital outlay and special assessments.

South Village Community Development District MANAGEMENT'S DISCUSSION AND ANALYSIS For the Year Ended September 30, 2021

OVERVIEW OF THE FINANCIAL STATEMENTS (CONTINUED)

Debt Management

Governmental Activities debt includes the following:

- ♦ In June 2016, the District issued \$17,075,000 Capital Improvement Revenue and Refunding Bonds, Series 2016A-1, \$5,480,000 Capital Improvement Revenue and Refunding Bonds, Series 2016A-2, and \$5,530,000 Capital Improvement Revenue and Refunding Bonds, Series 2016A-3. These bonds were issued to finance the acquisition and construction of certain improvements for the benefit of the District and to refund the Series 2005A Bonds. The balance outstanding at September 30, 2021 was \$13,640,000 for the A-1 bond, \$4,440,000 for the A-2 bond and \$3,895,000 for the A-3 bond.
- ♦ In January 2019, the District issued \$3,255,000 Capital Improvement Revenue Bonds, Series 2019A and \$1,700,000 Capital Improvement Revenue Bonds, Series 2019B. The bonds were issued to finance the acquisition and construction of the Series 2019 Project. The balance outstanding at September 30, 2021 was \$3,160,000 for the Series 2019A Bonds and \$670,000 for the Series 2019B Bonds.

Economic Factors and Next Year's Budget

South Village Community Development District does not expect any economic factors to have any significant effect on the financial position or results of operations of the District in fiscal year 2022.

Request for Information

The financial report is designed to provide a general overview of South Village Community Development District's finances for all those with an interest. Questions concerning any of the information provided in this report or requests for additional information should be addressed to the South Village Community Development District, GMS-NF, LLC, 475 West Town Place, Suite 114, St. Augustine, Florida 32092.

South Village Community Development District STATEMENT OF NET POSITION September 30, 2021

	Governmental Activities	Business-type Activities	Total
ASSETS			
Current Assets:			
Cash and equivalents	\$ 33,111	\$ 697,861	\$ 730,972
Investments	359,761	-	359,761
Accounts receivable, net	-	34,730	34,730
Inventory	16,540	97,694	114,234
Prepaid expenses	15,053	8,289	23,342
Deposits	-	6,403	6,403
Internal balances	493,607	(493,607)	-
Total Current Assets	918,072	351,370	1,269,442
Non-Current Assets:			
Restricted assets:			
Investments - debt service	1,863,612	_	1,863,612
Investments - capital projects	607,068	_	607,068
Capital assets not being depreciated:	,		
Land	649,569	1,359,781	2,009,350
Construction in progress	5,430,892	2,040	5,432,932
Capital assets being depreciated:	-,,	,	-, - ,
Infrastructure	5,283,667	405,000	5,688,667
Recreation facilites	11,607,239	738,577	12,345,816
Equipment	197,945	219,973	417,918
Less: Accumulated depreciation	(7,511,585)	(305,431)	(7,817,016)
Total Non-Current Assets	18,128,407	2,419,940	20,548,347
Total Assets	19,046,479	2,771,310	21,817,789
DEFERRED OUTFLOWS OF RESOURCES			
Deferred amount on refunding, net	187,125	<u> </u>	187,125
LIABILITIES			
Current Liabilities:			
Accounts payable and accrued expenses	60,207	87,612	147,819
Contracts/retainage payable	18,900	· -	18,900
Unearned revenues	-	58,096	58,096
Accrued compensated absences	-	25,537	25,537
Accrued interest	452,670	-	452,670
Bonds payable	940,000	-	940,000
Total Current Liabilities	1,471,777	171,245	1,643,022
Non-Current Liabilities:			
Bonds payable, net	24,431,596	-	24,431,596
Total Liabilities	25,903,373	171,245	26,074,618
NET POSITION			
Net investment in capital assets	(7,511,585)	2,419,940	(5,091,645)
Restricted for debt service	540,416	_,+10,0+0	540,416
Restricted for capital projects	588,168	-	588,168
Unrestricted Unrestricted		100 105	
Total Net Position	(286,768)	180,125	(106,643)
TOTAL INCL FOSITION	\$ (6,669,769)	\$ 2,600,065	\$ (4,069,704)

South Village Community Development District STATEMENT OF ACTIVITIES For the Year Ended September 30, 2021

			Program	n Revenu	es			Revenue and Net Position		
Functions/Programs	Expenses		harges for Services	-	ital Grants ontributions		rernmental ctivities	Business-type Activities		Total
Governmental Activities	Ехрепосо		<u>OCT VICES</u>	una o	ontributions -					
General government	\$ (177,792)	\$	216,183	\$	_	\$	38,391	\$ -	\$	38,391
Physical environment	(687,385)	Ψ	767,330	Ψ	_	Ψ	79,945	Ψ _	Ψ	79,945
Culture/recreation	(1,634,567)		1,258,258		204,824		(171,485)	_		(171,485)
Interest and other charges	(1,176,651)		3,469,706		201,021		2,293,055	_		2,293,055
Total Governmental Activities	(3,676,395)		5,711,477		204,824		2,239,906			2,239,906
-	(0,010,000)									
Business-type activities										
Golf course and restaurant	(4,173,643)		3,954,498		-		-	(219,145)		(219,145)
			, ,				_			, ,
Total Primary Government	\$ (7,850,038)	\$	9,665,975	\$	204,824		2,239,906	(219,145)		2,020,761
·										
	General revenues:									
	Investment earnin	qs					961	-		961
	Miscellaneous rev	•					-	240,000		240,000
	Total General R	evenu	es				961	240,000		240,961
										· ·
	Change in Ne	t Posi	tion				2,240,867	20,855		2,261,722
	Net Position - Octob	er 1, 2	020				(8,910,636)	2,579,210		(6,331,426)
	Net Position - Septe	mber 3	30, 2021			\$	(6,669,769)	\$ 2,600,065	\$	(4,069,704)

South Village Community Development District BALANCE SHEET – GOVERNMENTAL FUNDS September 30, 2021

ASSETS	General	Special Revenue - Recreation	2016A-1/A-2 Debt Service	2016A-3 Debt Service	2019 Debt Service	2016A-1/A2 Capital Projects	2016A-3 Capital Projects	2019 Capital Projects	Total Governmental Funds
Cash	\$ 18,066	\$ 15,045	\$ -	\$ -	\$ -	\$ -	\$ -	\$ -	\$ 33,111
Investments	349,560	10,201	-	-	-	-	-	-	359,761
Due from other funds	43,957	453,415	-	-	-	-	-	-	497,372
Inventory	-	16,540	-	-	-	-	-	-	16,540
Prepaid expenses	5,300	9,753	-	-	-	-	_	-	15,053
Restricted assets:									
Investments, at fair value	-	-	1,169,602	337,406	356,604	9,835	570,376	26,857	2,470,680
Total Assets	\$ 416,883	\$ 504,954	\$1,169,602	\$337,406	\$ 356,604	\$ 9,835	\$ 570,376	\$ 26,857	\$ 3,392,517
LIABILITIES AND FUND BALANCES									
LIABILITIES									
Accounts payable and accrued expenses Contracts/retainage payable	\$ 43,507	\$ 16,700	\$ -	\$ -	\$ -	\$ -	\$ -	\$ - 18,900	\$ 60,207 18,900
Due to other funds	3,765	-		-	-	-	-	10,900	3,765
Total Liabilities	47,272	16,700						18,900	82,872
FUND BALANCES	F 200	26.202							24 502
Nonspendable-prepaids/deposits/inventory Restricted for debt service	5,300	26,293	1,169,602	337,406	356,604	-	-	-	31,593 1,863,612
Restricted for capital projects	-	-	1,109,002	337,400	330,004	9,835	570.376	7,957	588.168
Committed recreation	-	461,961	-	_	-	-	-	- ,,,,,,	461,961
Unassigned	364,311	-	-	-	-	-	-	-	364,311
Total Fund Balances	369,611	488,254	1,169,602	337,406	356,604	9,835	570,376	7,957	3,309,645
Total Liabilities and Fund Balances	\$ 416,883	\$ 504,954	\$1,169,602	\$337,406	\$ 356,604	\$ 9,835	\$ 570,376	\$ 26,857	\$ 3,392,517

South Village Community Development District RECONCILIATION OF TOTAL GOVERNMENTAL FUND BALANCES TO NET POSITION OF GOVERNMENTAL ACTIVITIES September 30, 2021

Total Governmental Fund Balances	\$ 3,309,645
Amounts reported for governmental activities in the Statement of Net Position are different because:	
Capital assets, not being depreciated, land, \$649,569, and construction in progress, \$5,430,892, used in governmental activities are not current financial resources and, therefore, are not reported at the fund level.	6,080,461
Capital assets being depreciated, infrastructure, \$5,283,667, recreation facilities, \$11,607,239, and equipment, \$197,945, net of accumulated depreciation, \$(7,511,585), used in governmental activities are not current financial resources and, therefore, are not reported at the fund level.	9,577,266
Long-term liabilities, including bonds payable, \$(25,805,000), net of bond discounts, net, \$433,404, are not due and payable in the current period and therefore, are not reported at the fund level.	(25,371,596)
Deferred outflows of resources are not current financial resources and therefore, are not reported at the fund level.	187,125
Accrued interest expense for long-term debt is not a current financial use and; therefore, is not reported at the fund level.	(452,670)
Net Position of Governmental Activities	\$ (6,669,769)

South Village Community Development District STATEMENT OF REVENUES, EXPENDITURES AND CHANGES IN FUND BALANCES – GOVERNMENTAL FUNDS

For the Year Ended September 30, 2021

	General	Special Revenue - Recreation	2016A-1/A-2 Debt Service	2016A-3 Debt Service	2019 Debt Service	2016A-1/A2 Capital Projects	2016A-3 Capital Projects	2019 Capital Projects	Total Governmental Funds
Revenues: Special assessments	\$ 713,513	\$ 948,424	\$ 1,829,463	\$ 681,899	\$ 958,344	\$ -	\$ 270,000	\$ -	\$ 5,401,643
Swim and tennis revenues	-	309,834	-	-	-	· -	-	· -	309,834
Developer contributions	-	-	-	-	-	-	-	4,824	4,824
Contributions from others	200,000 781	-	-	- 27	20	-	30	-	200,000 961
Investment earnings Total Revenues	914,294	1,258,258	96 1,829,559	681,926	958,364	1	270,030	4,830	5,917,262
Total Nevenues	314,234	1,230,230	1,023,333	001,320	330,304	<u> </u>	270,030		3,317,202
Expenditures: Current									
General government	177,792	-	-	-	-	-	-	-	177,792
Physical environment	409,012	-	-	-	-	-	-	-	409,012
Culture/recreation		1,202,424	=	-	-	=	=		1,202,424
Capital outlay	649,569	-	-	-	-	-	-	253,633	903,202
Debt service									
Principal	-	-	1,150,000	515,000	640,000	-	-	-	2,305,000
Interest			700,744	235,094	241,152	<u> </u>			1,176,990
Total Expenditures	1,236,373	1,202,424	1,850,744	750,094	881,152			253,633	6,174,420
Net Change in Fund Balances	(322,079)	55,834	(21,185)	(68,168)	77,212	1	270,030	(248,803)	(257,158)
Fund Balances - October 1, 2020	691,690	432,420	1,190,787	405,574	279,392	9,834	300,346	256,760	3,566,803
Fund Balances - September 30, 2021	\$ 369,611	\$ 488,254	\$ 1,169,602	\$ 337,406	\$ 356,604	\$ 9,835	\$ 570,376	\$ 7,957	\$ 3,309,645

South Village Community Development District RECONCILIATION OF THE STATEMENT OF REVENUES, EXPENDITURES AND CHANGES IN FUND BALANCES OF GOVERNMENTAL FUNDS TO THE STATEMENT OF ACTIVITIES

For the Year Ended September 30, 2021

Net Change in Fund Balances - Total Governmental Funds	\$ (257,158)
Amounts reported for governmental activities in the Statement of Activities are different because:	
Governmental funds report capital outlays as expenditures. However, in the Statement of Activities, the cost of those assets is allocated over their estimated useful lives as depreciation. This is the amount capital outlay, \$903,202,	
exceeded depreciation, \$(710,516), in the current period.	192,686
Principal payments are reported as expenditures in the governmental funds, but are reported as reductions of liabilities in the Statement of Net Position.	2,305,000
Deferred outflows of resources for refunding debt is recognized as a component of interest on long-term debt in the Statement of Activities, but not in the governmental funds. This is the amount of interest in the current year.	(13,776)
Amortization of bond discount reported in the Statement of Activities does not require the use of current financial resources and therefore, is not reported as an expenditure in governmental funds.	(31,906)
In the Statement of Activities, interest is accrued on outstanding bonds; whereas in governmental funds, interest expenditures are reported when due. This is the change in accrued interest during the current period.	46,021
Change in Net Position of Governmental Activities	\$ 2,240,867

South Village Community Development District STATEMENT OF REVENUES, EXPENDITURES AND CHANGES IN FUND BALANCES – BUDGET AND ACTUAL – GENERAL FUND

For the Year Ended September 30, 2021

	Original Budget	Final Budget	Actual	Variance with Final Budget Positive (Negative)
Revenues				
Special assessments	\$ 700,646	\$ 713,513	\$ 713,513	\$ -
Contributions from others	-	-	200,000	200,000
Investment earnings	5,000	779	781	2
Total Revenues	705,646	714,292	914,294	200,002
Expenditures Current				
General government	182,146	186,313	177,792	8,521
Physical environment	523,500	439,287	409,012	30,275
Capital outlay	-	424,569	649,569	(225,000)
Total Expenditures	705,646	1,050,169	1,236,373	(186,204)
Net Change in Fund Balances	-	(335,877)	(322,079)	13,798
Fund Balances - October 1, 2020		345,000	691,690	346,690
Fund Balances - September 30, 2021	\$ -	\$ 9,123	\$ 369,611	\$ 360,488

South Village Community Development District STATEMENT OF REVENUES, EXPENDITURES AND CHANGES IN FUND BALANCES – BUDGET AND ACTUAL – SPECIAL REVENUE – RECREATION FUND For the Year Ended September 30, 2021

	Original	Final		Variance with Final Budget Positive
	Budget	Budget	<u>Actual</u>	(Negative)
Revenues				
Special assessments	\$ 952,000	\$ 952,000	\$ 948,424	\$ (3,576)
Swim and tennis revenues	120,365	120,365	309,834	189,469
Total Revenues	1,072,365	1,072,365	1,258,258	185,893
Expenditures Current				
Culture/recreation	998,028	998,028	1,202,424	(204,396)
Net Change in Fund Balances	74,337	74,337	55,834	(18,503)
Fund Balances - October 1, 2020			432,420	432,420
Fund Balances - September 30, 2021	\$ 74,337	\$ 74,337	\$ 488,254	\$ 413,917

South Village Community Development District STATEMENT OF FUND NET POSITION – ENTERPRISE FUND September 30, 2021

ASSETS	
Current Assets	
Cash and equivalents	\$ 697,861
Accounts receivable	34,730
Prepaid expenses	8,289
Inventories	97,694
Deposits	 6,403
Total Current Assets	844,977
Non-Current Assets	 _
Construction in progress	2,040
Land	1,359,781
Infrastructure	405,000
Recreation facilities	738,577
Equipment	219,973
Less: Accumulated depreciation	 (305,431)
Total Non-Current Assets	 2,419,940
Total Assets	 3,264,917
LIABILITIES	
Current Liabilities	
Accounts payable and accrued expenses	87,612
Due to other funds	493,607
Accrued compensated absences	25,537
Unearned revenues	58,096
Total Current Liabilities	 664,852
	 ,
NET POSITION	
Net investment in capital assets	2,419,940
Unrestricted	180,125
Total Net Position	\$ 2,600,065

South Village Community Development District STATEMENT OF REVENUES, EXPENSES AND CHANGES IN FUND NET POSITION – ENTERPRISE FUND For the Year Ended September 30, 2021

Operating Revenues:	
Charges for services	\$ 3,312,504
Miscellaneous revenues	240,000
Special assessments	641,994_
Total Operating Revenues	4,194,498
Operating Expenses:	
Personal services	1,762,813
Contractual and professional services	206,744
Supplies and expenses	986,054
Repairs and maintenance	841,495
Utilities	121,365
Rent and lease expense	195,055
Depreciation	60,117_
Total Operating Expenses	4,173,643
Operating Income (Loss)	20,855
Net Position - October 1, 2020	2,579,210
Net Position - September 30, 2021	\$ 2,600,065

South Village Community Development District STATEMENT OF CASH FLOWS – ENTERPRISE FUND For the Year Ended September 30, 2021

CASH FLOWS FROM OPERATING ACTIVITIES	
Receipts from customers	\$ 3,388,778
Receipts from other sources	907,864
Payments to suppliers for goods and services	(2,356,157)
Payments to employees for services	 (1,760,658)
Net Cash Provided by Operating Activities	 179,827
Net increase in cash and cash equivalents	179,827
Cash and equivalents - October 1, 2020	 518,034
Cash and equivalents - September 30, 2021	\$ 697,861
RECONCILIATION OF OPERATING INCOME TO NET	
CASH PROVIDED BY OPERATING ACTIVITIES	
Operating income/(loss)	\$ 20,855
Adjustments to reconcile operating income to net cash	
provided by operating activities:	
Depreciation expense	60,117
Decrease in accounts receivable	50,930
Decrease in prepaid expenses	4,709
Increase in inventories	(14,594)
Decrease in due from other funds	25,870
Decrease in accounts payable and accrued expenses	(2,580)
Increase in accrued compensated absences	2,155
Increase in due to other funds	7,021
Increase in unearned revenues	 25,344
Net Cash Provided by Operating Activities	\$ 179,827

NOTE A - SUMMARY OF SIGNIFICANT ACCOUNTING POLICIES

The financial statements of the District have been prepared in conformity with generally accepted accounting principles (GAAP) as applied to governmental units. The Governmental Accounting Standards Board (GASB) is the accepted standard-setting body for establishing governmental accounting and financial reporting principles. The District's more significant accounting policies are described below.

1. Reporting Entity

The District was established on April 28, 2003, pursuant the Uniform Community Development District Act of 1980, Chapter 190, Florida Statutes, as amended (the "Act") by Ordinances Number 2003-36 as amended by ordinance number 2004-67 of the Clay County Board of County Commissioners, as a Community Development District. The District was established for the purposes of financing and managing the acquisition, construction, maintenance and operation of the infrastructure necessary for community development within its jurisdiction. The District is authorized to issue bonds for the purpose, among others, of financing, funding, planning, establishing, acquiring, constructing or reconstructing, enlarging or extending, equipping, operating and maintaining water management, bridges or culverts, district roads, landscaping, street lights and other basic infrastructure projects within or without the boundaries of the South Village Community Development District. The District is governed by a five-member Board of Supervisors who are elected by qualified electors of the District for four year terms. The District operates within the criteria established by Chapter 190, Florida Statutes.

As required by GAAP, these financial statements present the South Village Community Development District (the primary government) as a stand-alone government. The reporting entity for the District includes all functions of government in which the District's Board exercises oversight responsibility including, but not limited to, financial interdependency, selection of governing authority, designation of management, significant ability to influence operations and accountability for fiscal matters.

Based upon the application of the above-mentioned criteria as set forth by the Governmental Accounting Standards Board, the District has identified no component units.

2. Measurement Focus and Basis of Accounting

The basic financial statements of the District are composed of the following:

- Government-wide financial statements
- Fund financial statements
- Notes to financial statements

NOTE A – SUMMARY OF SIGNIFICANT ACCOUNTING POLICIES (CONTINUED)

2. Measurement Focus and Basis of Accounting (Continued)

a. Government-wide Financial Statements

The government-wide financial statements are reported using the economic resources measurement focus and the accrual basis of accounting. Government-wide financial statements report all non-fiduciary information about the reporting government as a whole. These statements include separate columns for the governmental and business-type activities of the primary government. For the most part, the effect of interfund activity has been removed from these statements.

Governmental activities, which normally are supported by special assessments and interest, are reported separately from business-type activities. Program revenues include charges for services and grants and contribution. Program revenues are netted with program expenses in the Statement of Activities to present the net cost of each program.

Amounts paid to acquire capital assets are capitalized as assets, rather than reported as an expenditure. Proceeds of long-term debt are recorded as liabilities in the government-wide financial statements, rather than as an other financing source.

Amounts paid to reduce long-term indebtedness of the reporting government are reported as a reduction of the related liability, rather than as an expenditure.

b. Fund Financial Statements

The underlying accounting system of the District is organized and operated on the basis of separate funds, each of which is considered to be a separate accounting entity. The operations of each fund are accounted for with a separate set of self-balancing accounts that comprise its assets, liabilities, fund equity, revenues and expenditures or expenses, as appropriate. Governmental resources are allocated to and accounted for in individual funds based upon the purposes for which they are to be spent and the means by which spending activities are controlled.

Fund financial statements for the primary government's governmental funds are presented after the government-wide financial statements. These statements display information about major funds individually.

Governmental Funds

Governmental fund financial statements are reported using the current financial resources measurement focus and the modified accrual basis of accounting. Revenues are considered to be available when they are collected within the current period or soon thereafter to pay liabilities of the current period. For this purpose, the District considers revenues to be available if they are collected within 60 days of the end of the current fiscal period.

NOTE A - SUMMARY OF SIGNIFICANT ACCOUNTING POLICIES (CONTINUED)

2. Measurement Focus and Basis of Accounting (Continued)

b. Fund Financial Statements (Continued)

Governmental Funds (Continued)

Expenditures generally are recorded when a liability is incurred, as under accrual accounting. Interest associated with the current fiscal period is considered to be an accrual item and so has been recognized as revenue of the current fiscal period.

Under the current financial resources measurement focus, only current assets and current liabilities are generally included on the balance sheet. The reported fund balance is considered to be a measure of "available spendable resources". Governmental fund operating statements present increases (revenues and other financing sources) and decreases (expenditures and other financing uses) in net position. Accordingly, they are said to present a summary of sources and uses of "available spendable resources" during a period.

Because of their spending measurement focus, expenditure recognition for governmental fund types excludes amounts represented by non-current liabilities. Since they do not affect net current assets, such long-term amounts are not recognized as governmental fund type expenditures or fund liabilities.

Amounts expended to acquire capital assets are recorded as expenditures in the year that resources are expended, rather than as fund assets. The proceeds of long-term debt are recorded as other financing source rather than as a fund liability.

Debt service expenditures are recorded only when payment is due.

The District classifies fund balance according to Governmental Accounting Standards Board Statement 54 – Fund Balance Reporting and Governmental Fund Type Definitions. The Statement requires the fund balance for governmental funds to be reported in classifications that comprise a hierarchy based primarily on the extent to which the government is bound to honor constraints on the specific purposes for which amounts in those funds can be spent.

The District has various policies governing the fund balance classifications.

Nonspendable Fund Balance – This classification consists of amounts that cannot be spent because they are either not in spendable form or are legally or contractually required to be maintained intact.

Restricted Fund Balance – This classification includes amounts that can be spent only for specific purposes stipulated by constitution, external resource providers, or through enabling legislation.

Committed Fund Balance – This classification includes amounts for specific purposes adopted by the Board with a resolution or contractual obligations which require a formal approval from the Board and the funding has been set aside for the purpose. This type of fund balance can only be removed by the Board through the same approval process.

NOTE A – SUMMARY OF SIGNIFICANT ACCOUNTING POLICIES (CONTINUED)

2. Measurement Focus and Basis of Accounting (Continued)

b. Fund Financial Statements (Continued)

Governmental Funds (Continued)

Assigned Fund Balance – This classification consists of the Board of Supervisors' intent to be used for specific purposes but are neither restricted nor committed. The assigned fund balances can also be assigned by the District's management company.

Unassigned Fund Balance – This classification is the residual classification for the government's general fund and includes all spendable amounts not contained in the other classifications. Unassigned fund balance is considered to be utilized first when an expenditure is incurred for purposes for which amounts in any of those unrestricted fund balance classifications could be used.

Fund Balance Spending Hierarchy – For all governmental funds except special revenue funds, when restricted, committed, assigned, and unassigned fund balances are combined in a fund, qualified expenditures are paid first from restricted or committed fund balance, as appropriate, then assigned and finally unassigned fund balances.

Enterprise Funds

In the fund financial statements, the enterprise fund is presented using the accrual basis of accounting. Revenues are recognized when they are earned and expenses are recognized when the related goods or services are delivered. In the fund financial statements, enterprise funds are presented using the economic resources measurement focus. This means that all assets and all liabilities (whether current or non-current) associated with their activity are included on their balance sheets. Enterprise fund operating statements present increases (revenues) and decreases (expenses) in total net position. The District applies all GASB pronouncements as well as FASB Statements and Interpretations, APB Opinions and Accounting Research Bulletins, issued on or before November 30, 1989, which do not conflict with, or contradict, GASB pronouncements.

3. Basis of Presentation

a. Governmental Major Funds

<u>General Fund</u> – The General Fund is the District's primary operating fund. It accounts for all financial resources of the general government, except those required to be accounted for in another fund.

<u>Special Revenue – Recreation Fund</u> – The Recreation Fund is a special revenue fund established to account for the financial resources of the District's recreation areas.

NOTE A - SUMMARY OF SIGNIFICANT ACCOUNTING POLICIES (CONTINUED)

3. Basis of Presentation (Continued)

a. Governmental Major Funds (Continued)

<u>2016A-1/A-2 Debt Service Fund</u> – The 2016A-1/A-2 Debt Service Fund accounts for debt service requirements to retire the capital improvement revenue and refunding bonds, Series 2016A-1 and Series 2016A-2.

<u>2016A-3 Debt Service Fund</u> – The 2016A-3 Debt Service Fund accounts for debt service requirements to retire the capital improvement revenue and refunding bonds, Series 2016A-3.

<u>2019 Debt Service Fund</u> – The 2019 Debt Service Fund accounts for debt service requirements to retire the capital improvement revenue, Series 2019A and 2019B.

<u>2016A-1/A-2 Capital Projects Fund</u> – The Capital Projects Fund accounts for the proceeds from Long-Term debt issued in 2016 through Series 2016 A-1 and A-2 Capital Improvement Revenue and Refunding Bonds for the acquisition or construction of major infrastructure within the District.

<u>2016A-3 Capital Projects Fund</u> – The Capital Projects Fund accounts for the proceeds from Long-Term debt issued in 2016 through Series 2016 A-3 Capital Improvement Revenue and Refunding Bonds for the acquisition or construction of major infrastructure within the District.

<u>2019 Capital Projects Fund</u> – The Capital Projects Fund accounts for the proceeds from long-term debt issued in 2019 for the acquisition or construction of major infrastructure within the District.

b. Enterprise Major Fund

<u>Enterprise Fund</u> – The Enterprise Fund accounts for the operations of the Golf Course, Pro Shop, Restaurant, and Capital Reserve, which are funded by proceeds from operations of these facilities, including green fees, cart fees and member dues in the form of annual special assessments. The Capital Reserve portion accounts for the funds set aside to ensure the District has adequate funding for ongoing and future projects.

c. Non-current Governmental Assets/Liabilities

GASB Statement 34 requires that non-current governmental assets, such as land and buildings, and non-current governmental liabilities, such as general obligation bonds, be reported in the governmental activities column in the government-wide Statement of Net Position.

NOTE A – SUMMARY OF SIGNIFICANT ACCOUNTING POLICIES (CONTINUED)

4. Assets, Liabilities, Deferred Outflows of Resources, and Net Position or Equity

a. Cash and Investments

Florida Statutes require state and local governmental units to deposit monies with financial institutions classified as "Qualified Public Depositories," a multiple financial institution pool whereby groups of securities pledged by the various financial institutions provide common collateral from their deposits of public funds. This pool is provided as additional insurance to the federal depository insurance and allows for additional assessments against the member institutions, providing full insurance for public deposits.

The District is authorized to invest in those financial instruments as established by Section 218.415, Florida Statutes. The authorized investments consist of:

- 1. Direct obligations of the United States Treasury;
- 2. The Local Government Surplus Funds Trust or any intergovernmental investment pool authorized pursuant to the Florida Interlocal Cooperative Act of 1969;
- 3. Interest-bearing time deposits or savings accounts in authorized qualified public depositories;
- 4. Securities and Exchange Commission, registered money market funds with the highest credit quality rating from a nationally recognized rating agency.

For purposes of the statement of cash flows, cash equivalents include time deposits, certificates of deposit and all highly liquid debt instruments with original maturities of three months or less and held in a qualified public depository as defined by Chapter 280.02, Florida Statutes.

b. Receivables and Payables

Activity between funds that are representative of lending/borrowing arrangements outstanding at the end of the fiscal year are referred to as "due to/from other funds". Any residual balances outstanding between the governmental activities and business-type activities are reported as "internal balances".

c. Inventories

Inventories are recorded at cost using the first in-first out basis and recognized as expenses as they are consumed.

d. Restricted Assets

Certain assets of the District and a corresponding liability or portion of net position is classified as restricted assets on the statement of net position because their use is limited either by law through constitutional provisions or enabling legislation; or by restrictions imposed externally by creditors. In a fund with both restricted and unrestricted assets, qualified expenses are considered to be paid first from restricted net position and then from unrestricted net position.

NOTE A - SUMMARY OF SIGNIFICANT ACCOUNTING POLICIES (CONTINUED)

4. Assets, Liabilities, Deferred Outflows of Resources, and Net Position or Equity (Continued)

e. Capital Assets

Capital assets, which include land, construction in progress, infrastructure, recreation facilities, and equipment, are reported in governmental activities.

The District defines capital assets as assets with an initial, individual cost of \$5,000 or more and an estimated useful life in excess of two years. The valuation basis for all assets is historical cost.

The costs of normal maintenance and repairs that do not add to the value of the asset or materially extend its useful life are not capitalized. Major outlays for capital assets and improvements are capitalized as projects are constructed.

Depreciation of capital assets is computed and recorded by utilizing the straight-line method. Estimated useful lives of the various classes of depreciable capital assets are as follows:

Infrastructure and recreation facilities 30 years Equipment 10 years

f. Budgets

Budgets are prepared and adopted after public hearings for the governmental funds, pursuant to Chapter 190, Florida Statutes. The District utilizes the same basis of accounting for budgets as it does for revenues and expenditures in its various funds. Formal budgets are adopted for the general fund. The legal level of budgetary control is at the fund level. As a result, deficits in the budget columns of the accompanying financial statements may occur. All budgeted appropriations lapse at year end.

q. Deferred Outflows of Resources

Deferred outflows of resources represent a consumption of net position that applies to future periods. The District reported a deferred amount on refunding on the Statement of Net Position. A deferred amount on refunding results from the difference in the carrying value of refunded debt and its reacquisition price. This amount is deferred and amortized over the shorter of the life of the refunded or refunding debt.

h. Unamortized Bond Discount

Bond discounts are presented on the government-wide financial statements. The costs are amortized over the life of the bonds. For financial reporting, the unamortized bond discount is netted against the applicable long-term debt.

NOTE B - RECONCILIATION OF GOVERNMENT-WIDE AND FUND FINANCIAL STATEMENTS

1. Explanation of Differences Between the Governmental Fund Balance Sheet and the Government-wide Statement of Net Position

"Total fund balances" of the District's governmental funds, \$3,309,645, differs from "net position" of governmental activities, \$(6,669,769), reported in the Statement of Net Position. This difference primarily results from the long-term economic focus of the Statement of Net Position versus the current financial resources focus of the Governmental Fund Balance Sheet. The effect of the differences is illustrated as follows:

Capital related items

When capital assets (that are to be used in governmental activities) are purchased or constructed, the cost of those assets is reported as expenditures in governmental funds. However, the Statement of Net Position included those capital assets among the assets of the District as a whole.

Construction in progress	\$ 5,430,892
Land	649,569
Infrastructure	5,283,667
Recreation facilities	11,607,239
Equipment	197,945
Accumulated depreciation	 (7,511,585)
Total	\$ 15.657.727

Long-term debt transactions

Long-term liabilities applicable to the District's governmental activities are not due and payable in the current period and accordingly are not reported as fund liabilities. All liabilities (both current and long-term) are reported in the Statement of Net Position. Balances at September 30, 2021 were:

Bonds payable	\$ (25,805,000)
Bond discount, net	 433,404
Total	\$ (25,371,596)

<u>Deferred outflows of resources</u>

Deferred outflows of resources applicable to the District's governmental activities are not financial resources and therefore, are not reported as fund deferred outflows of resources.

Deferred amount on refunding, net	\$ 187.125

NOTE B - RECONCILIATION OF GOVERNMENT-WIDE AND FUND FINANCIAL STATEMENTS (CONTINUED)

1. Explanation of Differences Between the Governmental Fund Balance Sheet and the Government-wide Statement of Net Position (Continued)

Accrued interest

Accrued liabilities in the Statement of Net Position differ from the amount reported in governmental funds due to the accrued interest on bonds.

Accrued interest \$ (452,670)

2. Explanation of Differences Between the Governmental Fund Operating Statements and the Statement of Activities

The "net change in fund balances" for government funds, \$(257,158), differs from the "change in net position" for governmental activities, \$2,240,867, reported in the Statement of Activities. The differences arise primarily from the long-term economic focus of the Statement of Activities versus the current financial resources focus of the governmental funds. The effect of the differences is illustrated below.

Capital related items

When capital assets that are to be used in governmental activities are purchased or constructed, the resources expended for those assets are reported as expenditures in governmental funds. However, in the Statement of Activities, the costs of those assets is allocated over their estimated useful lives and reported as depreciation. As a result, fund balances decrease by the amount of financial resources expended, whereas net position decrease by the amount of depreciation charged for the year.

Capital outlay	\$ 903,202
Depreciation	 (710,516)
Net Change	\$ 192,686

Long-term debt transactions

Repayments of bond principal are reported as an expenditure in the governmental funds and, thus, have the effect of reducing fund balance because current financial resources have been used.

Bond principal payments	\$ 2,305,000
Amortization of bond discount	 (31,906)
Total	\$ 2.273.094

NOTE B - RECONCILIATION OF GOVERNMENT-WIDE AND FUND FINANCIAL STATEMENTS (CONTINUED)

2. Explanation of Differences Between the Governmental Fund Operating Statements and the Statement of Activities (Continued)

Long-term debt transactions (Continued)

Some expenses reported in the Statement of Activities do not require the use of current financial resources, therefore, are not reported as expenditures in governmental funds.

Net change in accrued interest payable Decrease in deferred amount on refunding	Ψ	46,021 (13,776)
Total	\$	32,245

NOTE C - CASH AND INVESTMENTS

All deposits are held in qualified public depositories and are included on the accompanying balance sheet as cash and investments.

Custodial Credit Risk – Deposits

Custodial credit risk is the risk that in the event of a bank failure, the District's deposits may not be returned to it. The District does not have a formal deposit policy for custodial credit risk, however, they follow the provisions of Chapter 280, Florida Statutes regarding deposits and investments. As of September 30, 2021, the District's bank balance was \$798,376 and the carrying value was \$730,972. Exposure to custodial credit risk was as follows. The District maintains all deposits in a qualified public depository in accordance with the provisions of Chapter 280, Florida Statutes, which means that all deposits are fully insured by Federal Depositors Insurance or collateralized under Chapter 280, Florida Statutes.

As of September 30, 2021, the District had the following investments and maturities:

Investment	Maturities	Fair Value
First American Government		
Obligation Fund	14 days *	\$ 2,470,680
Florida PRIME	49 days *	359,761
Total		\$ 2,830,441

^{*} Weighted Average Maturity

NOTE C - CASH AND INVESTMENTS (CONTINUED)

The District categorizes its fair value measurements within the fair value hierarchy recently established by generally accepted accounting principles. The fair value is the price that would be received to sell an asset, or paid to transfer a liability, in an orderly transaction between market participants at the measurement date. The hierarchy is based on the valuation inputs used to measure the fair value of the asset. The District uses a market approach in measuring fair value that uses prices and other relevant information generated by market transactions involving identical or similar assets, liabilities, or groups of assets and liabilities.

Assets or liabilities are classified into one of three levels. Level 1 is the most reliable and is based on quoted price for identical assets, or liabilities, in an active market. Level 2 uses significant other observable inputs when obtaining quoted prices for identical or similar assets, or liabilities, in markets that are not active. Level 3 is the least reliable and uses significant unobservable inputs that uses the best information available under the circumstances, which includes the District's own data in measuring unobservable inputs.

Based on the criteria in the preceding paragraph, the investment in First American Government Obligation Fund is a Level 1 asset.

<u>Investments</u>

The District's investment policy allows management to invest funds in investments permitted under Section 218.415, Florida Statutes. The investment in Florida PRIME is measured at amortized cost. Florida PRIME has established policies and guidelines regarding participant transactions and the authority to limit or restrict withdrawals or impose a penalty for an early withdrawal. As of September 30, 2021, there were no redemption fees, maximum transaction amounts, or any other requirements that would limit daily access to 100 percent of the account value.

Interest Rate Risk

The District does not have a formal investment policy that limits investment maturities as a means of managing its exposure to fair value losses arising from increasing interest rates.

Credit Risk

The District's investments are limited by state statutory requirements and bond compliance. The District has no investment policy that would further limit its investment choices. As of September 30, 2021, the District's investments in the First American Government Obligation Fund Class Y and Florida PRIME were rated AAAm by Standard & Poor's.

NOTE C - CASH AND INVESTMENTS (CONTINUED)

Concentration of Credit Risk

The District places no limit on the amount it may invest in any one issuer. The investment in First American Government Obligation Funds represents 87% of the District's total investments and investment in Florida PRIME represents 13% of the District's total investments.

The types of deposits and investments and their level of risk exposure as of September 30, 2021 were typical of these items during the fiscal year then ended. The District considers any decline in fair value to be temporary.

NOTE D - CAPITAL ASSETS

Capital Asset activity for the year ended September 30, 2021 was as follows:

	Balance			Balance
	10/1/2020	Additions	Deletions	9/30/2021
Governmental Activities:				
Capital assets, not being depreciated				
Land	\$ -	\$ 649,569	\$ -	\$ 649,569
Construction in progress	5,177,259	253,633		5,430,892
Total Capital Assets, Not Depreciated	5,177,259	903,202		6,080,461
Capital assets, being depreciated:				
Infrastructure	5,283,667	-	-	5,283,667
Recreation facilities	11,607,239	-	-	11,607,239
Equipment	197,945	-	-	197,945
Total Capital Assets, Being Depreciated	17,088,851			17,088,851
Less accumulated depreciation for:				
Infrastructure	(1,859,999)	(243,719)	-	(2,103,718)
Recreation facilities	(4,788,225)	(432,143)	-	(5,220,368)
Equipment	(152,845)	(34,654)	-	(187,499)
Total Accumulated Depreciation	(6,801,069)	(710,516)		(7,511,585)
Total Capital Assets Depreciated, Net	10,287,782	(710,516)		9,577,266
Governmental Activities Capital Assets, Net	\$ 15,465,041	\$ 192,686	\$ -	\$ 15,657,727

The infrastructure intended to serve the District has been estimated at a total cost of approximately \$49 million. The infrastructure includes roadways, stormwater management system, water and sewer facilities, recreational facilities, and other related infrastructure. A portion of the project costs were financed with the proceeds from the Series 2005A Bonds while the remainder will be funded by additional bonds and the Developer. In a prior fiscal year, certain improvements were conveyed to other entities for ownership and maintenance responsibilities.

Depreciation was charged to physical environment, \$278,373, and culture/recreation, \$432,143.

NOTE D - CAPITAL ASSETS (CONTINUED)

The following is a summary of changes in the Business-type Activities capital assets for the year ended September 30, 2021.

•	Balance 10/1/2020			Balance 9/30/2021
Capital assets, not being depreciated:	10/1/2020	7 taditiono	Bolotiono	0/00/2021
Land	\$ 1,359,781	\$ -	\$ -	\$ 1,359,781
	2,040	Ψ -	Ψ -	2,040
Construction in progress				
Total Capital Assets, Not Depreciated	1,361,821			1,361,821
Capital assets, being depreciated:				
Infrastructure	405,000	-	-	405,000
Recreation facilities	738,577	-	-	738,577
Equipment	219,973	-	-	219,973
Total Capital Assets, Being Depreciated	1,363,550			1,363,550
Less accumulated depreciation for:				
Infrastructure	(57,375)	(13,500)	-	(70,875)
Recreation facilities	(100,341)	(24,619)	-	(124,960)
Equipment	(87,598)	(21,998)	-	(109,596)
Total accumulated depreciation	(245,314)	(60,117)		(305,431)
Total capital assets depreciated, net	1,118,236	(60,117)	_	1,058,119
Business-Type Activities Capital Assets	\$ 2,480,057	\$ (60,117)	\$ -	\$ 2,419,940

Depreciation was charged to the golf course and restaurant, \$60,117.

NOTE E - INTERFUND ACTIVITY

Interfund balances at September 30, 2021, consisted of the following:

	Payable Fund				
		Governmental Business-type		iness-type	
	Α	ctivities		Activities	
Receivable Fund G		General Fund		erprise Fund	Total
Governmental Activities:	_				
General Fund	\$	-	\$	43,957	\$ 43,957
Special Revenue - Recreation Fund		3,765		449,650	453,415
Total	\$	3,765	\$	493,607	\$ 497,372

Interfund balances are due to receipts and disbursements collected and paid by one fund on behalf of another fund and were not repaid as of year-end.

NOTE F – LONG-TERM DEBT

The following is a summary of debt activity for the District for the year ended September 30, 2021.

	October 1,			September 30,
	2020	Additions	Deletions	2021
Capital Improvement Revenue and Refunding Bonds				
Series 2016A-1 Capital Improvement Revenue	\$ 14,520,000	\$ -	\$ 880,000	\$ 13,640,000
and Refunding Bonds Series 2016A-2	4,710,000	-	270,000	4,440,000
Capital Improvement Revenue and Refunding Bonds				
Series 2016A-3	4,410,000	-	515,000	3,895,000
Capital Improvement Revenue				
Bonds Series 2019A	3,210,000	-	50,000	3,160,000
Capital Improvement Revenue				
Bonds Series 2019B	1,260,000		590,000	670,000
Bonds Payable	\$ 28,110,000	\$ -	\$ 2,305,000	\$ 25,805,000

NOTE F - LONG-TERM DEBT (CONTINUED)

Long-term debt is comprised of the following:

Capital Improvement Revenue Bonds

\$17,075,000 Series 2016A-1 Capital Improvement Revenue and Refunding Bonds due in annual principal installments beginning May 2017. Interest at various rates between 2.00% and 3.75% is due May and November beginning November 2017. Current portion is \$620,000.	\$ 13,640,000
\$5,480,000 Series 2016A-2 Capital Improvement Revenue and Refunding Bonds due in annual principal installments beginning May 2017. Interest at various rates between 4.35% and 5.00% is due May and November beginning November 2017. Current portion is \$185,000.	4,440,000
\$5,530,000 Series 2016A-3 Capital Improvement Revenue and Refunding Bonds due in annual principal installments beginning May 2017. Interest at various rates between 5.50% and 6.00% is due May and November beginning November 2017. Current portion is \$85,000.	3,895,000
\$3,255,000 Series 2019A Capital Improvement Revenue Bonds due in annual principal installments beginning May 2020. Interest at various rates between 4.75% and 5.60% is due May and November beginning May 2019. Current portion is \$50,000.	3,160,000
\$1,700,000 Series 2019B Capital Improvement Revenue Bonds due in one balloon principal payment in May 2028. Interest at a fixed rate of 5.60% is due May and November beginning May 2019.	 670,000
Bonds payable Bonds discount, net Bonds Payable, net	\$ 25,805,000 (433,404) 25,371,596

NOTE F - LONG-TERM DEBT (CONTINUED)

The annual requirements to amortize the principal and interest of bonded debt outstanding as of September 30, 2021 are as follows:

Year Ending September 30,		Principal		Interest	_	Total
2022	\$	940,000		\$ 1,086,407		\$ 2,026,407
2023		970,000		1,058,135		2,028,135
2024		1,000,000		1,027,282		2,027,282
2025		1,035,000		994,553		2,029,553
2026		1,075,000		958,838		2,033,838
2027-2031		6,740,000		4,014,698		10,754,698
2032-2036		7,380,000		2,556,633		9,936,633
2037-2041		4,125,000		1,080,039		5,205,039
2042-2046		1,930,000		485,480		2,415,480
2047-2049		610,000		69,720		679,720
			_		•	
Totals	\$	25,805,000	_	\$ 13,331,785	_	\$ 39,136,785

Summary of Significant Bonds Resolution Terms and Covenants

<u>Depository Funds</u> – The bond resolution establishes certain funds and determines the order in which revenues are to be deposited into these funds. A description of the significant funds, including their purposes, is as follows:

1. Reserve Fund – The Series 2016A-1 and 2016A-2 Capital Improvement Revenue and Refunding Bonds Reserve Accounts are funded from the proceeds of the Bonds in an amount equal to fifty percent of the Maximum Annual Debt Service Requirement for the respective bond. The Series 2016A-3 Capital Improvement Revenue and Refunding Bonds is funded from the proceeds of the Bonds in an amount equal to thirty-five percent of the Maximum Annual Debt Service Requirement for the Series 2016A-3 Bonds. The Series 2019A Capital Improvement Revenue Bonds is funded from the proceeds of the Bonds in an amount equal to twenty-five percent of the Maximum Annual Debt Service Requirement for the Series 2019A Bonds. Monies held in the reserve accounts will be used only for the purposes established in the Trust Indenture.

	Reserve Balance	-	Reserve quirement
Series 2016A-1 Capital Improvement Revenue and Refunding Bond	\$ 546,160	\$	510,954
Series 2016A-2 Capital Improvement Revenue and Refunding Bond	\$ 203,284	\$	194,092
Series 2016A-3 Capital Improvement Revenue and Refunding Bond	\$ 140,674	\$	109,560
Series 2019A Capital Improvement Revenue and Refunding Bond	\$ 56,610	\$	55,930

NOTE G - OPERATING LEASES

The District leases golf carts and equipment under various operating lease agreements. The lease terms range from 42 to 60 months. During the year, golf cart and equipment lease payments totaled \$177,389. The future minimum payments on the leases are as follows:

Year Ending September 30,	Business-type Activities	
2022	\$	175,485
2023		129,926
2024		36,395
Total	\$	341,806

NOTE H - SPECIAL ASSESSMENT REVENUES

Assessments are non-ad valorem assessments on benefitted property within the District. Operating and Maintenance Assessments are based upon adopted budget and levied annually at a public hearing of the District. Debt Service Assessments are levied when bonds are issued and collected annually. The District may collect assessments directly or utilize the uniform method of collection (Chapter 197.3632, Florida Statutes). Direct collected assessments are due as determined by annual assessment resolution adopted by the Board of Supervisors. Assessments collected under the uniform method are due and payable on November 1 or as soon as the assessment roll is certified and delivered to the Tax Collector. Per Section 197.162, Florida Statutes, discounts are allowed for early payment at the rate of 4% in November, 3% in December, 2% in January, and 1% in February. Taxes paid in March are without discount.

Assessments and interest associated with the current fiscal period are all considered to be susceptible to accrual and so have been recognized as revenues of the current fiscal period. Only the portion of assessments receivable due within the current fiscal period is considered to be susceptible to accrual as revenue of the current period. All other revenue items are considered to be measurable and available only when cash is received by the government.

NOTE I - INTERLOCAL AGREEMENTS

In January 2004, the District entered into a cost sharing agreement with Middle Village Community Development District ("Middle Village") for the maintenance of certain landscape improvements for which both Districts benefit. In accordance with the interlocal agreement, Middle Village will perform the required maintenance and the District will provide 31% of the costs incurred to perform the maintenance. For the fiscal year ended September 30, 2021, the costs related to the maintenance incurred by Middle Village was approximately \$91,826, of which \$28,477 was reimbursed to Middle Village by the District in connection with the agreement.

NOTE J - DEVELOPER AGREEMENTS

The Developer owns a portion of the land within the District; therefore, assessment revenues in the General, Recreation, and Debt Service Funds include assessments levied on the Developer owned property.

NOTE K - MANAGEMENT AGREEMENTS

The District has contracted with a management company to perform management services, which include financial and accounting services. Certain employees of the management company also serve as officers of the District.

The District has also contracted with an additional management company to perform management services, including managing, operating, maintaining, and supervising the recreation facilities and golf course of the District. Under these agreements, the District compensates the management company for management, accounting, financial reporting, computer and other administrative costs.

NOTE L - ECONOMIC DEPENDENCY

A significant portion of the District's activity is dependent upon the continued involvement of the Developer, the loss of which could have a material adverse effect on the District's operations.

NOTE M - RISK MANAGEMENT

The government is exposed to various risks of loss related to torts; theft of, damage to and destruction of assets; errors and omissions; and natural disasters for which the government carries commercial insurance. Settled claims from these risks have not exceeded commercial insurance coverage over the past three years.

NOTE N - SUBSEQUENT EVENTS

Subsequent to year end, the District made prepayments totaling \$25,000, \$80,000, \$180,000, and \$565,000 on the Series 2016 A-1, A-2, A-3 and Series 2019B Capital Improvement Revenue and Refunding Bonds, respectively.



Certified Public Accountants PL

600 Citrus Avenue Suite 200 Fort Pierce, Florida 34950

772/461-6120 // 461-1155 FAX: 772/468-9278

INDEPENDENT AUDITORS' REPORT ON INTERNAL CONTROL OVER FINANCIAL REPORTING AND ON COMPLIANCE AND OTHER MATTERS BASED ON AN AUDIT OF FINANCIAL STATEMENTS PERFORMED IN ACCORDANCE WITH GOVERNMENT AUDITING STANDARDS

To the Board of Supervisors South Village Community Development District Clay County, Florida

We have audited, in accordance with the auditing standards generally accepted in the United States of America and the standards applicable to financial audits contained in *Government Auditing Standards* issued by the Comptroller General of the United States, the financial statements of South Village Community Development District, as of and for the year ended September 30, 2021, and the related notes to the financial statements, and have issued our report thereon dated June 23, 2022.

Internal Control Over Financial Reporting

In planning and performing our audit, we considered South Village Community Development District's internal control over financial reporting (internal control) as a basis for designing audit procedures that are appropriate in the circumstances for the purpose of expressing our opinions on the financial statements, but not for the purpose of expressing an opinion on the effectiveness of South Village Community Development District's internal control. Accordingly, we do not express an opinion on the effectiveness of South Village Community Development District's internal control.

A deficiency in internal control exists when the design or operation of a control does not allow management or employees, in the normal course of performing their assigned functions, to prevent, or detect and correct misstatements on a timely basis. A material weakness is a deficiency, or combination of deficiencies, in internal control, such that there is a reasonable possibility that a material misstatement of the entity's financial statements will not be prevented, or detected and corrected on a timely basis. A significant deficiency is a deficiency, or a combination of deficiencies, in internal control that is less severe than a material weakness, yet important enough to merit attention by those charged with governance.

Our consideration of internal control was for the limited purpose described in the first paragraph of this section and was not designed to identify all deficiencies in internal control that might be material weaknesses or significant deficiencies. Given these limitations, during our audit we did not identify any deficiencies in internal control that we consider to be material weaknesses. However, material weaknesses may exist that have not been identified.



To the Board of Supervisors South Village Community Development District Clay County, Florida

Compliance and Other Matters

As part of obtaining reasonable assurance about whether South Village Community Development District's financial statements are free of material misstatement, we performed tests of its compliance with certain provisions of laws, regulations, contracts, and grant agreements, noncompliance with which could have a direct and material effect on the determination of financial statement amounts. However, providing an opinion on compliance with those provisions was not an objective of our audit, and accordingly, we do not express such an opinion. The results of our tests disclosed no instances of noncompliance or other matters that are required to be reported under *Government Auditing Standards*.

Purpose of this Report

The purpose of this report is solely to describe the scope of our testing of internal control and compliance and the results of that testing, and not to provide an opinion on the effectiveness of the entity's internal control or on compliance. This report is an integral part of an audit performed in accordance with *Government Auditing Standards* in considering the entity's internal control and compliance. Accordingly, this communication is not suitable for any other purpose.

Berger, Toombs, Elam, Gaines & Frank

Derger Joonbo Glam

Certified Public Accountants PL

Fort Pierce, Florida

June 23, 2022



Certified Public Accountants PL

600 Citrus Avenue Suite 200 Fort Pierce, Florida 34950

772/461-6120 // 461-1155 FAX: 772/468-9278

MANAGEMENT LETTER

To the Board of Supervisors South Village Community Development District Clay County, Florida

Report on the Financial Statements

We have audited the financial statements of the South Village Community Development District as of and for the year ended September 30, 2021, and have issued our report thereon dated June 23, 2022.

Auditor's Responsibility

We conducted our audit in accordance with auditing standards generally accepted in the United States; the standards applicable to financial audits contained in *Government Auditing Standards*, issued by the Comptroller General of the United States and Chapter 10.550, Rules of the Florida Auditor General.

Other Reporting Requirements

We have issued our Independent Auditor's Report on Internal Control over Financial Reporting and on Compliance and Other Matters Based on an Audit of Financial Statements Performed in Accordance with *Government Auditing Standards* and our Independent Auditor's Report on an examination conducted in accordance with *AICPA Professionals Standards*, AT-C Section 315, regarding compliance requirements in accordance with Chapter 10.550, Rules of the Auditor General. Disclosures in those reports, which are dated June 23, 2022, should be considered in conjunction with this management letter.

Prior Audit Findings

Section 10.554(1)(i)1., Rules of the Auditor General, requires that we determine whether or not corrective actions have been taken to address findings and recommendations made in the preceding financial audit report. The following findings or recommendations were made in the preceding financial audit report.

Finding 19-01

Finding: The District did not submit the completed annual financial report by June 30, 2020 as required by Section 218.32 (d) Florida Statutes and Chapter 10.558 (3) Rules of the Auditor General.

Management Response: The special revenue and enterprise funds are maintained by a different management company and this causes delays in the year-end and audit processes.

Current Status: The District submitted the completed annual financial report by June 30, 2022.



Finding 20-01

Finding:

The District did not initially provide an accurate, balanced trial balance for the Special Revenue Fund, Enterprise Fund and associated capital reserve. The management company that manages these funds treated and maintained the aforementioned funds as one fund, which caused the balancing issues. The management company provided several trial balances for these funds that were never in balance.

Response:

The management company is aware of this issue and trial balances will be kept separately for the Special Revenue Fund, Enterprise Fund and associated capital

reserve in the future.

Current Status: This finding was corrected in the current year.

Financial Condition and Management

Section 10.554(1)(i)5.a. and 10.556(7), Rules of the Auditor General, require us to apply appropriate procedures and communicate the results of our determination as to whether or not South Village Community Development District has met one or more of the conditions described in Section 218.503(1), Florida Statutes, and to identify the specific conditions met. In connection with our audit, we determined that South Village Community Development District did not meet any of the conditions described in Section 218.503(1) Florida Statutes.

Pursuant to Sections 10.554(1)(i)5.c. and 10.556(8), Rules of the Auditor General, we applied financial condition assessment procedures for South Village Community Development District. It is management's responsibility to monitor the South Village Community Development District's financial condition; our financial condition assessment was based in part on the representations made by management and the review of the financial information provided by the same as of September 30, 2021.

Section 10.554(1)(i)2., Rules of the Auditor General, requires that we communicate any recommendations to improve financial management. In connection with our audit, we did not have any such recommendations.



Specific Information

The information provided below was provided by management and has not been audited; therefore, we do not express an opinion or provide any assurance on the information.

As required by Section 218.39(3)(c), Florida Statutes, and Section 10.554(1)(i)6, Rules of the Auditor General, the South Village Community Development District reported:

- 1) The total number of district employees compensated in the last pay period of the District's fiscal year: 0
- 2) The total number of independent contractors to whom nonemployee compensation was paid in the last month of the District's fiscal year: 0
- 3) All compensation earned by or awarded to employees, whether paid or accrued, regardless of contingency: N/A
- 4) All compensation earned by or awarded to nonemployee independent contractors, whether paid or accrued, regardless of contingency: N/A
- 5) Each construction project with a total cost of at least \$65,000 approved by the District that is scheduled to begin on or after October 1, 2020, together with the total expenditures for such project: The District had no construction projects that started after October 1, 2020.
- 6) A budget variance based on the budget adopted under Section 189.016(4), Florida Statutes, before the beginning of the fiscal year being reported if the District amends a final adopted budget under Section 189.016(6), Florida Statutes: The budget was amended, see below.

As required by Section 218.39(3)(c), Florida Statutes, and Section 10.554(1)(i)8, Rules of the Auditor General, the South Village Community Development District reported:

- 7) The rate or rates of non-ad valorem special assessments imposed by the District: The General Fund, \$1,631.76 and the Debt Service Fund, \$401.05 \$2,140.90.
- 8) The amount of special assessments collected by or on behalf of the District: Total Special Assessments collected was \$4,453,219.
- 9) The total amount of outstanding bonds issued by the District and the terms of such bonds: Series 2016 Bonds, \$22,210,000 maturing May 2046, Series 2019 Bonds, \$3,835,000 maturing May 2049.



	Original Budget	 Actual	Origi F	iance with inal Budget Positive legative)
Revenues				
Special assessments	\$ 700,646	\$ 713,513	\$	12,867
Contributions from others	-	200,000		200,000
Investment earnings	 5,000	 781		(4,219)
Total Revenues	 705,646	914,294		208,648
Expenditures Current				
General government	182,146	177,792		4,354
Physical environment	523,500	409,012		114,488
Capital outlay	· _	649,569		(649,569)
Total Expenditures	705,646	1,236,373		(530,727)
Net changes in fund balance		(322,079)		(322,079)
Fund Balances - October 1, 2020		691,690		691,690
Fund Balances - September 30, 2021	\$ <u> </u>	\$ 369,611	\$	369,611

Additional Matters

Section 10.554(1)(i)3., Rules of the Auditor General, requires us to communicate noncompliance with provisions of contracts or grant agreements, or abuse, that have occurred, or are likely to have occurred, that have an effect on the financial statements that is less than material but warrants the attention of those charged with governance. In connection with our audit, we did note the following findings.

Finding 21 - 01

Finding: The actual expenditures of the General and Special Revenue Funds exceeded the approved budgeted amounts in violation of Section 189.016, Florida Statutes.

Recommendation: The District should monitor expenditures in future years to ensure that actual expenditures do not exceed the budget.

Management Response: Expenditures will be monitored in future years to ensure budget compliance.



Purpose of this Letter

Our management letter is intended solely for the information and use of the Legislative Auditing Committee, members of the Florida Senate and the Florida House of Representatives, the Florida Auditor General, Federal and other granting agencies, the Board of Supervisors, and applicable management, and is not intended to be and should not be used by anyone other than these specified parties.

Berger, Toombs, Elam, Gaines & Frank

Certified Public Accountants PL

Diegu Joonbo Glam Daines + Frank

Fort Pierce, Florida

June 23, 2022



Certified Public Accountants PL

600 Citrus Avenue Suite 200 Fort Pierce, Florida 34950

772/461-6120 // 461-1155 FAX: 772/468-9278

INDEPENDENT ACCOUNTANTS' REPORT/COMPLIANCE WITH SECTION 218.415, FLORIDA STATUTES

To the Board of Supervisors South Village Community Development District Clay County, Florida

We have examined South Village Community Development District's compliance with Section 218.415, Florida Statutes during the year ended September 30, 2021. Management is responsible for South Village Community Development District's compliance with those requirements. Our responsibility is to express an opinion on South Village Community Development District's compliance based on our examination.

Our examination was conducted in accordance with attestation standards established by the American Institute of Certified Public Accountants and, accordingly, included examining, on a test basis, evidence about South Village Community Development District's compliance with those requirements and performing such other procedures as we considered necessary in the circumstances. We believe that our examination provides a reasonable basis for our opinion. Our examination does not provide a legal determination on South Village Community Development District's compliance with the specified requirements.

In our opinion, South Village Community Development District complied, in all material respects, with the aforementioned requirements during the year ended September 30, 2021.

Berger, Toombs, Elam, Gaines & Frank

Certified Public Accountants PL

Fort Pierce, Florida

June 23, 2022





EXHIBIT B

GENERAL TERMS & CONDITIONS

Revised: 06/14/2022

- a) Scope of Work. The Scope of Work details the services MDG is agreeing to provide along with the associated costs for these services and assumes normal engineering and design services along with up to up to two submittals. Additional submittals, work performed outside the scope of services detailed in this proposal, or changes due to requests or revisions from the Client or any government agency will require a signed Change Order that defines the additional scope and billing terms PRIOR to the out-of-scope work commencing. Costs will be based on the current schedule of fees/rates or renegotiation of this Agreement to the satisfaction of both parties. Unless specifically noted otherwise, service fees proposed in this Agreement exclude costs for the following fees and work types, but are not limited to: all permit application and governing agency fees, consumptive use permitting, wetlands mitigation, threatened/endangered species studies, geotechnical studies, traffic studies, shared parking studies, landscape architecture, irrigation designs, site lighting, structural/MEP engineering, architecture, agency construction inspection and as-built reviews, impact and clearance sheet fees, construction stakeout, other inspection services, other subconsultant fees, and reimbursable items as outlined in Exhibit B, General Terms & Conditions.
- b) **Estimates.** The rates quoted in this proposal are good for 90 days. If a signed contract is not executed within this 90 day period, lump sum amounts will be revised, and time and material billing rates will changed to reflect MDG's standard hourly rates in effect at the time the contract is signed and executed. Current billing rates are listed in bullet 'g' below. All billing rates are subject to change according to our annual billing rate increases. For lump sum contracts lasting more than a year, MDG reserves the right to adjust the lump sum contract amounts in accordance with the annual bill rate increase. Prior to any such rate changes, MDG will provide the Client with a 30-day notification of any rate changes.
- c) **Documents**. All plans, drawings, reports, information, etc. prepared or assembled by MDG's data creator [Engineer] under this Contract are for the Client's use in completing scope of work identified for use on the Project. The Client further agrees that they shall not be made available to any individual or organization for any other use, or reuse by others, without the prior written approval of MDG.
- d) **Compensation & Payments.** The Client agrees to pay MDG the compensation for its services as described under Exhibit A (Scope of Services) of this Agreement, with hourly rates computed based upon the established billing rates. Billing occurs monthly and is based on documented project progress. Payments may be made by check, ACH deposit, or credit card (a 3.5% transaction fee is assessed for credit card payments). Payment is due upon receipt of the invoice. **DELAYS IN MAKING PAYMENTS WILL CAUSE DEFINITE DELAYS IN PROJECTS BEING COMPLETED.**
 - PAYMENTS NOT RECEIVED WITHIN 30 DAYS OF THE INVOICE DATE ARE CONSIDERED DELINQUENT AND ALL SUBMITTALS WILL BE PUT ON HOLD FOR THE CLIENT'S PROJECTS UNTIL FULL PAYMENT IS RECEIVED.
 - Interest at the rate of 1.5% per month (or 18% per annum) will be added to any unpaid balance
 after 30 days from the invoice date. All work will cease until full payment is received, and the
 project will be delayed with new milestone dates being reassigned once payment in full is received.
 - Delinquencies lasting more than 70 days will result in a Claim of Lien recorded against the property.
 - Invoice balances aged over 90 days will incur a reinstatement fee of 15% of the total outstanding
 invoice balance. This reinstatement fee must be paid in full in addition to the full outstanding
 invoice balance in order for MDG to resume work on the project.

- -m
- MDG will stop all work and hold submittals in the case of a bounced check until a replacement check has cleared the bank.
- The Client will be responsible for payment of any legal, collection, application, and permitting fees. Clients are responsible for paying application and permit fees prior to MDG making submittals.
- Subcontractor services and fees paid by MDG on behalf of the client will include a 15% surcharge.
 Services performed by Project staff on a time and materials basis will be billed at the hourly rates listed herein.
- e) **Certification.** Represented by a signed or sealed statement of a professional landscape architect or engineer means that services performed were based upon his/her knowledge, information, and belief in accordance with commonly accepted procedures and applicable standards of practice but is not a guarantee or warranty.
- f) **Work Performed.** All plans, designs, and documents will be prepared consistent with normal professional standards of care but does not guarantee success, approval, or issuance of permits. MDG will not accept back charges on corrective action without written agreement of both parties.
- g) Billing Rates. Below are the current billing rates. Billing rates are revised annually.

Personnel Classification	Rate Range
PRINCIPAL/SENIOR LEAD	S
Principal	\$360.00
Division Lead	\$240.00 - \$300.00
Program Manager	\$240.00 - \$275.00
SENIOR PROFESSIONAL	
Senior Professional Engineer	\$200.00 - \$255.00
Senior Planner	\$195.00 - \$225.00
Senior Landscape Architect	\$180.00 - \$240.00
Senior Construction Inspector	\$155.00 - \$200.00
PROFESSIONAL	
Professional Engineer	\$180.00 - \$215.00
Project Engineer	\$140.00 - \$180.00
Planner	\$150.00 - \$190.00
Landscape Architect	\$140.00 - \$180.00
Construction Inspector	\$115.00 - \$150.00
DESIGNER	
Senior CAD Designer and Senior Engineering Tech	\$155.00 - \$200.00
CAD Designer and Engineering Tech	\$115.00 - \$150.00
SUPPORT STAFF	
Controller	\$150.00 - \$200.00
Senior Graphic Designer	\$140.00 - \$180.00
Graphic Designer	\$100.00 - \$140.00
Project Administrator and Project Coordinator	\$85.00 - \$110.00

m

- n) **Reimbursable/Direct Expenses.** Unless specifically stated, direct expenses will be billed in addition to our lump sum fees. Examples of expenses include, but are not limited to:
 - Mileage will be billed per current IRS rates.
 - Production costs will be billed at the following rates:
 - o Paper copies:
 - 8½"x11" B&W \$0.27 each
 - 8½"x11" Color \$0.50 each
 - 11"x17" B&W \$0.55 each
 - 11"x17" Color \$0.88 each
 - o Plots 24" x 36":
 - Black line plots \$2.20 each
 - Color plots \$55.00 each
 - Mylar \$44.00 each
 - o Binding: \$5.50 per book
 - o Foam Board Mounted Color Plots: \$71.50 each
 - o CD containing project data (i.e. CAD files, photographs, documents, etc.): \$13.20/each

The following will be billed at cost plus 15%:

- Travel and hotel expenses
- Shipping and delivery, including UPS shipping and courier services
- i) **Compliance.** All work will be performed in accordance with appropriate city, county, and state or other governmental regulations.
- j) **Transfer or Termination.** The Client or MDG may terminate this Agreement by notifying the other party in writing. Termination will become effective one (1) calendar day after receipt of the termination notice. Irrespective of which party shall initiate termination or the cause therefore, the Client shall, within thirty (30) calendar days of termination, remunerate MDG for services rendered and costs incurred, in accordance with MDG's prevailing fee schedule and expense reimbursement policy. Services shall include those rendered up to the time of termination, as well as any travel or demobilization costs associated with termination itself.
- k) Retainer. If a retainer is required, it will be kept for the duration of the Project and applied to the final invoice. Any remaining balance after applying the retainer will be refunded to the Client. At the completion of the Project, if no monies are remaining due in which to apply the retainer, MDG will refund the full retainer amount.
- 1) Supplemental Owner's responsibilities Surveying Services.

If an owner / client elects to contract directly with the surveyor, it must be understood surveys directly affect the accuracy and quality of the engineering design. Therefore, Owners / Clients that choose to contract directly with the surveyor are responsible for the following:

- Obtaining a detailed survey scope from MDG to provide to the surveyor that describes in detail what MDG requires of the surveyor in order to correctly complete the engineering services for the project.
- Providing MDG with the surveyor's service agreement to review and approve prior to engagement of
 the surveyor to ensure the surveyor's service agreement includes the items outlined in the survey scope
 provided by MDG.

-m

- Agreeing work from MDG will not commence until a complete survey is provided to MDG.
- Providing MDG the signed and sealed copies of the survey documents prior to the production of final construction plans.
- Agreeing changes to the scope of design services may require additional survey information and deliverables resulting in modification to the scope of the survey, thus requiring the owner/client to contract with the surveyor for additional required services
- Agreeing the schedule of completion for engineering design is directly affected by the receipt of the accurate and complete survey deliverables.
- Alternatively; Agreeing if MDG is supplied with previously surveyed information, additional or updated survey information prior to commencement of engineering services may be required. The owner/client takes responsibility and liability for the supplied survey being a correct representation of the current existing conditions of the project site.
- m) **Liability.** Any claims made by the Client for losses, injuries, expenses, or damages shall not exceed the total fee of the project and shall include, but is not limited to, negligence, errors, omissions, strict liability, breach of contract, or breach of warranty.
- n) **Terms Acceptance**. Regardless of if this proposal is signed, the verbal or written acceptance, approval, notice to proceed, or request for services performed by Matthews Design Group, LLC (MDG) constitutes acceptance of the prices and terms contained in this proposal and agreement to pay for services rendered by MDG.

PURSUANT TO FLORIDA STATUTES, SECTION 558.0035, AN INDIVIDUAL EMPLOYEE OR AGENT MAY NOT BE HELD INDIVIDUALLY LIABLE FOR NEGLIGENCE.



Approved Budget Fiscal Year 2023

South Village Community Development District

August 9, 2022



South VillageCommunity Development District

Description	Adopted Budget FY2022	Actual thru 6/30/22	Projected Next 3 Months	Total Projected at 9/30/22	Approved Budget FY2023
Revenues					
Maintenance Assessments - Tax Collector Maintenance Assessments - Direct Interest Income	\$700,885 \$0 \$0	\$703,676 \$0 \$454	\$0 \$0 \$100	\$703,676 \$0 \$554	\$731,185 \$2,990 \$0
Total Revenues	\$700,885	\$704,130	\$100	\$704,230	\$734,175
Expenditures					
Administrative					
Supervisors Fees	\$14,000	\$7,200	\$3,000	\$10,200	\$14,000
FICA Taxes	\$1,071	\$551	\$230	\$781	\$1,071
Engineering	\$15,000	\$8,141	\$2,714	\$10,855	\$15,000
Arbitrage	\$1,800	\$0	\$1,800	\$1,800	\$1,800
Dissemination Agent	\$8,500	\$6,375	\$2,125	\$8,500	\$8,500
Assessment Roll	\$5,300	\$5,300	\$0	\$5,300	\$5,300
Attorney	\$40,000	\$11,287	\$3,762 \$7,250	\$15,049	\$40,000
Annual Audit Trustee	\$7,250 \$17,000	\$0 \$4,541	\$7,250 \$12,102	\$7,250 \$16,643	\$7,250 \$17.000
Management Fees	\$52,000	\$39,000	\$12,102	\$52,000	\$52,000
Information Technology	\$1,000	\$750	\$250	\$1,000	\$1,800
Telephone	\$1,500	\$838	\$279	\$1,117	\$1,500
Postage	\$1,000	\$624	\$208	\$832	\$1,000
Insurance	\$17,620	\$17,369	\$0	\$17,369	\$22,000
Printing & Binding	\$2,000	\$408	\$136	\$544	\$2,000
Legal Advertising	\$4,000	\$309	\$500	\$809	\$4,000
Other Current Charges	\$3,500	\$2,110	\$703	\$2,813	\$2,000
Office Supplies	\$100	\$1	\$0	\$1	\$100
Dues, Licenses, Subscriptions Contingency	\$175 \$500	\$175 \$0	\$0 \$500	\$175 \$500	\$175 \$500
Sub-Total - Administrative Expenses	\$193,316	\$104,979	\$48,559	\$153,538	\$196,996
Community Armonyma					
Community Appearance					
Security	\$40,000	\$29,325	\$14,663	\$43,988	\$42,000
Utilities	\$85,000	\$56,083	\$24,926	\$81,009	\$85,000
Interlocal Agreement - MVCDD	\$36,000	\$32,761	\$0	\$32,761	\$36,000
Facility & Grounds Maintenance (Labor)	\$20,000	\$0	\$20,000	\$20,000	\$20,000
Landscape - Contract	\$171,069	\$119,289	\$40,435	\$159,724	\$223,443
Landscape - Contingency	\$20,000	\$10,669	\$10,000	\$20,669	\$45,000
Landscape - Irrigation Repairs	\$10,500	\$4,775	\$5,000	\$9,775	\$10,500
Phase 5&6 Maintenance	\$60,000	\$51,881	\$17,294	\$69,175	\$26,246
Miscellaneous - Direct Cost	\$10,000	\$2,335	\$10,000	\$12,335	\$13,990
Lake - Contract	\$35,000	\$25,758	\$8,586	\$34,344	\$35,000
Cottage Lots - Expenses	\$20,000	\$0	\$0	\$0	\$0
Sub-Total - Community Appearance	\$507,569	\$332,877	\$150,903	\$483,779	\$537,179
TOTAL EXPENDITURES	\$700,885	\$437,855	\$199,462	\$637,317	\$734,175
EXCESS REVENUES/(EXPENDITURES)	(\$0)	\$266,275	(\$199,362)	\$66,913	\$0

South VillageCommunity Development District

Platted Lots	FY 2022	FY 2023
Assessments - Platted Lots	1494	1494
Net-Assessment Rate	\$1,104.50	\$1,160.90
Total Net Assessments - Tax Collector	\$1,650,123	\$1,734,385
Gross Assessment (6% Discounts/Collections)	\$1,755,450	\$1,845,090
Gross Assessment - Per Unit	\$1,175	\$1,235
Sales Center		
Net-Assessment Rate		\$2,989.65
Gross Assessment (6% Discounts/Collections)		\$3,180.48
,		, , , , , ,

Allocation of On Roll Assessments:		
Total Net Assessments - Tax Collector Platted		\$1,737,374
Total Assessme	nt - Tax Collector	\$1,737,374
	General Fund	\$731,185
	Recreation Fund	\$1,006,189
		\$1,737,374

Summary of Operations and Maintenance Assessments (Net)					
GF / Rec Fund	\$	1,161			
Golf Fund	\$	240			
Capital Reserve Fund	\$	188			
TOTAL	\$	1,589			

GENERAL FUND BUDGET

REVENUES:

Assessments – Platted Lots

The District will assess the platted lots within the District to fund a portion of the District's operating budget for the fiscal year.

EXPENDITURES:

Administrative:

Engineering Fees

The District's engineer will be providing general engineering services to the District, i.e. attendance and preparation for monthly board meetings, review invoices, and various projects assigned as directed by the board of supervisors.

Arbitrage

The District is required to have an annual arbitrage rebate calculation prepared for the Series 2016A1/A2/A2 and 2019A/B, Capital Improvement Refunding Bonds. The District will contract with an independent CPA firm to perform this calculation.

Dissemination Agent

The District has contracted GMS, LLC to act as Dissemination Agent for the District to prepare the Annual Disclosure Report required by the Security and Exchange Commission in order to comply with Rule 15(c)(2)-12(b)(5), which relates to additional reporting requirements for un-rated bond issues.

Attorney

The District's legal counsel will be providing general legal services to the District, i.e. attendance and preparation for monthly meetings, review operating & maintenance contracts, agreements, etc.

Annual Audit

The District is required by Florida Statute to arrange for an annual audit of its financial records by an independent certified public accounting firm.

Trustee

The District's Series 2016A1/A2/A2 and 2019A/B Capital Improvement Refunding Bonds are held by a Trustee with US Bank, N.A. The amount represents the fee for the administration of the District's bond issue.

Assessment Roll

Assessment Roll administrative services are provided by Governmental Management Services, LLC for updating the districts' tax roll, certifying the annual assessments and collection of prepaid assessments.

GENERAL FUND BUDGET

Management Fees

The District receives Management, Accounting and Administrative services as part of a Management Agreement with Governmental Management Services, LLC. These services are further outlined in Exhibit "A" of the Management Agreement.

Computer Time

The District processes all of its financial activities, i.e. accounts payable, financial statements, etc. on a mainframe computer leased by Governmental Management Services, LLC

Telephone

This category includes all charges relating to telephone calls, conference calls, and faxes made to and on behalf of the District.

Postage

Mailing of agenda packages, overnight deliveries, correspondence, etc.

Insurance

The District's General Liability & Public Officials Liability Insurance policy is with Florida Insurance Alliance. FIA specializes in providing insurance coverage to governmental agencies.

Printing & Binding

This category includes expenses relating to the printing and binding of agenda packages for board meetings, accounts payable checks, stationary, envelopes, photocopies, etc.

Legal Advertising

The District is required to advertise various notices for board meetings, public hearings, etc. in a newspaper of general circulation.

Other Current Charges

Bank charges and any other miscellaneous expenses incurred during the year.

Office Supplies

Miscellaneous office supplies.

Dues, Licenses & Subscriptions

The District is required to pay an annual fee to the *Department of Economic Opportunity* for \$175. This is the only expense under this category for the District.

GFNERAL FUND BUDGET

Community Appearance

Interlocal Agreement - Middle Village CDD

The District has entered into an agreement with Middle Village CDD for the maintenance and repair of certain landscape areas and associated irrigation systems which are located within the Right-of-Way of Oakleaf Plantation Boulevard.

Personnel

Costs associated with management and maintenance of community appearance.

Landscape

This represents landscape maintenance of all District property, to include mowing, weeding, trimming, pruning, fertilizing etc. The District is contracted with *Tree Amigos*. The contract is \$12,959.81 per month, or \$155,517.72 annually. Amount budgeted includes a contingency.

Facility & Grounds Maintenance

Represents contracted amount paid to HonoursGolf for contracted maintenance labor.

Landscape - Irrigation Repairs

This represents repairs to the District's irrigation systems which are not already included in contract with *Tree Amigos*.

Lake Maintenance

The District has contracted with *Lake Doctor's* for monthly aquatic plant management in 29 ponds. Services provide labor, equipment, herbicides and technology to control cattails, pennywort, primrose and algae. The contract is \$2,862 per month, or \$34,344 annually. Amount budgeted includes a contingency.

Utilities

The District currently has the following accounts with Clay Electric Cooperative for electric service:

Account #	Service Address	<u>Monthly</u>	<u>Annually</u>
587548-9	3935-1 Eagle Landing/Water Fall	\$ 1,586	\$ 19,032
592937-7	3935-2 Eagle Landing/St Lights	\$ 150	\$ 1,800
647443-1	4045-2 Eagle Crossing Drive	\$ 60	\$ 750
	Contingency		\$ 5,000
		Total	\$ 26,582

South Village Community Development District GENERAL FUND BUDGET

In addition, the District has the following accounts with Clay County Utility Authority for water, sewer and reuse service:

Account	# Service Address	Month	ly	<u>Annually</u>
00213095	3924-1 Eagle Landing Pkwy	\$ 415	\$	4,980
00213119	3988-1 Eagle Landing Parkway	\$ 126	\$	1,512
00215602	3968-1 Eagle Landing Parkway	\$ 162	\$	1,944
00220803	3973 Eagle Landing Parkway	\$ 110	\$	1,320
00222067	3989 Eagle Landing Parkway	\$ 108	\$	1,296
00229064	3979-2 Eagle Landing Parkway	\$ 708	\$	8,496
00230632	3965-1 Eagle Landing Parkway	\$ 1,381	\$	16,572
00230638	3965-2 Eagle Landing Parkway	\$ 69	\$	828
00230640	3965-3 Eagle Landing Parkway	\$ 52	\$	624
00230641	3975 Eagle Landing Parkway	\$ 117	\$	1,404
00230642	3979 Eagle Landing Parkway	\$ 272	\$	3,264
00235500	4108-1 Eagle Landing Parkway Irr	\$ 197	\$	2,364
00233750	1433-1 Eagle Landing Parkway	\$ 68	\$	816
00502768	2180 Club Lake Drive Reclaimed Irr	\$ 357	\$	4,284
00502779	2319 Club Lake Drive Reclaimed Irr	\$ 31	\$	372
00556739	1294 Autumn Pines Drive	\$ 35	\$	420
	Contingency		\$	7,922
	Total	\$ 4,208	\$	58,418

Misc - Direct Costs

Represents any expenses not included in the other categories.

Security

The District has contracted with the Viewpoint Secruity for security.

Community Development District

Debt Service Fund Series 2016 A1/A2 Refunding Bonds

(1) Cas Sp Diric Sp Diric Se Se I	Revenues arry Forward Surplus						
Sp Dir Pr Int	•						
See I	T O-114		\$403,135	\$420,158	\$0	\$420,158	\$321,825
Ex See	pecial Assessment - Tax Collector		\$1,478,744	\$1,469,112	\$9,632	\$1,478,744	\$1,478,744
See	irect Invoices		\$24,874	\$0	\$0	\$0	\$0
See	repayments		\$0	\$0	\$0	\$0	\$0
See	iterest Income		\$0	\$321	\$50	\$371	\$0
<u>Se</u> 	TOTAL REVENUES	_	\$1,906,753	\$1,889,591	\$9,682	\$1,899,273	\$1,800,569
 	expenditures						
 	eries 2016 A1 - Refunding Bonds						
 <u> Se</u> 	Interest - 11/1		\$174,969	\$170,738	\$0	\$170,738	\$168,222
 <u> Se</u> 	Special Call - 11/1		\$0	\$25,000	\$0	\$25,000	\$0
<u>Se</u> !	Interest - 5/1		\$174,969	\$170,285	\$0	\$170,285	\$168,222
- 1	Principal - 5/1		\$620,000	\$620,000	\$0	\$620,000	\$635,000
- 1	eries 2016 A1 - Revenue Bonds						
I	Interest - 11/1		\$57,281	\$57,281	\$0	\$57,281	\$57,281
Se	Interest - 5/1		\$57,281	\$57,281	\$0	\$57,281	\$57,281
	eries 2016 A2 - Refunding Bonds						
	Interest - 11/1		\$87,309	\$85,303	\$0	\$85,303	\$79,382
	Special Call - 11/1		\$0	\$10,000	\$0	\$10,000	\$0
	Interest - 5/1		\$87,309	\$85,059	\$0	\$85,059	\$79,382
	Principal - 5/1		\$190,000	\$185,000	\$0	\$185,000	\$190,000
	Special Call - 5/1		\$0	\$70,000	\$0	\$70,000	\$0
Se	eries 2016 A2 - Revenue Bonds						
	Interest - 11/1		\$20,750	\$20,750	\$0	\$20,750	\$20,750
I	Interest - 5/1		\$20,750	\$20,750	\$0	\$20,750	\$20,750
	TOTAL EXPENDITURES		\$1,490,619	\$1,577,448	\$0	\$1,577,448	\$1,476,270
		_	<u> </u>				
EX	XCESS REVENUES/(EXPENDITUR	ES)	\$416,134	\$312,143	\$9,682	\$321,825	\$324,299
(1) Ca	arry Forward is net of Reserve requireme	nt					
		Total	Debt Gross Per	Gross	Net	Interest 11/1/2023:	
		Units	Unit Tax Roll	Assessment	Assessment		
						A1 Refunding	\$160,503
Pla	latted Lots - Full Debt	1072	\$1,470.05	\$1,575,894	\$1,481,340	A1 Revenue	\$57,281
	latted Lots - No 2005A Debt	59	\$146.87	\$8,665	\$8,145	A2 Refunding	\$75,249
	latted Lot - Partial	1	\$597.53	\$598	\$562	A2 Revenue	\$20,750
То		1,132	•	\$1,585,156	\$1,490,047		\$313,784

Community Development District

Amortization Schedule Series 2016 A1, Refunding Bonds

DATE	BALANCE	RATE	PRINCIPAL	INTEREST	TOTAL
11/1/22	\$9,985,000.00	2.13%	\$0.00	\$168,221.88	\$168,221.88
5/1/23	\$9,985,000.00	2.13%	\$635,000.00	\$168,221.88	
11/1/23	\$9,350,000.00	2.38%	\$0.00	\$160,503.13	\$963,725.01
5/1/24	\$9,350,000.00	2.38%	\$650,000.00	\$160,503.13	
11/1/24	\$8,700,000.00	2.50%	\$0.00	\$152,190.63	\$962,693.76
5/1/25	\$8,700,000.00	2.50%	\$665,000.00	\$152,190.63	
11/1/25	\$8,035,000.00	2.75%	\$0.00	\$142,840.63	\$960,031.26
5/1/26	\$8,035,000.00	2.75%	\$685,000.00	\$142,840.63	
11/1/26	\$7,350,000.00	3.00%	\$0.00	\$132,340.63	\$960,181.26
5/1/27	\$7,350,000.00	3.00%	\$705,000.00	\$132,340.63	
11/1/27	\$6,645,000.00	3.25%	\$0.00	\$120,559.38	\$957,900.01
5/1/28	\$6,645,000.00	3.25%	\$730,000.00	\$120,559.38	
11/1/28	\$5,915,000.00	3.50%	\$0.00	\$107,434.38	\$957,993.76
5/1/29	\$5,915,000.00	3.50%	\$760,000.00	\$107,434.38	
11/1/29	\$5,155,000.00	3.50%	\$0.00	\$93,871.88	\$961,306.26
5/1/30	\$5,155,000.00	3.50%	\$785,000.00	\$93,871.88	
11/1/30	\$4,370,000.00	3.50%	\$0.00	\$79,871.88	\$958,743.76
5/1/31	\$4,370,000.00	3.50%	\$815,000.00	\$79,871.88	
11/1/31	\$3,555,000.00	3.50%	\$0.00	\$65,346.88	\$960,218.76
5/1/32	\$3,555,000.00	3.50%	\$840,000.00	\$65,346.88	
11/1/32	\$2,715,000.00	3.63%	\$0.00	\$50,296.88	\$955,643.76
5/1/33	\$2,715,000.00	3.63%	\$870,000.00	\$50,296.88	
11/1/33	\$1,845,000.00	3.63%	\$0.00	\$34,165.63	\$954,462.51
5/1/34	\$1,845,000.00	3.63%	\$905,000.00	\$34,165.63	
11/1/34	\$940,000.00	3.63%	\$0.00	\$17,400.00	\$956,565.63
5/1/35	\$940,000.00	3.63%	\$940,000.00	\$17,400.00	
			\$0.00		\$957,400.00
Total			\$9,985,000.00	\$2,650,087.62	\$12,635,087.62

^{**}Revised 5/1/21

Amortization Schedule Series 2016 A1, Revenue Bonds

South Village

Community Development District

DATE	BALANCE	RATE	PRINCIPAL	INTEREST	TOTAL
11/1/21	\$3,055,000.00	3.75%	\$0.00	\$57,281.25	\$57,281.25
5/1/22	\$3,055,000.00	3.75%	\$0.00	\$57,281.25	. ,
11/1/22	\$3,055,000.00	3.75%	\$0.00	\$57,281.25	\$114,562.50
5/1/23	\$3,055,000.00	3.75%	\$0.00	\$57,281.25	
11/1/23	\$3,055,000.00	3.75%	\$0.00	\$57,281.25	\$114,562.50
5/1/24	\$3,055,000.00	3.75%	\$0.00	\$57,281.25	
11/1/24	\$3,055,000.00	3.75%	\$0.00	\$57,281.25	\$114,562.50
5/1/25	\$3,055,000.00	3.75%	\$0.00	\$57,281.25	
11/1/25	\$3,055,000.00	3.75%	\$0.00	\$57,281.25	\$114,562.50
5/1/26	\$3,055,000.00	3.75%	\$0.00	\$57,281.25	
11/1/26	\$3,055,000.00	3.75%	\$0.00	\$57,281.25	\$114,562.50
5/1/27	\$3,055,000.00	3.75%	\$0.00	\$57,281.25	
11/1/27	\$3,055,000.00	3.75%	\$0.00	\$57,281.25	\$114,562.50
5/1/28	\$3,055,000.00	3.75%	\$0.00	\$57,281.25	
11/1/28	\$3,055,000.00	3.75%	\$0.00	\$57,281.25	\$114,562.50
5/1/29	\$3,055,000.00	3.75%	\$0.00	\$57,281.25	
11/1/29	\$3,055,000.00	3.75%	\$0.00	\$57,281.25	\$114,562.50
5/1/30	\$3,055,000.00	3.75%	\$0.00	\$57,281.25	
11/1/30	\$3,055,000.00	3.75%	\$0.00	\$57,281.25	\$114,562.50
5/1/31	\$3,055,000.00	3.75%	\$0.00	\$57,281.25	
11/1/31	\$3,055,000.00	3.75%	\$0.00	\$57,281.25	\$114,562.50
5/1/32	\$3,055,000.00	3.75%	\$0.00	\$57,281.25	
11/1/32	\$3,055,000.00	3.75%	\$0.00	\$57,281.25	\$114,562.50
5/1/33	\$3,055,000.00	3.75%	\$0.00	\$57,281.25	
11/1/33	\$3,055,000.00	3.75%	\$0.00	\$57,281.25	\$114,562.50
5/1/34	\$3,055,000.00	3.75%	\$0.00	\$57,281.25	
11/1/34	\$3,055,000.00	3.75%	\$0.00	\$57,281.25	\$114,562.50
5/1/35	\$3,055,000.00	3.75%	\$0.00	\$57,281.25	
11/1/35	\$3,055,000.00	3.75%	\$0.00	\$57,281.25	\$114,562.50
5/1/36	\$3,055,000.00	3.75%	\$975,000.00	\$57,281.25	
11/1/36	\$2,080,000.00	3.75%	\$0.00	\$39,000.00	\$1,071,281.25
5/1/37	\$2,080,000.00	3.75%	\$1,010,000.00	\$39,000.00	
11/1/37	\$1,070,000.00	3.75%	\$0.00	\$20,062.50	\$1,069,062.50
5/1/38	\$1,070,000.00	3.75%	\$1,050,000.00	\$20,062.50	
					\$1,070,062.50
Total			\$3,035,000.00	\$1,836,562.50	\$4,871,562.50

DATE	BALANCE	RATE	PRINCIPAL	INTEREST	TOTAL
11/1/22	\$3,345,000.00	4.35%	\$0.00	\$79,381.88	\$79,381.88
5/1/23	\$3,345,000.00	4.35%	\$190,000.00	\$79,381.88	
11/1/23	\$3,155,000.00	4.35%	\$0.00	\$75,249.38	\$344,631.26
5/1/24	\$3,155,000.00	4.35%	\$200,000.00	\$75,249.38	
11/1/24	\$2,955,000.00	4.35%	\$0.00	\$70,899.38	\$346,148.76
5/1/25	\$2,955,000.00	4.35%	\$210,000.00	\$70,899.38	
11/1/25	\$2,745,000.00	4.35%	\$0.00	\$66,331.88	\$347,231.26
5/1/26	\$2,745,000.00	4.35%	\$220,000.00	\$66,331.88	
11/1/26	\$2,525,000.00	4.35%	\$0.00	\$61,546.88	\$347,878.76
5/1/27	\$2,525,000.00	4.88%	\$230,000.00	\$61,546.88	
11/1/27	\$2,295,000.00	4.88%	\$0.00	\$55,940.63	\$347,487.51
5/1/28	\$2,295,000.00	4.88%	\$240,000.00	\$55,940.63	
11/1/28	\$2,055,000.00	4.88%	\$0.00	\$50,090.63	\$346,031.26
5/1/29	\$2,055,000.00	4.88%	\$255,000.00	\$50,090.63	
11/1/29	\$1,800,000.00	4.88%	\$0.00	\$43,875.00	\$348,965.63
5/1/30	\$1,800,000.00	4.88%	\$265,000.00	\$43,875.00	
11/1/30	\$1,535,000.00	4.88%	\$0.00	\$37,415.63	\$346,290.63
5/1/31	\$1,535,000.00	4.88%	\$280,000.00	\$37,415.63	
11/1/31	\$1,255,000.00	4.88%	\$0.00	\$30,590.63	\$348,006.26
5/1/32	\$1,255,000.00	4.88%	\$290,000.00	\$30,590.63	
11/1/32	\$965,000.00	4.88%	\$0.00	\$23,521.88	\$344,112.51
5/1/33	\$965,000.00	4.88%	\$305,000.00	\$23,521.88	
11/1/33	\$660,000.00	4.88%	\$0.00	\$16,087.50	\$344,609.38
5/1/34	\$660,000.00	4.88%	\$320,000.00	\$16,087.50	
11/1/34	\$340,000.00	4.88%	\$0.00	\$8,287.50	\$344,375.00
5/1/35	\$340,000.00	4.88%	\$340,000.00	\$8,287.50	
			\$0.00	- <u></u>	\$348,287.50
Total			\$3,345,000.00	\$1,238,437.60	\$4,583,437.60

^{**}Revised 5/1/22

Amortization Schedule Series 2016 A2, Revenue Bonds

South Village

Community Development District

DATE	BALANCE	RATE	PRINCIPAL	INTEREST	TOTAL
11/1/22	\$830,000.00	5.00%	\$0.00	\$20,750.00	\$20,750.00
5/1/23	\$830,000.00	5.00%	\$0.00	\$20,750.00	, ,
11/1/23	\$830,000.00	5.00%	\$0.00	\$20,750.00	\$41,500.00
5/1/24	\$830,000.00	5.00%	\$0.00	\$20,750.00	
11/1/24	\$830,000.00	5.00%	\$0.00	\$20,750.00	\$41,500.00
5/1/25	\$830,000.00	5.00%	\$0.00	\$20,750.00	
11/1/25	\$830,000.00	5.00%	\$0.00	\$20,750.00	\$41,500.00
5/1/26	\$830,000.00	5.00%	\$0.00	\$20,750.00	
11/1/26	\$830,000.00	5.00%	\$0.00	\$20,750.00	\$41,500.00
5/1/27	\$830,000.00	5.00%	\$0.00	\$20,750.00	
11/1/27	\$830,000.00	5.00%	\$0.00	\$20,750.00	\$41,500.00
5/1/28	\$830,000.00	5.00%	\$0.00	\$20,750.00	
11/1/28	\$830,000.00	5.00%	\$0.00	\$20,750.00	\$41,500.00
5/1/29	\$830,000.00	5.00%	\$0.00	\$20,750.00	
11/1/29	\$830,000.00	5.00%	\$0.00	\$20,750.00	\$41,500.00
5/1/30	\$830,000.00	5.00%	\$0.00	\$20,750.00	
11/1/30	\$830,000.00	5.00%	\$0.00	\$20,750.00	\$41,500.00
5/1/31	\$830,000.00	5.00%	\$0.00	\$20,750.00	
11/1/31	\$830,000.00	5.00%	\$0.00	\$20,750.00	\$41,500.00
5/1/32	\$830,000.00	5.00%	\$0.00	\$20,750.00	
11/1/32	\$830,000.00	5.00%	\$0.00	\$20,750.00	\$41,500.00
5/1/33	\$830,000.00	5.00%	\$0.00	\$20,750.00	
11/1/33	\$830,000.00	5.00%	\$0.00	\$20,750.00	\$41,500.00
5/1/34	\$830,000.00	5.00%	\$0.00	\$20,750.00	
11/1/34	\$830,000.00	5.00%	\$0.00	\$20,750.00	\$41,500.00
5/1/35	\$830,000.00	5.00%	\$0.00	\$20,750.00	
11/1/35	\$830,000.00	5.00%	\$0.00	\$20,750.00	\$41,500.00
5/1/36	\$830,000.00	5.00%	\$265,000.00	\$20,750.00	
11/1/36	\$565,000.00	5.00%	\$0.00	\$14,125.00	\$299,875.00
5/1/37	\$565,000.00	5.00%	\$275,000.00	\$14,125.00	
11/1/37	\$290,000.00	5.00%	\$0.00	\$7,250.00	\$296,375.00
5/1/38	\$290,000.00	5.00%	\$290,000.00	\$7,250.00	
					\$297,250.00
Total			\$830,000.00	\$623,750.00	\$1,453,750.00

(1)

Community Development District

Debt Service Fund Series 2016 A3 Refuning Bonds

Description	Adopted Budget FY2022	Actual thru 6/30/22	Projected Next 3 Months	Total Projected at 9/30/22	Approved Budget FY2023
2000.1940.1					112020
Revenues					
Carry Forward Surplus	\$239,601	\$196,732	\$0	\$196,732	\$128,136
Special Assessment	\$332,233	\$292,582	\$1,367	\$293,949	\$293,949
Prepayments	\$0	\$140,502	\$0	\$140,502	\$0
Interest Income	\$0	\$89	\$15	\$104	\$0
TOTAL REVENUES	\$571,834	\$629,905	\$1,382	\$631,287	\$422,085
Expenditures					
Series 2016 A3 - Refunding Bonds					
Interest - 11/1	\$53,963	\$51,188	\$0	\$51,188	\$43,575
Special Call - 11/1	\$0	\$40,000	\$0	\$40,000	\$0
Interest - 2/1	\$0	\$663	\$0	\$663	\$0
Special Call - 2/1	\$0	\$45,000	\$0	\$45,000	\$0
Principal - 5/1	\$90,000	\$85,000	\$0	\$85,000	\$80,000
Interest - 5/1	\$53,963	\$48,700	\$0	\$48,700	\$43,57
Special Call - 5/1	\$0	\$95,000	\$0	\$95,000	\$0
Interest - 8/1	\$0	\$0	\$600	\$600	\$0
Special Call - 8/1	\$0	\$0	\$30,000	\$30,000	\$0
Series 2016 A3 - Revenue Bonds					
Interest - 11/1	\$53,500	\$53,500	\$0	\$53,500	\$53,350
Interest - 5/1	\$53,500	\$53,500	\$0	\$53,500	\$53,350
TOTAL EXPENDITURES	\$304,926	\$472,551	\$30,600	\$503,151	\$273,850
EXCESS REVENUES/(EXPENDITURES)	\$266,908	\$157,354	(\$29,218)	\$128,136	\$148,235

Carry Forward is net of Reserve requirement

Interest 11/1/2023:

A3 Refunding	\$41,375
A3 Revenue	\$53,350
	\$94 725

DATE	BALANCE	RATE	PRINCIPAL	INTEREST	TOTAL
11/1/22	\$1,490,000.00	5.50%	\$0.00	\$43,575.00	\$43,575.00
5/1/23	\$1,490,000.00	5.50%	\$80,000.00	\$43,575.00	
11/1/23	\$1,410,000.00	5.50%	\$0.00	\$41,375.00	\$164,950.00
5/1/24	\$1,410,000.00	5.50%	\$85,000.00	\$41,375.00	
11/1/24	\$1,325,000.00	5.50%	\$0.00	\$39,037.50	\$165,412.50
5/1/25	\$1,325,000.00	5.50%	\$90,000.00	\$39,037.50	
11/1/25	\$1,235,000.00	5.50%	\$0.00	\$36,562.50	\$165,600.00
5/1/26	\$1,235,000.00	5.50%	\$95,000.00	\$36,562.50	
11/1/26	\$1,140,000.00	5.50%	\$0.00	\$33,950.00	\$165,512.50
5/1/27	\$1,140,000.00	5.50%	\$100,000.00	\$33,950.00	
11/1/27	\$1,040,000.00	6.00%	\$0.00	\$31,200.00	\$165,150.00
5/1/28	\$1,040,000.00	6.00%	\$105,000.00	\$31,200.00	
11/1/28	\$935,000.00	6.00%	\$0.00	\$28,050.00	\$164,250.00
5/1/29	\$935,000.00	6.00%	\$110,000.00	\$28,050.00	
11/1/29	\$825,000.00	6.00%	\$0.00	\$24,750.00	\$162,800.00
5/1/30	\$825,000.00	6.00%	\$120,000.00	\$24,750.00	
11/1/30	\$705,000.00	6.00%	\$0.00	\$21,150.00	\$165,900.00
5/1/31	\$705,000.00	6.00%	\$125,000.00	\$21,150.00	
11/1/31	\$580,000.00	6.00%	\$0.00	\$17,400.00	\$163,550.00
5/1/32	\$580,000.00	6.00%	\$130,000.00	\$17,400.00	
11/1/32	\$450,000.00	6.00%	\$0.00	\$13,500.00	\$160,900.00
5/1/33	\$450,000.00	6.00%	\$140,000.00	\$13,500.00	
11/1/33	\$310,000.00	6.00%	\$0.00	\$9,300.00	\$162,800.00
5/1/34	\$310,000.00	6.00%	\$150,000.00	\$9,300.00	
11/1/34	\$160,000.00	6.00%	\$0.00	\$4,800.00	\$164,100.00
5/1/35	\$160,000.00	6.00%	\$160,000.00	\$4,800.00	
			\$0.00	\$0.00	\$164,800.00
Total			\$1,490,000.00	\$689,300.00	\$2,179,300.00

^{**}Revised 5/1/2022

Community Development District

DATE	BALANCE	RATE	PRINCIPAL	INTEREST	TOTAL
11/1/22	\$2.140.000.00	5.00%	\$0.00	\$53,500.00	\$53,500.00
5/1/23	\$2,140,000.00	5.00%	\$0.00	\$53,500.00	, ,
11/1/23	\$2,140,000.00	5.00%	\$0.00	\$53,500.00	\$107,000.00
5/1/24	\$2,140,000.00	5.00%	\$0.00	\$53,500.00	, ,
11/1/24	\$2,140,000.00	5.00%	\$0.00	\$53,500.00	\$107,000.00
5/1/25	\$2,140,000.00	5.00%	\$0.00	\$53,500.00	, ,
11/1/25	\$2,140,000.00	5.00%	\$0.00	\$53,500.00	\$107,000.00
5/1/26	\$2,140,000.00	5.00%	\$0.00	\$53,500.00	
11/1/26	\$2,140,000.00	5.00%	\$0.00	\$53,500.00	\$107,000.00
5/1/27	\$2,140,000.00	5.00%	\$0.00	\$53,500.00	
11/1/27	\$2,140,000.00	5.00%	\$0.00	\$53,500.00	\$107,000.00
5/1/28	\$2,140,000.00	5.00%	\$0.00	\$53,500.00	, ,
11/1/28	\$2,140,000.00	5.00%	\$0.00	\$53,500.00	\$107,000.00
5/1/29	\$2,140,000.00	5.00%	\$0.00	\$53,500.00	, , , , , , , , , , , , , , , , , , , ,
11/1/29	\$2,140,000.00	5.00%	\$0.00	\$53,500.00	\$107,000.00
5/1/30	\$2,140,000.00	5.00%	\$0.00	\$53,500.00	* ,
11/1/30	\$2,140,000.00	5.00%	\$0.00	\$53,500.00	\$107,000.00
5/1/31	\$2,140,000.00	5.00%	\$0.00	\$53,500.00	* ,
11/1/31	\$2,140,000.00	5.00%	\$0.00	\$53,500.00	\$107,000.00
5/1/32	\$2,140,000.00	5.00%	\$0.00	\$53,500.00	Ψ.σ.,σσσ.σσ
11/1/32	\$2,140,000.00	5.00%	\$0.00	\$53,500.00	\$107,000.00
5/1/33	\$2,140,000.00	5.00%	\$0.00	\$53,500.00	Ψ101,000.00
11/1/33	\$2,140,000.00	5.00%	\$0.00	\$53,500.00	\$107,000.00
5/1/34	\$2,140,000.00	5.00%	\$0.00	\$53,500.00	Ψ101,000.00
11/1/34	\$2,140,000.00	5.00%	\$0.00	\$53,500.00	\$107,000.00
5/1/35	\$2,140,000.00	5.00%	\$0.00	\$53,500.00	Ψ.σ.,σσσ.σσ
11/1/35	\$2,140,000.00	5.00%	\$0.00	\$53,500.00	\$107,000.00
5/1/36	\$2,140,000.00	5.00%	\$150,000.00	\$53,500.00	* ,
11/1/36	\$1,990,000.00	5.00%	\$0.00	\$49,750.00	\$253,250.00
5/1/37	\$1,990,000.00	5.00%	\$160,000.00	\$49,750.00	+ ===,=====
11/1/37	\$1,830,000.00	5.00%	\$0.00	\$45,750.00	\$255,500.00
5/1/38	\$1,830,000.00	5.00%	\$165,000.00	\$45,750.00	4 200,000.00
11/1/38	\$1,665,000.00	5.00%	\$0.00	\$41,625.00	\$252,375.00
5/1/39	\$1,665,000.00	5.00%	\$175,000.00	\$41,625.00	4 202,010.00
11/1/39	\$1,490,000.00	5.00%	\$0.00	\$37,250.00	\$253,875.00
5/1/40	\$1,490,000.00	5.00%	\$185,000.00	\$37,250.00	+ ===,=====
11/1/40	\$1,305,000.00	5.00%	\$0.00	\$32,625.00	\$254,875.00
5/1/41	\$1,305,000.00	5.00%	\$190,000.00	\$32,625.00	+ == -,
11/1/41	\$1,115,000.00	5.00%	\$0.00	\$27,875.00	\$250,500.00
5/1/42	\$1,115,000.00	5.00%	\$200,000.00	\$27,875.00	+ ===,=====
11/1/42	\$915,000.00	5.00%	\$0.00	\$22,875.00	\$250,750.00
5/1/43	\$915,000.00	5.00%	\$210,000.00	\$22,875.00	,,
11/1/43	\$705,000.00	5.00%	\$0.00	\$17,625.00	\$250,500.00
5/1/44	\$705,000.00	5.00%	\$225,000.00	\$17,625.00	,,
11/1/44	\$480,000.00	5.00%	\$0.00	\$12,000.00	\$254,625.00
5/1/45	\$480,000.00	5.00%	\$235,000.00	\$12,000.00	, ,,,,,,,,,,,,,,,,,,,,,,,,,,,,,,,,,,,,,
11/1/45	\$245,000.00	5.00%	\$0.00	\$6,125.00	\$253,125.00
5/1/46	\$245,000.00	5.00%	\$245,000.00	\$6,125.00	\$251,125.00

Community Development District

Debt Service Fund Series 2019 A & B, Capital Improvement Bonds

Description	Adopted Budget FY2022	Actual thru 6/30/22	Projected Next 3 Months	Total Projected at 9/30/22	Approved Budget FY2023
Revenues					
Carry Forward Surplus	\$247,857	\$299,994	\$0	\$299,994	\$103,855
Special Assessment - Tax Collector	\$223,713	\$222,672	\$1,041	\$223,713	\$223,713
Direct Assessments - B	\$81,200	\$0	\$0	\$0	\$81,200
Prepayments	\$0	\$452,793	\$0	\$452,793	\$0
Interest Income	\$0	\$58	\$0	\$58	\$0
TOTAL REVENUES	\$552,770	\$975,517	\$1,041	\$976,558	\$408,768
Expenditures					
Series 2019A					
Interest - 11/1	\$85,684	\$85,684	\$0	\$85,684	\$84,496
Principal - 5/1	\$50,000	\$50,000	\$0	\$50,000	\$55,000
Interest - 5/1	\$85,684	\$85,684	\$0	\$85,684	\$84,490
Series 2019B					
Interest - 11/1	\$23,520	\$18,760	\$0	\$18,760	\$17,640
Special Call - 11/1	\$0	\$165,000	\$0	\$165,000	\$0
Interest - 2/1	\$0	\$2,660	\$0	\$2,660	\$0
Special Call - 2/1	\$0	\$190,000	\$0	\$190,000	\$
Interest - 5/1	\$23,520	\$8,820	\$0	\$8,820	\$17,64
Special Call - 5/1	\$0	\$210,000	\$0	\$210,000	\$
TOTAL EXPENDITURES	\$268,408	\$816,608	\$0	\$816,608	\$259,273
EXCESS REVENUES/(EXPENDITURES)	\$284,362	\$158,909	\$1,041	\$159,950	\$149,496

⁽¹⁾ Carry Forward is net of Reserve requirement

	Total	Debt Gross Per	Gross	Net
	<u>Units</u>	<u>Unit Tax Roll</u>	<u>Assessment</u>	<u>Assessment</u>
Platted Lots - Full Debt	162	\$1,469.09	\$237,993	\$223,713
Total Platted	162		\$237,993	\$223,713

Interest 11/1/2023:

2019A	\$84,496
2019B	\$17,640
	\$102,136

Series 2019A, Capital Improvement Bonds

DATE	BALANCE	PRINCIPAL	INTEREST	TOTAL
11/1/20	\$3,210,000.00	\$0.00	\$86,871.25	\$86,871.25
5/1/21	\$3,210,000.00	\$50,000.00	\$86,871.25	\$0.00
11/1/21	\$3,160,000.00	\$0.00	\$85,683.75	\$172,555.00
5/1/22	\$3,160,000.00	\$50,000.00	\$85,683.75	\$0.00
11/1/22	\$3,110,000.00	\$0.00	\$84,496.25	\$170,180.00
5/1/23	\$3,110,000.00	\$55,000.00	\$84,496.25	\$0.00
11/1/23	\$3,055,000.00	\$0.00	\$83,190.00	\$167,686.25
5/1/24	\$3,055,000.00	\$55,000.00	\$83,190.00	\$0.00
11/1/24	\$3,000,000.00	\$0.00	\$81,883.75	\$165,073.75
5/1/25	\$3,000,000.00	\$60,000.00	\$81,883.75	\$0.00
11/1/25	\$2,940,000.00	\$0.00	\$80,458.75	\$162,342.50
5/1/26	\$2,940,000.00	\$60,000.00	\$80,458.75	\$0.00
11/1/26	\$2,880,000.00	\$0.00	\$79,033.75	\$159,492.50
5/1/27 11/1/27	\$2,880,000.00	\$65,000.00 \$0.00	\$79,033.75 \$77,400.00	\$0.00 \$156,523.75
5/1/28	\$2,815,000.00 \$2,815,000.00	\$70,000.00	\$77,490.00 \$77,490.00	\$0.00
11/1/28	\$2,745,000.00	\$0.00	\$77,490.00 \$75,827.50	\$153,317.50
5/1/29	\$2,745,000.00	\$70,000.00	\$75,827.50	\$0.00
11/1/29	\$2,675,000.00	\$0.00	\$74,165.00	\$149,992.50
5/1/30	\$2,675,000.00	\$75,000.00	\$74,165.00	\$0.00
11/1/30	\$2,600,000.00	\$0.00	\$72,121.25	\$146,286.25
5/1/31	\$2,600,000.00	\$80,000.00	\$72,121.25	\$0.00
11/1/31	\$2,520,000.00	\$0.00	\$69,941.25	\$142,062.50
5/1/32	\$2,520,000.00	\$85,000.00	\$69,941.25	\$0.00
11/1/32	\$2,435,000.00	\$0.00	\$67,625.00	\$137,566.25
5/1/33	\$2,435,000.00	\$90,000.00	\$67,625.00	\$0.00
11/1/33	\$2,345,000.00	\$0.00	\$65,172.50	\$132,797.50
5/1/34	\$2,345,000.00	\$95,000.00	\$65,172.50	\$0.00
11/1/34	\$2,250,000.00	\$0.00	\$62,583.75	\$127,756.25
5/1/35	\$2,250,000.00	\$100,000.00	\$62,583.75	\$0.00
11/1/35	\$2,150,000.00	\$0.00	\$59,858.75	\$122,442.50
5/1/36	\$2,150,000.00	\$105,000.00	\$59,858.75	\$0.00
11/1/36	\$2,045,000.00	\$0.00	\$56,997.50	\$116,856.25
5/1/37	\$2,045,000.00	\$110,000.00	\$56,997.50	\$0.00
11/1/37	\$1,935,000.00	\$0.00	\$54,000.00	\$110,997.50
5/1/38	\$1,935,000.00	\$115,000.00	\$54,000.00	\$0.00
11/1/38	\$1,820,000.00	\$0.00	\$50,866.25	\$104,866.25
5/1/39	\$1,820,000.00	\$125,000.00	\$50,866.25	\$0.00
11/1/39	\$1,695,000.00	\$0.00	\$47,460.00	\$98,326.25
5/1/40	\$1,695,000.00	\$130,000.00	\$47,460.00	\$0.00
11/1/40	\$1,565,000.00	\$0.00	\$43,820.00	\$91,280.00
5/1/41 11/1/41	\$1,565,000.00 \$1,425,000.00	\$140,000.00 \$0.00	\$43,820.00 \$39,900.00	\$0.00 \$83,720.00
5/1/42	\$1,425,000.00	\$145,000.00	\$39,900.00	\$0.00
11/1/42	\$1,280,000.00	\$0.00	\$35,840.00	\$75,740.00
5/1/43	\$1,280,000.00	\$155,000.00	\$35,840.00	\$0.00
11/1/43	\$1,125,000.00	\$0.00	\$31,500.00	\$67,340.00
5/1/44	\$1,125,000.00	\$165,000.00	\$31,500.00	\$0.00
11/1/44	\$960,000.00	\$0.00	\$26,880.00	\$58,380.00
5/1/45	\$960,000.00	\$170,000.00	\$26,880.00	\$0.00
11/1/45	\$790,000.00	\$0.00	\$22,120.00	\$49,000.00
5/1/46	\$790,000.00	\$180,000.00	\$22,120.00	\$0.00
11/1/46	\$610,000.00	\$0.00	\$17,080.00	\$39,200.00
5/1/47	\$610,000.00	\$190,000.00	\$17,080.00	\$0.00
11/1/47	\$420,000.00	\$0.00	\$11,760.00	\$28,840.00
5/1/48	\$420,000.00	\$205,000.00	\$11,760.00	\$0.00
11/1/48	\$215,000.00	\$0.00	\$6,020.00	\$17,780.00
5/1/49	\$215,000.00	\$215,000.00	\$6,020.00	\$0.00
		\$3,210,000.00	\$3,301,292.50	\$3,295,272.50

16

Community Development District

Amortization Schedule Series 2019B, Capital Improvement Bonds

DATE	BALANCE	RATE	PRINCIPAL	INTEREST	TOTAL
5/1/21	\$990,000.00	5.60%	\$150,000.00	\$27,720.00	
11/1/21	\$840,000.00	5.60%	\$0.00	\$23,520.00	\$201,240.00
5/1/22	\$840,000.00	5.60%	\$210,000.00	\$23,520.00	
11/1/22	\$630,000.00	5.60%	\$0.00	\$17,640.00	\$251,160.00
5/1/23	\$630,000.00	5.60%	\$0.00	\$17,640.00	
11/1/23	\$630,000.00	5.60%	\$0.00	\$17,640.00	\$35,280.00
5/1/24	\$630,000.00	5.60%	\$0.00	\$17,640.00	
11/1/24	\$630,000.00	5.60%	\$0.00	\$17,640.00	\$35,280.00
5/1/25	\$630,000.00	5.60%	\$0.00	\$17,640.00	
11/1/25	\$630,000.00	5.60%	\$0.00	\$17,640.00	\$35,280.00
5/1/26	\$630,000.00	5.60%	\$0.00	\$17,640.00	
11/1/26	\$630,000.00	5.60%	\$0.00	\$17,640.00	\$35,280.00
5/1/27	\$630,000.00	5.60%	\$0.00	\$17,640.00	
11/1/27	\$630,000.00	5.60%	\$0.00	\$17,640.00	\$35,280.00
5/1/28	\$630,000.00	5.60%	\$840,000.00	\$17,640.00	\$857,640.00
Total			\$1,200,000.00	\$286,440.00	\$1,486,440.00

^{**}Updated 5/1/2021

5/31/22 GOLF

	October	November	December	January	February	March	April	May	June	July	August	September	Total
2014 Actual Rounds													-
2015 Actual Rounds													-
2016 Actual Rounds 2017 Actual Rounds													-
2018 Actual/Projected Rounds													_
2019 Budgeted Rounds	4,200	4,000	3,900	3,900	4,100	5,100	5,200	5,600	4,500	4,900	4,000	4,000	53,400
Average Green/Cart Fee Rate	#REF!	#REF!	#REF!	#REF!	#REF!	#REF!	#REF!	#REF!	#REF!	#REF!	#REF!	#REF!	#REF!
Golf Operations:													
Revenues	148.380	145,120	136.889	130.623	139.542	173.789	178.172	180.012	148,200	158,488	132,250	129.930	1,801,395
Cost of Sales	10,200	9,520	11,560	8,840	9,520	12,240	12,240	12,240	10,200	8,840	8,840	10,200	124,440
Gross Profit	138,180	135,600	125,329	121,783	130,022	161,549	165,932	167,772	138,000	149,648	123,410	119,730	1,676,955
Operating Expenses	50,589	46,515	51,530	49,589	46,540	47,460	50,759	47,600	46,985	52,016	45,926	45,973	581,481
Net Operating Income	87,591	89,085	73,799	72,194	83,482	114,089	115,173	120,172	91,016	97,632	77,484	73,757	1,095,474
Food and Beverage (Golf):													
Revenues	109,226	98,120	112,803	99,553	102,107	137,975	142,904	148,262	118,315	114,222	93,620	98,160	1,375,267
Cost of Sales Gross Profit	42,621 66,605	38,123 59,997	43,822 68,981	38,679 60,874	39,710 62,397	53,630 84,345	55,521 87,383	57,547 90,715	46,216 72,099	44,346 69,876	36,293 57,327	38,229 59,931	534,736 840,531
Operating Expenses	69,793	68,109	77,227	66,962	62,397 69,150	71,878	71,516	90,715 72,497	72,099 69,103	68,487	67,327 67,794	68,658	841,176
Net Operating Income (Loss)	(3,188)	(8,112)	(8,246)	(6,089)	(6,753)	12,467	15,867	18,218	2,996	1,389	(10,467)	(8,727)	(645)
	(-,,	, ,	(-, -,	(-,,	(-,,	,	,	•	,	,	, , , , ,	(-, ,	<u> </u>
Food and Bossesses (Books - 45)													
Food and Beverage (Recreation): Revenues	_	_		_	_	_	_	_	_	_	_	_	_
Cost of Sales	_	_	-	-	_	_	_	_	-	_	_	_	_
Gross Profit	-	-	-	-	-	-	-	-	-	-	-	-	-
Operating Expenses	-	-	-	-	-	-	-	-	-	-	-	-	-
Net Operating Income (Loss)	-	-	-	-	-	-	-	-	-	-	-	-	-
Golf Course Maintenance Expenses	(83,275)	(65,775)	(71,050)	(74,775)	(94,775)	(74,775)	(78,025)	(78,025)	(101,175)	(74,275)	(72,025)	(69,275)	(937,225)
Building & Landscape Maintenance Expenses	(6,000)	(6,000)	(6,500)	(6,000)	(6,250)	(6,000)	(6,500)	(6,000)	(6,000)	(6,500)	(6,000)	(6,500)	(74,250)
Building & Landscape Maintenance Expenses	(6,000)	(6,000)	(6,500)	(6,000)	(6,250)	(6,000)	(6,500)	(6,000)	(6,000)	(6,500)	(6,000)	(6,500)	(74,250)
	(6,000)	(6,000)	(6,500)	(6,000)	(6,250)	(6,000)	(6,500)	(6,000)	(6,000)	(6,500)	(6,000)	(6,500)	(74,250)
Building & Landscape Maintenance Expenses Swim Ops - Net Op. Income (Loss)	(6,000)	(6,000)	(6,500)	(6,000)	(6,250)	(6,000)	(6,500)	(6,000)	(6,000)	(6,500)	(6,000)	(6,500)	(74,250)
	(6,000)	(6,000) -	(6,500) -	(6,000) -	(6,250)	(6,000)	(6,500)	(6,000) -	(6,000)	(6,500)	(6,000)	(6,500)	(74,250)
	(6,000)	(6,000) - -	(6,500) - -	(6,000) - -	(6,250) - -	(6,000) - -	(6,500) - -	(6,000) - -	(6,000) - -	(6,500) - -	(6,000) - -	(6,500) - -	(74,250) - -
Swim Ops - Net Op. Income (Loss)	(6,000)	(6,000) - -	(6,500) - -	(6,000) - -	(6,250) - -	(6,000) - -	(6,500) - -	(6,000)	(6,000) - -	(6,500) - -	(6,000)	(6,500) - -	(74,250) _ _
Swim Ops - Net Op. Income (Loss) Tennis/Fitness Ops - Net Op. Income (Loss)	(6,000) - -	(6,000) - -	(6,500) - -	(6,000) - -	(6,250) - -	(6,000) - -	(6,500) - -	(6,000) - -	(6,000) - -	(6,500) - -	(6,000) - -	(6,500) - -	(74,250)
Swim Ops - Net Op. Income (Loss)	(6,000) - -	(6,000) - - -	(6,500) - - -	(6,000) - - -	(6,250) - -	(6,000) - - -	(6,500) - -	(6,000) - -	(6,000) - - -	(6,500) - - -	(6,000) - - -	(6,500) - -	(74,250)
Swim Ops - Net Op. Income (Loss) Tennis/Fitness Ops - Net Op. Income (Loss) Kids Club - Net Op. Income (Loss)	(6,000) - -	(6,000) - - -	(6,500) - - -	(6,000) - - -	(6,250) - - -	(6,000) - - -	(6,500) - - -	(6,000) - - -	(6,000) - - -	(6,500) - - -	(6,000) - - -	(6,500) - -	(74,250) - - -
Swim Ops - Net Op. Income (Loss) Tennis/Fitness Ops - Net Op. Income (Loss) Kids Club - Net Op. Income (Loss) General and Administrative (Golf):	-	-	-	-		-	-		-	-	-	-	-
Swim Ops - Net Op. Income (Loss) Tennis/Fitness Ops - Net Op. Income (Loss) Kids Club - Net Op. Income (Loss) General and Administrative (Golf): Revenues	- 28,700		28,700	27,700	- 28,700			- 28,700		28,700		- 28,700	- 339,400
Swim Ops - Net Op. Income (Loss) Tennis/Fitness Ops - Net Op. Income (Loss) Kids Club - Net Op. Income (Loss) General and Administrative (Golf):	-	-	-	-		-	- - 28,700 54,213		-	-	-		-
Swim Ops - Net Op. Income (Loss) Tennis/Fitness Ops - Net Op. Income (Loss) Kids Club - Net Op. Income (Loss) General and Administrative (Golf): Revenues Operating Expenses	- - 28,700 49,113	- - 27,700 73,913	- - 28,700 57,563	- - 27,700 49,413	- - - 28,700 50,213	- - 27,700 55,200		- - - 28,700 51,313	- - 27,700 49,063	- - - 28,700 54,413	- - 27,700 50,063	- - - 28,700 53,663	- - 339,400 648,138
Swim Ops - Net Op. Income (Loss) Tennis/Fitness Ops - Net Op. Income (Loss) Kids Club - Net Op. Income (Loss) General and Administrative (Golf): Revenues Operating Expenses Net Operating Income (Loss)	- - 28,700 49,113	- - 27,700 73,913	- - 28,700 57,563	- - 27,700 49,413	- - - 28,700 50,213	- - 27,700 55,200	- - 28,700 54,213	- - - 28,700 51,313	- - 27,700 49,063	- - - 28,700 54,413	- - 27,700 50,063	- - - 28,700 53,663	- - 339,400 648,138
Swim Ops - Net Op. Income (Loss) Tennis/Fitness Ops - Net Op. Income (Loss) Kids Club - Net Op. Income (Loss) General and Administrative (Golf): Revenues Operating Expenses Net Operating Income (Loss)	- - 28,700 49,113	- - 27,700 73,913	- - 28,700 57,563	- - 27,700 49,413	- - - 28,700 50,213	- - 27,700 55,200	- - 28,700 54,213	- - - 28,700 51,313	- - 27,700 49,063	- - - 28,700 54,413	- - 27,700 50,063	- - - 28,700 53,663	- - 339,400 648,138
Swim Ops - Net Op. Income (Loss) Tennis/Fitness Ops - Net Op. Income (Loss) Kids Club - Net Op. Income (Loss) General and Administrative (Golf): Revenues Operating Expenses Net Operating Income (Loss) General and Administrative (Recreation): Revenues	- - 28,700 49,113	- - 27,700 73,913	- - 28,700 57,563	- - 27,700 49,413	- - - 28,700 50,213	- - 27,700 55,200	- - 28,700 54,213	- - - 28,700 51,313	- - 27,700 49,063	- - - 28,700 54,413	- - 27,700 50,063	- - - 28,700 53,663	- - 339,400 648,138
Swim Ops - Net Op. Income (Loss) Tennis/Fitness Ops - Net Op. Income (Loss) Kids Club - Net Op. Income (Loss) General and Administrative (Golf): Revenues Operating Expenses Net Operating Income (Loss)	- - 28,700 49,113	- - 27,700 73,913	- - 28,700 57,563	- - 27,700 49,413	- - - 28,700 50,213	- - 27,700 55,200	- - 28,700 54,213	- - - 28,700 51,313	- - 27,700 49,063	- - - 28,700 54,413	- - 27,700 50,063	- - - 28,700 53,663	- - 339,400 648,138
Swim Ops - Net Op. Income (Loss) Tennis/Fitness Ops - Net Op. Income (Loss) Kids Club - Net Op. Income (Loss) General and Administrative (Golf): Revenues Operating Expenses Net Operating Income (Loss) General and Administrative (Recreation): Revenues Operating Expenses	28,700 49,113 (20,413)	- - 27,700 73,913	28,700 57,563 (28,863)	27,700 49,413 (21,713)	28,700 50,213 (21,513)	- - 27,700 55,200	28,700 54,213 (25,513)	28,700 51,313 (22,613)	27,700 49,063 (21,363)	28,700 54,413 (25,713)	27,700 50,063 (22,363)	- - - 28,700 53,663	339,400 648,138 (308,738)
Swim Ops - Net Op. Income (Loss) Tennis/Fitness Ops - Net Op. Income (Loss) Kids Club - Net Op. Income (Loss) General and Administrative (Golf): Revenues Operating Expenses Net Operating Income (Loss) General and Administrative (Recreation): Revenues Operating Expenses Net Operating Income (Loss)	28,700 49,113 (20,413)	27,700 73,913 (46,213)	28,700 57,563 (28,863)	27,700 49,413 (21,713)	28,700 50,213 (21,513)	27,700 55,200 (27,500)	28,700 54,213 (25,513)	28,700 51,313 (22,613)	27,700 49,063 (21,363)	28,700 54,413 (25,713)	27,700 50,063 (22,363)	28,700 53,663 (24,963)	339,400 648,138 (308,738)
Swim Ops - Net Op. Income (Loss) Tennis/Fitness Ops - Net Op. Income (Loss) Kids Club - Net Op. Income (Loss) General and Administrative (Golf): Revenues Operating Expenses Net Operating Income (Loss) General and Administrative (Recreation): Revenues Operating Expenses Net Operating Income (Loss)	28,700 49,113 (20,413)	- - 27,700 73,913	28,700 57,563 (28,863)	27,700 49,413 (21,713)	28,700 50,213 (21,513)	- - 27,700 55,200	28,700 54,213 (25,513)	28,700 51,313 (22,613)	27,700 49,063 (21,363)	28,700 54,413 (25,713)	27,700 50,063 (22,363)	- - - 28,700 53,663	339,400 648,138 (308,738)
Swim Ops - Net Op. Income (Loss) Tennis/Fitness Ops - Net Op. Income (Loss) Kids Club - Net Op. Income (Loss) General and Administrative (Golf): Revenues Operating Expenses Net Operating Income (Loss) General and Administrative (Recreation): Revenues Operating Expenses Net Operating Income (Loss)	28,700 49,113 (20,413)	27,700 73,913 (46,213)	28,700 57,563 (28,863)	27,700 49,413 (21,713)	28,700 50,213 (21,513)	27,700 55,200 (27,500)	28,700 54,213 (25,513)	28,700 51,313 (22,613)	27,700 49,063 (21,363)	28,700 54,413 (25,713)	27,700 50,063 (22,363)	28,700 53,663 (24,963)	339,400 648,138 (308,738)
Swim Ops - Net Op. Income (Loss) Tennis/Fitness Ops - Net Op. Income (Loss) Kids Club - Net Op. Income (Loss) General and Administrative (Golf): Revenues Operating Expenses Net Operating Income (Loss) General and Administrative (Recreation): Revenues Operating Expenses Net Operating Income (Loss) Income (Loss) Before Depreciation Interest Expense and Management Fees	28,700 49,113 (20,413)	27,700 73,913 (46,213)	28,700 57,563 (28,863)	27,700 49,413 (21,713)	28,700 50,213 (21,513)	27,700 55,200 (27,500)	28,700 54,213 (25,513)	28,700 51,313 (22,613)	27,700 49,063 (21,363)	28,700 54,413 (25,713)	27,700 50,063 (22,363)	28,700 53,663 (24,963)	339,400 648,138 (308,738)
Swim Ops - Net Op. Income (Loss) Tennis/Fitness Ops - Net Op. Income (Loss) Kids Club - Net Op. Income (Loss) General and Administrative (Golf): Revenues Operating Expenses Net Operating Income (Loss) General and Administrative (Recreation): Revenues Operating Expenses Net Operating Income (Loss) Income (Loss) Before Depreciation Interest Expense and Management Fees Interest Resident Assestment Fees Advalorem Taxes	28,700 49,113 (20,413)	27,700 73,913 (46,213)	28,700 57,563 (28,863)	27,700 49,413 (21,713)	28,700 50,213 (21,513)	27,700 55,200 (27,500)	28,700 54,213 (25,513)	28,700 51,313 (22,613)	27,700 49,063 (21,363)	28,700 54,413 (25,713)	27,700 50,063 (22,363)	28,700 53,663 (24,963)	339,400 648,138 (308,738)
Swim Ops - Net Op. Income (Loss) Tennis/Fitness Ops - Net Op. Income (Loss) Kids Club - Net Op. Income (Loss) General and Administrative (Golf): Revenues Operating Expenses Net Operating Income (Loss) General and Administrative (Recreation): Revenues Operating Expenses Net Operating Income (Loss) Income (Loss) Before Depreciation Interest Expense and Management Fees Interest Resident Assestment Fees Advalorem Taxes Depreciation Expense	28,700 49,113 (20,413)	27,700 73,913 (46,213)	28,700 57,563 (28,863)	27,700 49,413 (21,713)	28,700 50,213 (21,513)	27,700 55,200 (27,500)	28,700 54,213 (25,513)	28,700 51,313 (22,613)	27,700 49,063 (21,363)	28,700 54,413 (25,713)	27,700 50,063 (22,363)	28,700 53,663 (24,963)	339,400 648,138 (308,738)
Swim Ops - Net Op. Income (Loss) Tennis/Fitness Ops - Net Op. Income (Loss) Kids Club - Net Op. Income (Loss) General and Administrative (Golf): Revenues Operating Expenses Net Operating Income (Loss) General and Administrative (Recreation): Revenues Operating Expenses Net Operating Income (Loss) Income (Loss) Before Depreciation Interest Expense and Management Fees Interest Resident Assestment Fees Advalorem Taxes	28,700 49,113 (20,413)	27,700 73,913 (46,213)	28,700 57,563 (28,863)	27,700 49,413 (21,713)	28,700 50,213 (21,513)	27,700 55,200 (27,500)	28,700 54,213 (25,513)	28,700 51,313 (22,613)	27,700 49,063 (21,363)	28,700 54,413 (25,713)	27,700 50,063 (22,363)	28,700 53,663 (24,963)	339,400 648,138 (308,738)

	October	November	December	January	February	March	April	May	June	July	August	September	Total
2014 Actual Rounds 2015 Actual Rounds 2016 Actual Rounds 2017 Actual Rounds													- - -
2018 Actual/Projected Rounds 2019 Budgeted Rounds Average Green/Cart Fee Rate	- #DIV/0!	- #DIV/0!	- #DIV/0!	- #DIV/0!	- #DIV/0!	- #DIV/0!	- #DIV/0!						
Golf Operations: Revenues	-	-	-	-	-	-	-	-	-	-	-	-	-
Cost of Sales Gross Profit	-	-											-
Operating Expenses Net Operating Income	-	- -	-	- -	- -	- -	- -	- -	- -	- -	-	-	-
Food and Beverage (Golf):													
Revenues Cost of Sales	-	-	-	-	-	-	-	-	-	-	-	-	-
Gross Profit	-					-	-	-	-			-	-
Operating Expenses Net Operating Income (Loss)	-	<u>-</u>	-	-	<u>-</u>	-	-	<u> </u>	-	-	<u>-</u>	-	-
,													
Food and Beverage (Recreation):													
Revenues Cost of Sales	5,985 2,625	3,420 1,460	2,185 955	855 480	855 465	10,735 5,105	12,065 5,295	16,340 7,220	31,730 14,540	35,340 16,070	23,750 10,650	12,350 5,550	155,610 70,415
Gross Profit	3,360	1,960	1,230	375	390	5,630	6,770	9,120	17,190	19,270	13,100	6,800	85,195
Operating Expenses Net Operating Income (Loss)	5,343 (1,983)	5,018 (3,058)	4,734 (3,504)	1,749 (1,374)	1,749 (1,359)	6,972 (1,342)	6,447 323	6,402 2,718	17,146 44	18,684 586	19,248 (6,148)	5,229 1,571	98,718 (13,523)
Net operating moonie (2003)	(1,000)	(0,000)	(0,004)	(1,014)	(1,000)	(1,042)	020	2,710		000	(0,140)	1,071	(10,020)
Golf Course Maintenance Expenses	-	-	-	-	-	-	-	-	-	-	-	-	-
Building & Landscape Maintenance Expenses	(9,263)	(10,513)	(9,263)	(9,263)	(10,263)	(9,263)	(9,263)	(10,263)	(9,513)	(9,263)	(10,263)	(9,263)	(115,650)
Swim Ops - Net Op. Income (Loss)	(17,243)	(16,509)	(15,017)	(16,397)	(16,814)	(23,534)	(12,300)	(18,907)	(33,527)	(32,667)	(39,200)	(19,001)	(261,116)
Tennis Ops - Net Op. Income (Loss)	(19,508)	(18,718)	(20,568)	(20,618)	(26,568)	(21,518)	(23,418)	(23,018)	(25,268)	(20,918)	(21,418)	(22,668)	(264,200)
		, . ,	, ,	, ,	, ,	,	,	•	, , ,	,	, ,	, ,	, ,
Kids Club - Net Op. Income (Loss)	(4,006)	(56)	(5,365)	(1,356)	(2,106)	(3,406)	(2,831)	(1,681)	2,785	(1,565)	(1,056)	(3,581)	(24,224)
General and Administrative (Golf):													
Revenues Operating Expenses	-	-	-	-	-	-	-	-	-	-	-	-	-
Net Operating Income (Loss)	-	-	-	-	•	•	•	•	-	-		-	•
General and Administrative (Recreation):													
Revenues Operating Expenses	25,570	35,470	31,520	- 25,670	- 25,370	- 25,370	- 25,470	25,470	26,270	- 25,470	25,470	25,470	322,590
Net Operating Income (Loss)	(25,570)	(35,470)	(31,520)	(25,670)	(25,370)	(25,370)	(25,470)	(25,470)	(26,270)	(25,470)	(25,470)	(25,470)	(322,590)
Income (Loss) Before Depreciation Interest Expense and Management Fees	(77,572)	(84,323)	(85,236)	(74,677)	(82,479)	(84,432)	(72,958)	(76,620)	(91,748)	(89,296)	(103,554)	(78,411)	(1,001,303)
Interest Management Fees Advalorem Taxes Depreciation Expense Amortization Expense													-
NET INCOME (LOSS)	(77,572)	(84,323)	(85,236)	(74,677)	(82,479)	(84,432)	(72,958)	(76,620)	(91,748)	(89,296)	(103,554)	(78,411)	(1,001,303)





1348 Beach Blvd
Box 50041
Jacksonville Beach, Florida 32240

Security Agreement – South Village CDD 475 West Town Place Suite 114 St. Augustine, Florida 32092

Service Description

Viewpoint Security & Protection Agency LLC (Contractor) agrees to provide a Licensed Security Officer for guard services at Eagle Landing located at Eagle Landing Pkwy OakLeaf Plantation, FL 32065. This is a 1 year agreement beginning 8/10/2022 to 8/10/2023. Viewpoint security guard staff shall be employees of the Contractor, who shall be responsible for payment of all relevant taxes and insurances as applicable.

Scope of Duties

Provide security services to cover Property as agreed upon post orders direct.

Viewpoint recognizes the value of serving your guests and our priority is providing great customer service, while enforcing property rules.

Uniforms

The Contractor shall provide all necessary uniforms. Staff shall be appropriately dressed for their duties and properly groomed

Change Requests

The Contractor shall exercise its prerogatives as an independent contractor to direct and control its employees under this contract. The Owner may communicate its needs directly to Viewpoint management. All schedule changes must be coordinated together between the Manager and the Contractor two weeks prior to allow adequate time for staffing adjustments.

Insurance Requirement

Contractor shall carry general liability coverage of at least \$1,000,000, including employer's liability coverage of \$250,000.00, as well as professional liability insurance.

Non-Hire Agreement

In consideration of this contract Owner will not hire any employee of the Contractor directly or indirectly to compete with the business of the Contractor or its affiliated entities.

S	erv	ice	sch	ned	ule	deta	ils:
u	CIV	100	301	ıcu	uic	ucia	IIIO.

Days rotating throughout the week between Monday through Sunday Flexible shift hours between 12pm and 2am EST.

- -3 or 4 days days per week
- -Shift hours to range from 6 to 8 hours
- -Minimum of 24 weekly service hours

Fees

Owner agrees to pay \$31.25 per hour for Security Guard services.

Payment Terms

Payment in full is due within 10 days of receipt. A \$50.00 dollar late fee will be assessed for each late payment not received within 10 business days.

Severability

Either party may cancel this agreement with 30 days notice, after 30 days has been allotted to remedy cause.

Accepted by:	Print Name:	
Agent of South Village CDD		
		Date:
Accepted by:	Print Name:	
Viewpoint Security and Protection Agency LLC		
		Date:



INTERLOCAL AGREEMENT BETWEEN THE SCHOOL BOARD OF CLAY COUNTY, FLORIDA, AND SOUTH VILLAGE COMMUNITY DEVELOPMENT DISTRICT REGARDING USE OF DISTRICT'S AMENITY COMPLEX FACILITIES

THIS AGREEMENT ("Agreement") is effective day of June 2022, and is by and between:

SOUTH VILLAGE COMMUNITY DEVELOPMENT DISTRICT, a local unit of special-purpose government established pursuant to Chapter 190, *Florida Statutes*, with offices at 475 West Town Place, Suite 114, St. Augustine, Florida 32092 (the "District"), and

THE SCHOOL BOARD OF CLAY COUNTY, FLORIDA ("School Board") FOR THE USE AND BENEFIT OF THE MIDDLEBURG HIGH SCHOOL SWIM TEAM ("Swim Team"), 900 Walnut Street, Green Cove Springs, Florida 32043 (the School Board and the Swim Team together with the District, the "Parties").

RECITALS

WHEREAS, it is the purpose and intent of this Agreement to permit and authorize the School Board and the District to make the most efficient use of their respective resources, authority and capabilities by enabling them to cooperate on the basis of mutual advantage and to achieve the results provided in this Agreement pursuant to Section 163.01, *Florida Statutes*, known as the Florida Interlocal Cooperation Act of 1969 ("Cooperation Act"); and

WHEREAS, it is the purpose of the Cooperation Act to provide a means by which the School Board and the District may exercise their respective privileges and authority which they may have separately, but which pursuant to this Agreement and Cooperation Act they may exercise collectively; and

WHEREAS, the District is a special-purpose unit of local government established pursuant to and governed by Chapter 190, *Florida Statutes*; and

WHEREAS, the District owns, operates and maintains certain recreational facilities, including a competition pool ("Aquatic Facilities"); and

WHEREAS, the School Board, on behalf of the Swim Team, approached the District and expressed desires to make use of the Aquatic Facilities for practices and the hosting of swim meets; and

WHEREAS, the District is willing to allow the Swim Team to make use of the Aquatic Facilities for practices and swim meets provided that such use does not impede the operation of the Aquatic Facilities; and

WHEREAS, the District has determined that providing the School Board with the ability to use the competition pool is a benefit to the District, is a proper public purpose, and makes appropriate use of the Aquatic Facilities; and

WHEREAS, the District and the School Board warrant and agree that they have all right, power and authority to enter into and be bound by this Agreement.

Now, THEREFORE, in consideration of the recitals, agreements, and mutual covenants contained herein, and other good and valuable consideration, the receipt and sufficiency of which are hereby acknowledged by the Parties, the Parties agree as follows:

SECTION 1. RECITALS. The recitals so stated are true and correct and by this reference are incorporated into and form a material part of this Agreement.

SECTION 2. TERM. This Agreement shall be effective June 30, 2022, and shall terminate on November 30, 2022, unless terminated early in accordance with Section 8 below. However, the covenants and obligations of School Board contained in this Agreement shall survive termination for acts and omissions which occurred during the effective term of this Agreement.

SECTION 3. USAGE BY SWIM TEAM.

- A. <u>Usage; Generally.</u> The District hereby grants to the Swim Team a license to use the Aquatic Facilities for practices and meets in accordance with the schedules attached hereto as **Exhibit A**, as coordinated between the District's representative and the Swim Team representative, and with the guidelines provided in **Exhibit B**, both of which are incorporated herein by this reference ("License"). Swim Team shall hold no more than five (5) "Home" meets (four already scheduled and possible one more where indicated as "pending") as indicated in the schedule provided in Exhibit A. The License to use the Aquatic Facilities is limited to the hours provided in such schedules. In consideration of said use of the Aquatic Facilities, School Board and Swim Team agree to the following conditions:
 - i. Access to the Aquatic Facilities is limited to the competition pool, the pool decks, parking lot serving the Aquatic Facilities and designated restrooms in case of emergencies. No other use of, or access to, the District's recreational facilities is permitted.
 - ii. Swim Team understands and acknowledges that there are limited parking spaces available at the District's facilities, which is primarily available for District residents wishing to utilize the District's recreational facilities. During the meets, the Swim Team will leave at least one (1) row of parking spaces closest to the Aquatic Facilities open and available to residents who want to use the District facilities. Swim Team shall be responsible for redirecting the traffic to enforce the same. No parking shall impede the flow of traffic on the streets. Swim Team staff shall inform its team members and the visiting teams and spectators coming to the meets of the limited parking available at the District facilities and shall encourage them to carpool to the District facilities. Swim Team shall, to the maximum extent possible, carpool to the District facilities for practices and meets, and whenever feasible, shall utilize a school bus or similar mode of mass transportation to arrive at the District facilities.

- iii. The District hereby designates the District Manager or his or her designee as the District's representative.
- iv. Swim Team's use of Aquatic Facilities shall be in conjunction with the use of the Aquatic Facilities by other members of the public and by other swim teams, if any, and the Swim Team use shall not interfere with the operation of the Aquatic Facilities as a public improvement.
- v. All use of the Aquatic Facilities shall be subject to the policies and regulations of the District, including but not limited to the South Village Facilities and Amenity Policies, the Guidelines for the Swim Team Usage and Guidelines for Swim Team Meets, which are incorporated herein and attached as **Exhibit B**.
- vi. The District shall have the right to take such actions as are necessary to preserve the health, safety and welfare of its residents, landowners, lands and facilities.
- vii. Persons identified as Coaches by the Swim Team, and any such Coach's minor children, may participate on the Swim Team and make use of the Aquatic Facilities during Swim Team practices and meets, regardless of the Coach's status as a paid user of the facilities, subject to the terms and conditions of this Agreement.
- viii. The Swim Team shall (i) provide one (1) time payment of five hundred dollars and zero cents (\$500.00) to the District. If requested by the District, Swim Team shall (ii) provide a minimum of five volunteers for one resident event as arranged by the District; and (iii) provide at least ten (10) volunteer hours each week during the term of this Agreement (which may include resident events referenced above).
- ix. All individuals associated with the Swim Team must submit a waiver in substantially the form attached hereto as **Exhibit** C before accessing the District's Aquatic Facilities. Allowing use without an executed waiver is grounds for termination of this Agreement. This waiver is in addition to any other waivers required by the School Board, Swim Team or the District.
- B. <u>Usage During an Endemic or Pandemic</u>. In the event of a known endemic or pandemic affecting the locality whereupon the District is located, the Parties agree that additional procedures may apply to the Swim Team's usage of the Aquatic Facilities, which shall apply by an amendment to this Agreement to be executed by the Parties and Swim Team agrees to enter into same, as necessary.
- SECTION 4. CARE OF THE PROPERTY. School Board agrees to use all due care to protect the property of the District, its residents and landowners from damage, and to require any meet participants invited to the Aquatic Facilities to do the same. School Board agrees that it shall assume responsibility for any and all damage to the District's facilities or lands as a result of School Board's use under this Agreement other than damage which may be attributable to ordinary wear and tear as determined by the District. In the event that any damage to the

District's facilities or lands occurs, the District shall notify School Board of such damage and shall allow the School Board's agents or employees the opportunity to examine the damage prior to repair. Swim Team agrees that the District may make whatever arrangements necessary, in its sole discretion, to promptly make any such repairs as is necessary to preserve the health, safety and welfare of the District's lands, facilities, residents and landowners. Swim Team agrees to reimburse the District for any such repairs within thirty (30) days of receipt of an invoice from the District reflecting the cost of the repairs made under this Section.

SECTION 5. ENFORCEMENT. A default by either Party under this Agreement shall entitle the other Party to all remedies available at law or in equity, which shall include, but not be limited to, the right of damages, injunctive relief and specific performance. Notwithstanding this, the School Board's right to recover damages from the District on any and all claims of any type shall be limited in all instances to no more than five-hundred dollars and zero cents (\$500.00).

SECTION 6. INDEMNIFICATION AND INSURANCE. The Swim Team agrees to indemnify and hold harmless the District and its officers, agents and employees from any and all liability, claims, actions, suits or demands by any person, corporation or other entity for injuries, death or property damage of any nature, arising out of, or in connection with, wholly or in part by, the use of the District's facilities and lands by the Swim Team and its guests, including litigation or any appellate proceedings, both in and outside court proceedings, with respect thereto, and specifically including but not limited to claims arising out of or connected to alleged or actual exposure to the COVID-19 virus.

Notwithstanding any terms of this Agreement to the contrary, the Parties agree that nothing herein shall be construed as a waiver of either the School Board's or the District's sovereign immunity or limits of liability beyond any statutory limited waiver of immunity or limits of liability which may have been adopted by the Florida Legislature in Section 768.28, Florida Statutes, or other statute. The School Board, subject to the School Board's self-insured retention, agrees and covenants to provide liability insurance with limits of One Million Dollars (\$1,000,000.00) applicable to bodily injury, sickness or death in any one occurrence and One Million Dollars (\$1,000,000.00) for loss or damage to property in any one occurrence and shall provide evidence of such insurance in the form of an insurance certificate prior to commencing use of the District's facilities under this Agreement. Additionally, the School Board agrees that its policy may not be canceled during the term of this Agreement without at least thirty (30) days' written notice to the District.

Notwithstanding any language in this section to the contrary, nothing in this indemnification agreement shall be construed or interpreted to increase the scope or dollar limit of the Swim Team's or the School Board's liability beyond that which is set forth in Section 768.28, *Florida Statutes*, or to otherwise waive the Swim Team's/School Board's sovereign immunity, or to require the Swim Team/School Board to indemnify District or any other person, corporation, or legal entity of any kind or nature whatsoever for injury or loss resulting from any acts other than the negligent acts of the Swim Team or the School Board or its agents or employees. The Swim Team and the School Board shall not indemnify any party for attorney's fees or costs other than those court costs which are set forth by Florida Statute or other Florida law as recoverable costs of court.

SECTION 7. RECOVERY OF COSTS AND FEES. In the event either Party is required to enforce this Agreement by court proceedings or otherwise, then the substantially prevailing party shall be entitled to recover from the other party all costs incurred, excluding reasonable attorneys' fees.

SECTION 8. TERMINATION. Both Parties shall have the right to terminate this Agreement at any time without cause with written notice. However, the covenants and obligations of Swim Team contained in this Agreement shall survive termination for acts and omissions which occurred during the effective term of the agreement.

SECTION 9. ENTIRE AGREEMENT. This instrument, together with the attached Exhibits, shall constitute the final and complete expression of the agreement between the Parties relating to the subject matter of this Agreement.

SECTION 10. AMENDMENT. Amendments to and waivers of the provisions contained in this Agreement may be made only by an instrument in writing that is executed by both Parties hereto.

SECTION 11. ASSIGNMENT. Neither the District nor the Swim Team may assign their rights, duties, or obligations under this Agreement or any monies to become due hereunder without the prior written approval of the other. Any attempted assignment without such written approval shall be void.

SECTION 12. APPLICABLE LAW. This Agreement and the provisions contained herein shall be construed, interpreted and controlled according to the laws of the State of Florida. The Parties consent to and agree that the exclusive venue for any litigation arising out of or related to this Agreement shall be in a court of appropriate jurisdiction, in and for Clay County, Florida.

SECTION 13. NOTICES. All notices, requests, consents and other communications hereunder ("Notices") shall be in writing and shall be delivered, mailed by overnight delivery service or First Class Mail, postage prepaid, to the Parties, as follows:

1. If to Swim Team:

Middleburg High School Swim Team

2025 Highway 16 West

Green Cove Springs, Florida 32043

Attn: Carol McDougall, Swim Team Coach

With a copy to:

J. Bruce Bickner

Attorney to Clay County School Board

900 Walnut Street

Green Cove Springs, Florida 32043

2. If to District:

South Village Community
Development District

475 West Town Place, Suite 114

St. Augustine, FL 32092 Attn: Jim Oliver, District Manager

With a copy to:

Kutak Rock LLP 107 W. College Avenue Tallahassee, Florida 32301 Attn: Katie S. Buchanan, District Counsel

Except as otherwise provided in this Agreement, any Notice shall be deemed received only upon actual delivery at the address set forth above. Notices delivered after 5:00 p.m. (at the place of delivery) or on a non-business day, shall be deemed received on the next business day. If any time for giving Notice contained in this Agreement would otherwise expire on a non-business day, the Notice period shall be extended to the next succeeding business day. Saturdays, Sundays, and legal holidays recognized by the United States government shall not be regarded as business days. Counsel for the District and counsel for the School Board may deliver Notice on behalf of the District and the School Board. Any party or other person to whom Notices are to be sent or copied shall notify the other parties and addressees of any change in name or address to which Notices shall be sent by providing the same on five (5) days' written notice to the parties and addressees set forth herein.

SECTION 14. SEVERABILITY. The invalidity or unenforceability of any one or more provisions of this Agreement shall not affect the validity or enforceability of the remaining portions of this Agreement, or any part of this Agreement not held to be invalid or unenforceable.

SECTION 15. AUTHORIZATION. The execution of this Agreement has been duly authorized by the appropriate body or official of the District and the School Board, both the District and the School Board have complied with all the requirements of law, and both the District and the School Board have full power and authority to comply with the terms and provisions of this instrument.

SECTION 16. HEADINGS FOR CONVENIENCE ONLY. The descriptive headings in this Agreement are for convenience only and shall neither control nor affect the meaning or construction of any of the provisions of this Agreement.

SECTION 17. EXECUTION IN COUNTERPARTS. This Agreement may be executed in any number of counterparts, each of which, when executed and delivered, shall constitute an original, and such counterparts together shall constitute one and the same instrument. Signature and acknowledgment pages, if any, may be detached from the counterparts and attached to a single copy of this Agreement to physically form one document.

SECTION 18. ACCESS TO RECORDS. The access to, disclosure, non-disclosure, or exemption of records, data, documents, and/or materials, associated with this Agreement shall be subject to the applicable provisions of the Florida Public Records Law (Chapter 119, *Florida Statutes*), and other applicable State or Federal law. Access to such public records may not be blocked, thwarted, and/or hindered by placing the public records in the possession of a third party, or an unaffiliated party.

SECTION 19. FILING. After approval of this Agreement by the respective governing bodies of the School District and the District, and its execution by the duly qualified and authorized officers of each of the Parties, the District shall cause this Agreement to be filed with the Clerk of the Circuit Court of Clay County, Florida, in accordance with the requirements of Section 163.01(11), *Florida Statutes*.

[Signatures on next page]

IN WITNESS WHEREOF, the Parties hereto have signed and sealed this Agreement on the day and year first written above.

	THE SCHOOL BOARD OF CLAY COUNTY, FLORIDA
	By Shley Illings Mary S. Bolla, Chairperson for Mon Dated:
Witness:	
By Bonnie O'Mora BONNIE O'NORA Secretary/Assistant Secretary	Dated: 6 30 22
Attest:	
By Shull Broshie DAVID S. BROSKIE, Superintendent of Schools	Dated: $6/30/33$

[Signatures continued on next page]

Reviewed for legal sufficiency by:

	ICKNER, Attorney for The School y County, Florida	Dated: 6 30 22
		SOUTH VILLAGE COMMUNITY DEVELOPMENT DISTRICT
		By Chairperson, Board of Supervisors
		Dated:
Witness:		
Ву		
Exhibit A Exhibit B Exhibit C	Swim Team Practice and Meet Sch Guidelines for Swim Team Usage Form of Waiver	edules

EXHIBIT A

Practice Schedule:

July 25th through July 29th: 7:30 am-9:30 am

Remainder of Regular Season: Monday through Friday, 2:30pm-4:30 pm

Middleburg Swimming

Coach Sandra Rechis srechis@hotmail.com 904-477-2263

Coach Andrea Wilhite coachwilhite369@gmail.com 904-589-0360

2022 Schedule

Date	Opponent	Home/Away	Warm Up	Meet Time
AUG 23	ST JOHN'S CLASSICAL ACADEMY HILLARD	HOME	3:30PM	4:30PM
AUG 30	ST JOHNS COUNTRY DAY	AWAY	4PM	4:30PM
SEP 6	CLAY COUNTY RELAY INVITE	AWAY	TBD	TBD
SEP 13	ST AUGUSTINE	HOME	4:30PM	5:30PM
SEP 17?	FRANK HOLLEMAN INVITE	AWAY		
SEP 20	CLAY	AWAY	4:00PM	4:30PM
SEP 29	RIDGEVIEW	HOME	3:30PM	4:30PM
OCT 4/6	PENDING			
OCT 11	ORANGE PARK (SENIOR NIGHT)	HOME	3:30PM	4:30PM
	1			
Oct 17-22	Districts	TBD	TBD	TBD
Oct 24-29	Regionals	TBD	TBD	TBD
Nov 4	3A State	Stuart	7:00am	TBD

EXHIBIT B

Guidelines for Swim Team Usage

- 1. All Swim Team usage of Aquatic Facilities must be pre-scheduled with District staff prior to the beginning of practices.
- 2. Usage of the District facilities is limited to the Aquatic Facilities named in the Agreement and this exhibit ONLY. The Swim Team shall not have access to any other District's recreational facilities, including but not limited to the clubhouse.
- 3. Spectators that are not District residents may be present and are allowed to attend Swim Team competitions and meets subject to the conditions of this Agreement. However, the District, in its sole discretion, reserves the right to limit the number of such spectators (1) should the Aquatic Facilities exceed then-effective occupancy capacity or (2) should it be necessary to protect the health, safety or welfare of the District, its landowners, residents or its guests or the District property.
- 4. Spectators and/or guests that are not District residents shall not be present during swim practices.
- 5. Swim Team is responsible for ensuring that Swim Team members, visiting teams, guests and spectators, as applicable, abide by all District rules and policies, which may be amended from time to time in the District's sole discretion.
- 6. No Swim Team practices may be held on weekends or on days or times that the family pool is closed UNLESS the practices are held prior to facility opening to the public, or otherwise as permitted by the District. On those days, practice will end by 11:00 am and the Swim Team shall be responsible straightening any chairs, disposing of trash in trash receptacles and general clean-up after each practice, returning the Aquatic Facilities to the same condition as before the practice started. Other restrictions may apply during a public health emergency, such as the an endemic or a pandemic, or as otherwise required by the District.
- 7. Except with the prior approval of the District, no Swim Team competitions may be held on weekends or on days that the family pool is closed, unless otherwise as permitted by the District. Swim Team shall be responsible for straightening any chairs, disposing of trash in trash receptacles and general clean-up after each meet, returning the Aquatic Facilities to the same condition as before the meet started. Other restrictions may apply during a public health emergency, such as an endemic or a pandemic, or as otherwise required by the District.
- 8. No outside vendors will be allowed to sell food at any time.
- 9. Swim Team practices may use all but one lane, which will remain reserved for District residents.

- 10. Swim Team roster must be provided to the District 15 days prior to practices beginning or as soon as practicable. Roster must include all coaching staff.
- 11. The District reserves the right to retain a security guard or guards for the swim meets at Swim Team's expense if the District, in its sole and unrestricted discretion, deems it desirable.
- 12. Swim Team shall be responsible for automobile parking on swim meet days. Swim meets are expected to surpass the District's parking lot capacity, and the Swim Team shall have volunteers available to manage such overflow parking. Swim Team Members, visiting teams or spectators are prohibited from parking on private property.
- 13. The Agreement with the District, the School Board and the Swim Team must be signed and provided to the District 15 days prior to practices beginning or as soon as practicable.
- 14. Proof of insurance must be provided to the District prior to practices beginning or as soon as practicable.

EXHIBIT C

WAIVER OF LIABILITY AND HOLD HARMLESS AGREEMENT

("ACKNOWLEDGEMENT AND RELEASE")

I
parties, and that the District makes no representations concerning the qualifications or ability of any such third parties to conduct, teach, or lead the Activities.
On behalf of Participant, I acknowledge that Participant willfully and voluntarily assumes and accepts sole responsibility for all risks related to participation in the Activities, including, but not limited to, the risks mentioned above, damage to, loss or theft of real or personal property, or other loss or harm of any kind or nature. I acknowledge on behalf of Participant that he or she is voluntarily participating in the Activities with knowledge of the dangers involved, and Participant agrees to assume and accept sole responsibility for Participant's safety and for any and all harm that may occur.
I acknowledge on behalf of Participant that the District recommends that the Participant consult a physician prior to engaging in the Activities and that Participant has either had a physical examination and been given a physician's approval to participate in the Activities or otherwise has elected to participate in the Activities; therefore, Participant assumes all risk and responsibility for participation in the Activities.
I further acknowledge and agree that participating in the Activities may increase the Participant's exposure to the COVID-10 virus, or other contagions. I acknowledge that the participant voluntarily assumes all risks associated with such exposure and resulting illness.
I agree that by participating in the Activities, I will fully comply with all of District's rules, policies and orders, which may be amended form time to time, or face ejection from the Facilities.
By signing this Acknowledgment and Release, I also hereby release the District and its Supervisors, officers, staff, employees, agents, assigns and volunteers ("Released Parties") from and against any and all claims, demands, actions, complaints, suits or other forms of liability that any of them may sustain arising out of or related to, wholly or in part by, my or my child(ren)'s (a) participation in the Activities, (b) failure to comply with the measures imposed by the Clay County School Board, the Swim Team or the District, (c) failure to comply with local, state, and federal laws and policies, procedures, effective guidance regarding COVID-19, and the District amenity rules and policies; or (d) any damage, injury, or illness caused by me or my child(ren) (together, the "Released Claims").
I also agree to indemnify and hold harmless the Released Parties from the Released Claims, including any and all related costs, attorneys' fees, liabilities, settlements, and/or judgments. I confirm that I have carefully read this Acknowledgement and Release, fully understand the above conditions, and agree to its terms knowingly and voluntarily. I also confirm that I am the parent or legal guardian of the child(ren) named below and that I am 18 years of age or older.
IN WITNESS WHEREOF, I have signed this Acknowledgement and Release on this day of, 2022.
SIGNATURE:
NAME:
NAMES OF MINOR CHILD(REN):



C.

NOTICE OF MEETINGS SOUTH VILLAGE COMMUNITY DEVELOPMENT DISTRICT

The Board of Supervisors of the South Village Community Development District will hold their regularly scheduled public meetings for Fiscal Year 2023 at 6:30 PM at the Eagle Landing Residents Club, 3975 Eagle Landing Parkway, Orange Park, Florida 32065 on the first Tuesday of the following months or otherwise noted:

October 4, 2022

November 1, 2022

December 6, 2022

January 3, 2023

February 7, 2023

March 7, 2023

April 4, 2023

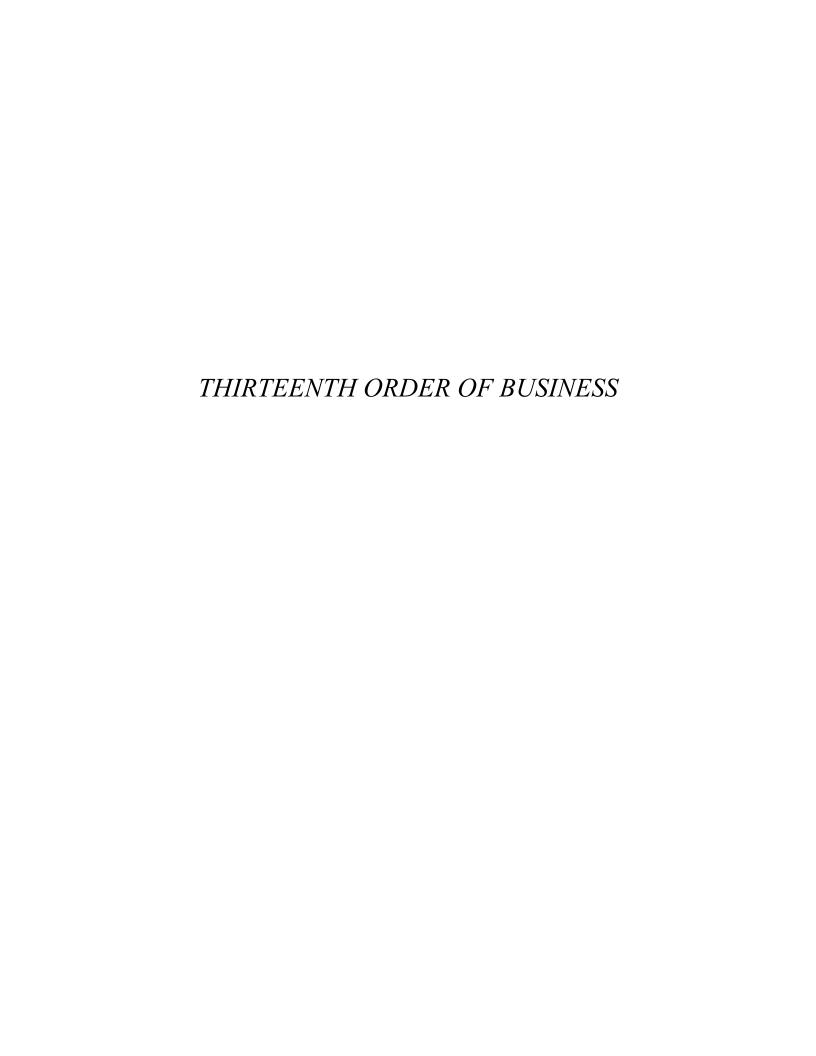
May 2, 2023

June 6, 2023

July 11, 2023 (second Tuesday)

August 8, 2023 (second Tuesday)

September 5, 2023



A.

COMMUNITY DEVELOPMENT DISTRICT

COMBINED BALANCE SHEET

June 30, 2022

Governmental Fund Types

	<u>307611</u>	Dabt		
	General	Debt Service	Capital Projects	Totals
			110,000	
ASSETS:				
Cash	\$495,546			\$495,546
Investments:				
State Board	\$150,014			\$150,014
Series 2016 A1/A2				
Reserve A1		\$534,845		\$534,845
Reserve A2		\$198,463		\$198,463
Revenue A1/A2		\$322,115		\$322,115
Prepayment A1		\$776		\$776
Prepayment A2		\$0		\$0
Construction			\$9,837	\$9,837
<u>Series 2016 A3</u>				
Reserve A3		\$140,715		\$140,715
Revenue A3		\$126,969		\$126,969
Prepayment A3		\$29,271		\$29,271
Dreamfinders Acquisition			\$64	\$64
Dreamfinders Supp. Constr.			\$570,478	\$570,478
Series 2019A/B			*****	4515,115
Reserve A		\$56,626		\$56,626
Revenue A		\$91,415		\$91,415
Interest B		\$2,031		\$2,031
Prepayment B		\$64,629	 ¢400	\$64,629
Acquisition & Construction	 ¢o		\$400	\$400
Due from Golf/Rec	\$0			\$0 \$7,282
Due from General		\$7,283		\$7,283
TOTAL ASSETS	\$645,561	\$1,575,138	\$580,779	\$2,801,477
LIABILITIES:				
Accounts Payable	\$35,575			\$35,575
Due to Other Funds	\$25,010			\$25,010
FUND BALANCES:				
Restricted for Debt Service		\$1,575,138		\$1,575,138
Restricted for Capital Projects		Ψ1,010,100	\$580,779	\$580,779
Unassigned	\$584,976			\$584,976
TOTAL LIABILITIES &			фгоо 77 0	#0.004.477
FUND BALANCES	\$645,561	\$1,575,138	\$580,779	\$2,801,477

COMMUNITY DEVELOPMENT DISTRICT GENERAL FUND

Statement of Revenues, Expenditures and Changes in Fund Balance For the Period Ended June 30, 2022

	For the Period Er			
DESCRIPTION	ADOPTED BUDGET	PRORATED BUDGET THRU 06/30/22	ACTUAL THRU 06/30/22	VARIANCE
REVENUES:				
Maintenance Assessments - Tax Collector	\$700,885	\$700,885	\$703,676	\$2,791
Interest Income	\$0	\$0	\$454	\$454
TOTAL REVENUES	\$700,885	\$700,885	\$704,131	\$3,246
EXPENDITURES:				
ADMINISTRATIVE:				
Supervisor Fees	\$14,000	\$10,500	\$7,200	\$3,300
FICA Taxes	\$1,071	\$803	\$551	\$252
Engineering Fees	\$15,000	\$11,250	\$8,141	\$3,109
Arbitrage	\$1,800	\$0	\$0	\$0
Dissemination Agent	\$8,500	\$6,375	\$6,375	\$0
Assessment Roll	\$5,300	\$5,300	\$5,300	\$0
Attorney Fees	\$40,000	\$30,000	\$11,287	\$18,713
Annual Audit	\$7,250	\$0	\$0	\$0
Trustee Fees	\$17,000	\$4,541	\$4,541	\$0
Management Fees	\$52,000	\$39,000	\$39,000	\$0
Computer Time	\$1,000	\$750	\$750	\$0
Telephone	\$1,500	\$1,125	\$838	\$287
Postage	\$1,000	\$750	\$624	\$126
Printing & Binding	\$2,000	\$1,500	\$408	\$1,092
Insurance	\$17,620	\$17,620	\$17,369	\$251
Legal Advertising	\$4,000	\$3,000	\$309	\$2,691
Other Current Charges	\$3,500	\$2,625	\$2,110	\$515
Office Supplies	\$100	\$75	\$1	\$74
Dues, Licenses, Subscriptions	\$175	\$175	\$175	\$0
Contingency	\$500	\$375	\$0	\$375
TOTAL ADMINISTRATIVE	\$193,316	\$135,764	\$104,978	\$30,786
COMMUNITY APPEARANCE				
Security	\$40,000	\$30,000	\$29,325	\$675
Utilities	\$85,000	\$63,750	\$56,083	\$7,667
Interlocal Agreement - MVCDD	\$36,000	\$32,761	\$32,761	\$0
Facility & Grounds Maintenance (Labor)	\$20,000	\$15,000	\$0	\$15,000
Landscape - Contract	\$171,069	\$128,302	\$119,289	\$9,013
Landscape - Contingency	\$20,000	\$15,000	\$10,669	\$4,331
Landscape - Irrigation Repairs	\$10,500	\$7,875	\$4,775	\$3,100
Phase 5&6 Maintenance	\$60,000	\$45,000	\$51,881	(\$6,881)
Miscellaneous - Direct Cost	\$10,000	\$7,500	\$2,335	\$5,165
Lake - Contract	\$35,000	\$26,250	\$25,758	\$492
Cottage Lots - Expenses	\$20,000	\$0	\$0	\$0
TOTAL COMMUNITY APPEARANCE	\$507,569	\$371,438	\$332,876	\$38,562
TOTAL EXPENDITURES	\$700,885	\$507,202	\$437,854	\$69,348
	+.00,000		Ţ . J . j J J	+ 00,0 10

COMMUNITY DEVELOPMENT DISTRICT GENERAL FUND

Statement of Revenues, Expenditures and Changes in Fund Balance For the Period Ended June 30, 2022

DESCRIPTION	ADOPTED BUDGET	PRORATED BUDGET THRU 06/30/22	ACTUAL THRU 06/30/22	VARIANCE
Excess (deficiency) of revenues over (under) expenditures	<u>\$0</u>	\$193,683	\$266,276	\$72,593
OTHER FINANCING SOURCES/(USES):				
Interfund Transfer Out - Rec Fund Interfund Transfer Out - Golf Fund	\$0 \$0	\$0 \$0	\$0 \$0	\$0 \$0
OTHER FINANCING SOURCES/(USES):	\$0	\$0	\$0	\$0
NET CHANGE IN FUND BALANCE	\$0	\$193,683	\$266,276	\$72,593
FUND BALANCE - Beginning	\$0		\$318,699	
FUND BALANCE - Ending	\$0		\$584,976	

COMMUNITY DEVELOPMENT DISTRICT DEBT SERVICE FUND

Series 2016A1/A2 Special Assessment Revenue and Refunding Bonds Statement of Revenues, Expenditures and Changes in Fund Balance

For the Period Ended June 30, 2022

DESCRIPTION	ADOPTED BUDGET	PRORATED BUDGET THRU 06/30/22	ACTUAL THRU 06/30/22	VARIANCE		
REVENUES:						
Assessments - Tax Collector	\$1,478,744	\$1,478,744	\$1,469,112	(\$9,632)		
Assessments - Direct	\$24,874	\$0	\$0	\$0		
Prepayments	\$0	\$0	\$0	\$0		
Interest Income	\$0	\$0	\$321	\$321		
TOTAL REVENUES	\$1,503,618	\$1,478,744	\$1,469,433	(\$9,311)		
EXPENDITURES:						
Series 2016 A-1 Refunding Bonds						
Interest Expense - 11/1	\$174,969	\$174,969	\$170,738	\$4,231		
Special Call - 11/1	\$0	\$0	\$25,000	(\$25,000)		
Interest Expense - 5/1	\$174,969	\$170,285	\$170,285	\$0		
Principal Expense - 5/1	\$620,000	\$620,000	\$620,000	\$0		
Series 2016 A-1 Revenue Bonds						
Interest Expense - 11/1	\$57,281	\$57,281	\$57,281	\$0		
Interest Expense - 5/1	\$57,281	\$57,281	\$57,281	\$0		
Series 2016 A-2 Refunding Bonds						
Interest Expense - 11/1	\$87,309	\$87,309	\$85,303	\$2,006		
Special Call - 11/1	\$0	\$0	\$10,000	(\$10,000)		
Principal Expense - 5/1	\$190,000	\$185,000	\$185,000	\$0		
Interest Expense - 5/1	\$87,309	\$87,309	\$85,059	\$2,250		
Special Call - 5/1	\$0	\$0	\$70,000	(\$70,000)		
Series 2016 A-2 Revenue Bonds						
Interest Expense - 11/1	\$20,750	\$20,750	\$20,750	\$0		
Interest Expense - 5/1	\$20,750	\$20,750	\$20,750	\$0		
TOTAL EXPENDITURES	\$1,490,619	\$1,480,934	\$1,577,447	(\$96,513)		
Excess (deficiency) of revenues						
over (under) expenditures	\$12,999	(\$2,190)	(\$108,013)	(\$105,823)		
OTHER FINANCING SOURCES/(USES):						
FUND BALANCE - Beginning	\$403,135		\$1,169,603			
FUND BALANCE - Ending	\$416,134		\$1,061,589			

COMMUNITY DEVELOPMENT DISTRICT DEBT SERVICE FUND

Series 2016A3 Special Assessment Revenue and Refunding Bonds Statement of Revenues, Expenditures and Changes in Fund Balance

For the Period Ended June 30, 2022

DESCRIPTION	ADOPTED BUDGET	PRORATED THRU 06/30/22	ACTUAL THRU 06/30/22	VARIANCE
REVENUES:				
Assessments - Tax Collector 2016A-3	\$332,233	\$332,233	\$292,582	(\$39,652)
Assessments - Prepayments	\$0	\$0	\$140,502	\$140,502
Interest Income	\$0	\$0	\$89	\$89
TOTAL REVENUES	\$332,233	\$332,233	\$433,173	\$100,940
EXPENDITURES:				
Series 2016 A-3 Refunding Bonds				
Interest Expense - 11/1	\$53,963	\$53,963	\$51,188	\$2,775
Special Call - 11/1	\$0	\$0	\$40,000	(\$40,000)
Interest Expense - 2/1	\$0	\$0	\$663	(\$663)
Special Call - 2/1	\$0	\$0	\$45,000	(\$45,000)
Interest Expense - 5/1	\$53,963	\$53,963	\$48,700	\$5,263
Principal Expense - 5/1 Special Call - 5/1	\$90,000 \$0	\$90,000 \$0	\$90,000 \$90,000	\$0 (\$90,000)
Sorice 2016 A 2 Devenue Bondo				
Series 2016 A-3 Revenue Bonds Interest Expense - 11/1	\$53,500	\$53,500	\$53,500	\$0
Interest Expense - 5/1	\$53,500	\$53,500	\$53,500	\$0
TOTAL EXPENDITURES	\$304,925	\$304,925	\$472,550	(\$167,625)
Excess (deficiency) of revenues				
over (under) expenditures	\$27,308	\$27,308	(\$39,377)	(\$66,685)
OTHER FINANCING SOURCES/(USES):				
FUND BALANCE - Beginning	\$239,601		\$337,406	
FUND BALANCE - Ending	\$266,909		\$298,029	

COMMUNITY DEVELOPMENT DISTRICT DEBT SERVICE FUND

Series 2019A/B Capital Improvement Revenue Bonds Statement of Revenues, Expenditures and Changes in Fund Balance

For the Period Ended June 30, 2022

DESCRIPTION	ADOPTED BUDGET	PRORATED THRU 06/30/22	ACTUAL THRU 06/30/22	VARIANCE		
REVENUES:						
Assessments - Tax Collector (A)	\$223,713	\$223,713	\$222,672	(\$1,041)		
Assessments - Direct (B)	\$81,200	\$0	\$0	\$0		
Prepayments	\$0 \$0	\$0 \$0	\$452,793	\$452,793		
Interest Income	\$0	\$0	\$58	\$58		
TOTAL REVENUES	\$304,913	\$223,713	\$675,523	\$451,810		
EXPENDITURES:						
Series 2019A						
Interest Expense - 11/1	\$85,684	\$85,684	\$85,684	\$0		
Interest Expense - 5/1	\$85,684	\$85,684	\$85,684	\$0 \$0		
Principal Expense - 5/1	\$50,000	\$50,000	\$50,000	\$0		
Series 2019B	400.500	***	* 40 = 00	4. 7. 0		
Interest Expense - 11/1	\$23,520	\$23,520	\$18,760	\$4,760		
Principal Expense - 11/1	\$0 \$0	\$0 \$0	\$165,000	(\$165,000)		
Interest Expense - 2/1 Principal Expense - 2/1	\$0 \$0	\$0 \$0	\$2,660 \$190,000	(\$2,660) (\$190,000)		
Interest Expense - 5/1	\$23,520	\$8,820	\$8,820	(\$190,000)		
Principal Expense - 5/1	\$25,520	\$0,020 \$0	\$210,000	(\$210,000)		
т ппораг Ехрепзе - 3/1			Ψ210,000			
TOTAL EXPENDITURES	\$268,408	\$253,708	\$816,608	(\$562,900)		
Excess (deficiency) of revenues						
over (under) expenditures	\$36,506	(\$29,995)	(\$141,085)	(\$111,090)		
OTHER FINANCING SOURCES/(USES):						
Interfund Transfer In/(Out)	\$0	\$0	\$0	\$0		
OTHER FINANCING						
SOURCES/(USES):	\$0	\$0	\$0	\$0		
				_		
NET CHANGE IN FUND BALANCE	\$36,506	(\$29,995)	(\$141,085)	(\$111,090)		
FUND BALANCE - Beginning	\$247,857		\$356,604			
FUND BALANCE - Ending	\$284,363		\$215,519			

COMMUNITY DEVELOPMENT DISTRICT CAPITAL PROJECTS FUND

Series 2016A1/A2 Special Assessment Revenue and Refunding Bonds Statement of Revenues, Expenditures and Changes in Fund Balance For the Period Ended June 30, 2022

DESCRIPTION	ADOPTED BUDGET	PRORATED THRU 06/30/22	ACTUAL THRU 06/30/22	VARIANCE
REVENUES:				
Interest Income	\$0	\$0	\$3	\$3
TOTAL REVENUES	\$0	\$0	\$3	\$3
EXPENDITURES:				
Capital Outlay	\$0	\$0	\$0	\$0
TOTAL EXPENDITURES	\$0	\$0	\$0	\$0
Excess (deficiency) of revenues over (under) expenditures	\$0	\$0	\$3	\$3
NET CHANGE IN FUND BALANCE	\$0	\$0	\$3	\$3
FUND BALANCE - Beginning	\$0		\$9,835	
FUND BALANCE - Ending	\$0		\$9,837	

COMMUNITY DEVELOPMENT DISTRICT CAPITAL PROJECTS FUND

Series 2016A3 Special Assessment Revenue and Refunding Bonds Statement of Revenues, Expenditures and Changes in Fund Balance For the Period Ended June 30, 2022

DESCRIPTION	ADOPTED BUDGET	PRORATED THRU 06/30/22	ACTUAL THRU 06/30/22	VARIANCE	
REVENUES:					
Interest Income Capital Assessments	\$0 \$0	\$0 \$0	\$165 \$0	\$165 \$0	
TOTAL REVENUES	\$0	\$0	\$165	\$165	
EXPENDITURES:					
Capital Outlay Cost of Issuance	\$0 \$0	\$0 \$0	\$0 \$0	\$0 \$0	
TOTAL EXPENDITURES	\$0	\$0	\$0	\$0	
Excess (deficiency) of revenues over (under) expenditures	\$0_	\$0	\$165	\$165	
NET CHANGE IN FUND BALANCE	\$0	\$0	\$165	\$165	
FUND BALANCE - Beginning	\$0		\$570,376		
FUND BALANCE - Ending	\$0		\$570,541		

COMMUNITY DEVELOPMENT DISTRICT CAPITAL PROJECTS FUND

Series 2019A/B Capital Improvement Revenue Bonds Statement of Revenues, Expenditures and Changes in Fund Balance For the Period Ended June 30, 2022

DESCRIPTION	ADOPTED BUDGET	PRORATED THRU 06/30/22	ACTUAL THRU 06/30/22	VARIANCE	
REVENUES:					
Interest Income	\$0	\$0	\$1	\$1	
TOTAL REVENUES	\$0	\$0	\$1	\$1	
EXPENDITURES:					
Capital Outlay	\$0	\$0	\$7,558	(\$7,558)	
TOTAL EXPENDITURES	\$0	\$0	\$7,558	(\$7,558)	
Excess (deficiency) of revenues over (under) expenditures	\$0	\$0	(\$7,557)	(\$7,557)	
OTHER FINANCING SOURCES/(USES):					
Developer Contributions	\$0	\$0	\$0	\$0	
OTHER FINANCING SOURCES/(USES):	\$0	\$0	\$0	\$0	
NET CHANGE IN FUND BALANCE	\$0	\$0	(\$7,557)	(\$7,557)	
FUND BALANCE - Beginning	\$0		\$7,957		
FUND BALANCE - Ending	\$0		\$400		

SOUTH VILLAGE COMMUNITY DEVELOPMENT DISTRICT

Bond Issue: Series 2016A1/A2/A3 Capital Improvement Revenue and Refunding Bonds

Original Issue Amount: \$28,085,000

Interest Rate: 2-5%

Maturity Date: May 1, 2046

Bonds outstanding - 6/23/16	\$28,085,000	\$17,075,000	\$5,480,000	\$5,530,000
Less: 11/1/16 A1	(\$30,000)	(\$30,000)		
11/1/16 A2	(\$10,000)	(4-0-00)	(\$10,000)	
5/1/17 A1	(\$595,000)	(\$595,000)	(0.4.0.5.0.0.0.)	
5/1/17 A2	(\$165,000)		(\$165,000)	(0400 000)
5/1/17 A3	(\$100,000)	(0.4.0.000)		(\$100,000)
11/1/17 A1	(\$10,000)	(\$10,000)	(A.E. 0.00)	
11/1/17 A2	(\$5,000)		(\$5,000)	(ΦΕΕ 000)
11/1/17 A3	(\$55,000)	(\$000,000)		(\$55,000)
5/1/18 A1	(\$600,000)	(\$600,000)	(\$005.000)	
5/1/18 A2	(\$205,000)		(\$205,000)	(0.4.0.0.0.0.0.0.0.0.0.0.0.0.0.0.0.0.0.0
5/1/18 A3	(\$190,000)			(\$190,000)
8/1/18 A3	(\$35,000)	(0.5.000)		(\$35,000)
11/1/18 A1	(\$25,000)	(\$25,000)	(0.40.000)	
11/1/18 A2	(\$10,000)		(\$10,000)	(0455,000)
11/1/18 A3	(\$155,000)			(\$155,000)
2/1/19 A3	(\$40,000)	(4055.000)		(\$40,000)
5/1/19 A1	(\$655,000)	(\$655,000)	(0.4.0.0.0.0.0.)	
5/1/19 A2	(\$190,000)		(\$190,000)	(0.475.000)
5/1/19 A3	(\$175,000)			(\$175,000)
8/1/19 A3	(\$65,000)	(0.4.0.000)		(\$65,000)
11/1/19 A1	(\$10,000)	(\$10,000)		
11/1/19 A2	(\$5,000)		(\$5,000)	
11/1/19 A3	(\$100,000)			(\$100,000)
2/1/20 A3	(\$45,000)			(\$45,000)
5/1/20 A1	(\$630,000)	(\$630,000)		
5/1/20 A2	(\$180,000)		(\$180,000)	
5/1/20 A3	(\$130,000)			(\$130,000)
8/1/20 A3	(\$30,000)			(\$30,000)
11/1/20 A1	(\$15,000)	(\$15,000)		,
11/1/20 A2	(\$5,000)	,	(\$5,000)	
11/1/20 A3	(\$130,000)		(, , ,	(\$130,000)
2/1/21 A3	(\$110,000)			(\$110,000)
5/1/21 A1	(\$865,000)	(\$865,000)		(, , , ,
5/1/21 A2	(\$265,000)	,	(\$265,000)	
5/1/21 A3	(\$180,000)		(, , ,	(\$180,000)
8/1/21 A3	(\$95,000)			(\$95,000)
11/1/21 A1	(\$25,000)	(\$25,000)		(+ - 0,000)
11/1/21 A2	(\$10,000)	(420,000)	(\$10,000)	
11/1/21 A2	(\$40,000)		(ψ 10,000)	(\$40,000)
2/1/22 A3	(\$45,000)	(0000000)		(\$45,000)
5/1/22 A1	(\$620,000)	(\$620,000)	(0.05= 0.05)	
5/1/22 A2	(\$255,000)		(\$255,000)	
5/1/22 A3	(\$180,000)			(\$180,000)
		1		\$3,630,000

Bond Issue: Series 2019A/B Capital Improvement Revenue Bonds

Original Issue Amount: \$4,955,000

Interest Rate: 4.75-5.6% Maturity Date: May 1, 2049

Reserve Fund Requirement: 25% of MADS

				Α	В
Bonds outstar	nding - 2/28/1	9	\$4,955,000	\$3,255,000	\$1,700,000
Less:	11/1/19	В	(\$60,000)		(\$60,000)
	2/1/20	В	(\$190,000)		(\$190,000)
	5/1/20	Α	(\$45,000)	(\$45,000)	
	8/1/20	В	(\$190,000)		(\$190,000)
	11/1/20	В	(\$125,000)		(\$125,000)
	2/1/21	В	(\$145,000)		(\$145,000)
	5/1/21	Α	(\$45,000)	(\$45,000)	
	5/1/21	В	(\$150,000)		(\$150,000)
	8/1/21	В	(\$170,000)		(\$170,000)
	11/1/21	В	(\$165,000)		(\$165,000)
	2/1/22	В	(\$190,000)		(\$190,000)
Current Bonds	s Outstanding	:	\$3,480,000	\$3,165,000	\$315,000

South Village Community Development District General Fund - Income Statement By Month For the Year Ending September 30, 2022

Part		Adopted Budget	Oct	Nov.	Dec.	Jan.	Feb	Mar	Apr	May	Jun	Jul	Aug	Sep	Total
Maniferinarion Successments - CP Real Sil	REVENUES:														_
Total Net Recovery Section Sec	Maintenance Assessments - On Roll	\$700,885	\$0	\$65,366	\$562,225	\$36,055	\$9,878	\$8,833	\$8,166	\$4,540	\$8,613	\$0	\$0	\$0	\$703,676
Part	Maintenance Assessments - Off Roll													\$0	
Comment Comm	Miscellaneous Income	\$0	\$27	\$20	\$16	\$18	\$18	\$37	\$56	\$108	\$154	\$0	\$0	\$0	\$454
Superior Fee S14,000 \$80,00 \$80	Total Net Revenues	\$700,885	\$27	\$65,386	\$562,241	\$36,073	\$9,896	\$8,870	\$8,222	\$4,648	\$8,767	\$0	\$0	\$0	\$704,131
Supering Free \$14,000 \$600 \$800 \$800 \$800 \$800 \$800 \$800 \$800 \$800 \$800 \$0 0 \$0 0 \$0 0 \$7.000 \$	EXPENDITURES:														
Final Fina	ADMINISTRATIVE:														
Engineering Fleens															
Maining Si 1800 S0 S0 S0 S0 S0 S0 S0															
Dissemination Agenet \$8,500 \$708 \$70															
Assessment Rofi															
Alloney Frees															
Manual Audel															
Transpace \$17,000 \$0															
Computer Time											\$4,041				
Peliphone	Management Fees	\$52,000	\$4,333	\$4,333	\$4,333	\$4,333	\$4,333	\$4,333	\$4,333	\$4,333	\$4,333	\$0	\$0	\$0	\$39,000
Postage S1,000 S29 S82 S9 S29 S15 S102 S76 S88 S199 S0 S0 S0 S24 S25 S16 S101 S25 S15 S11 S0 S0 S0 S0 S0 S0 S	Computer Time	\$1,000	\$83	\$83	\$83	\$83	\$83	\$83	\$83	\$83	\$83	\$0	\$0	\$0	\$750
Printing & Bindring \$12,000 \$90 \$43 \$3 \$52 \$51 \$94 \$29 \$515 \$31 \$0 \$0 \$0 \$40 \$17,369 \$17,369 \$18,400 \$18,400 \$0 \$22 \$97 \$96 \$31 \$0 \$0 \$0 \$50 \$50 \$0 \$0	Telephone														
Insurance															
Logal Advertising \$4,000 \$0 \$22 \$97 \$96 \$31 \$0 \$0 \$63 \$0 \$0 \$0 \$0 \$0 \$0 \$0 \$															
Other Current Charges \$3,500 \$562 \$99 \$122 \$0 \$30 \$280 \$85 \$591 \$351 \$0 \$0 \$0 \$0 \$0 \$5															
Diffice Supplies Since S															
Display					,										
Contingency Soo So So So So So So															
COMMUNITY APPEARANCE		•													
Utilities \$85,000 \$4,444 \$4,887 \$5,544 \$7,906 \$5,307 \$9,200 \$8,752 \$8,134 \$1,909 \$0 \$0 \$0 \$0 \$50 \$50 \$56,083 \$10,1000 \$36,000 \$0 \$0 \$0 \$0 \$0 \$0 \$0	Total Administrative	\$193,316	\$30,143	\$8,328	\$6,435	\$7,942	\$8,483	\$9,234	\$8,083	\$9,964	\$16,365	\$0	\$0	\$0	\$104,978
Interfund Algreement - MVCDD	COMMUNITY APPEARANCE														
Facility & Grounds Maintenance (Labor) \$20,000 \$0 \$0 \$0 \$0 \$0 \$0 \$0	Utilities	\$85,000	\$4,444	\$4,887	\$5,544	\$7,906	\$5,307	\$9,200	\$8,752	\$8,134	\$1,909	\$0	\$0	\$0	\$56,083
Landscape - Contract \$171,089 \$12,960 \$14,060 \$14,072 \$14,072 \$14,072 \$14,072 \$14,072 \$12,000 \$12,000 \$12,000 \$12,000 </td <td></td>															
Landscape - Contingency \$20,000 \$4,794 \$0 \$3,350 \$0 \$0 \$0 \$0 \$2,525 \$0 \$0 \$0 \$10,669 \$10,669 \$10,600 \$0 \$10,000 \$0 \$1,000 \$0 \$1,000 \$0 \$4,794 \$0 \$33,350 \$0 \$0 \$0 \$0 \$0 \$0,000 \$0 \$1,200 \$0 \$0 \$0 \$0 \$4,775 \$1,000 \$0 \$0 \$4,775 \$1,000 \$0 \$0 \$1,000 \$0 \$0 \$0 \$0,000 \$0 \$0 \$0 \$0 \$0,000 \$0 \$0 \$0 \$0 \$0 \$0,000 \$0 \$0 \$0 \$0 \$0 \$0,000 \$0 \$0 \$0 \$0 \$0 \$0 \$0 \$0 \$0 \$0 \$0 \$0	•														
Landscape - Irrigation Repairs \$10,500 \$0 \$400 \$675 \$375 \$1,225 \$0 \$900 \$0 \$1,200 \$0 \$0 \$0 \$0 \$4,775 Lake - Contract \$35,000 \$0 \$0 \$8,856 \$2,862 \$2,862 \$2,862 \$2,862 \$2,862 \$2,862 \$0 \$0 \$0 \$25,758 Phase \$586 Maintenance \$60,000 \$5,93 \$6,034 \$6,008 \$1,042 \$10,308 \$5,759 \$6,211 \$3,528 \$6,998 \$0 \$0 \$0 \$0 \$25,758 Miscellaneous - Direct Cost \$10,000 \$0 \$0 \$0 \$0 \$0 \$0 \$0 \$0 \$0 \$0 \$0 \$0															
Lake - Contract \$35,000 \$0 \$0 \$8,586 \$2,862 \$2,862 \$2,862 \$2,862 \$2,862 \$2,862 \$2,862 \$0 \$0 \$0 \$0 \$25,758 \$1,942 \$1,949 \$1,942 \$1,949 \$1,942 \$1,949 \$	· · · · · · · · · · · · · · · · · · ·														
Phase 586 Maintenance															
Miscellaneous - Direct Cost \$10,000 \$0 \$0 \$0 \$0 \$0 \$0 \$0															
Security Cottage Lots - Expenses \$40,000 \$3,105 \$3,795 \$3,968 \$3,105 \$0 \$0 \$0 \$0 \$0 \$0 \$0															
Cottage Lots - Expenses \$20,000 \$332,876 TOTAL EXPENDITURES \$700,885 \$61,439 \$36,405 \$47,526 \$68,953 \$43,905 \$43,591 \$42,528 \$43,325 \$50,183 \$0 \$0 \$0 \$437,854 OTHER SOURCES/(USES): Interfund Transfer Out - RF Interfund Transfer Out - GC \$0 <td></td>															
TOTAL EXPENDITURES \$700,885 \$61,439 \$36,405 \$47,526 \$68,953 \$43,905 \$43,591 \$42,528 \$43,325 \$50,183 \$0 \$0 \$0 \$437,854 \$0 \$0 \$0 \$0 \$0 \$0 \$0 \$0 \$0 \$0 \$0 \$0 \$0															
OTHER SOURCES/(USES): Interfund Transfer Out - RF \$0	Total Community Appearance	\$507,569	\$31,296	\$28,076	\$41,090	\$61,011	\$35,422	\$34,357	\$34,445	\$33,361	\$33,818	\$0	\$0	\$0	\$332,876
Interfund Transfer Out - RF \$0 \$0 \$0 \$0 \$0 \$0 \$0 \$0 \$0 \$0 \$0 \$0 \$0	TOTAL EXPENDITURES	\$700,885	\$61,439	\$36,405	\$47,526	\$68,953	\$43,905	\$43,591	\$42,528	\$43,325	\$50,183	\$0	\$0	\$0	\$437,854
Interfund Transfer Out - GC \$0 <t< td=""><td>OTHER SOURCES/(USES):</td><td></td><td></td><td></td><td></td><td></td><td></td><td></td><td></td><td></td><td></td><td></td><td></td><td></td><td></td></t<>	OTHER SOURCES/(USES):														
TOTAL OTHER \$0															
Excess (deficiency) of revenues								•					*		
		***	•	**					***		• •	• •			
	` ,,	\$0	(\$61,412)	\$28,982	\$514,716	(\$32,880)	(\$34,009)	(\$34,720)	(\$34,306)	(\$38,677)	(\$41,416)	\$0	\$0	\$0	\$266,277

South Village

Community Development District Series 2016 A3 Special Assessment Bonds

Opening Balance	e in Construction Account Series 2016 A3	\$2,208,094.98
Source of Funds	: Interest Earned Trans to/from Debt Service Prepayments	\$22,085.04 (\$6,526.50) \$1,430,000.00
Use of Funds:	•	
Disbursements:	Roads	(\$260,064.33)
	Stormwater	(\$580,488.99)
	Water	(\$359,324.04)
	Reclaimed Water	(\$279,230.72)
	Sewer	(\$291,937.46)
	General Conditions/Erosion/Earthrwork	(\$1,173,308.62)
	Contingency	(\$55,881.97)
	Cost of Issuance	(\$82,875.93)
Adjusted Balan	ce in Construction Account at June 30, 2022	\$570,541.46

2. Funds Available For Construction at June 30, 2022

Book Balance of Construction Fund at June 30, 2022 \$ 570,541.46

Contracts in place at June 30, 2022

Construction Funds available at June 30, 2022 \$ 570,541.46

3. Investments -U.S. Bank

June 30, 2022TypeYieldDueMaturityPrincipalConstruction Fund:Overnight0.01%\$570,541.45

ADJ: Outstanding Requisitions Series 2016 A3 \$ - Balance \$ 570,541.45

South Village

Community Development District Series 2016 A3 Special Assessment Bonds

Opening Balance	\$2,208,094.98	
Source of Funds:	: Interest Earned Trans to/from Debt Service Prepayments	\$22,085.04 (\$6,526.50) \$1,430,000.00
Use of Funds:	,	. , ,
Disbursements:	Roads	(\$260,064.33)
	Stormwater	(\$580,488.99)
	Water	(\$359,324.04)
	Reclaimed Water	(\$279,230.72)
	Sewer	(\$291,937.46)
	General Conditions/Erosion/Earthrwork	(\$1,173,308.62)
	Contingency	(\$55,881.97)
	Cost of Issuance	(\$82,875.93)
Adjusted Balan	ce in Construction Account at June 30, 2022	\$570,541.46

2. Funds Available For Construction at June 30, 2022

Book Balance of Construction Fund at June 30, 2022 \$ 570,541.46

Contracts in place at June 30, 2022

Construction Funds available at June 30, 2022 \$ 570,541.46

3. Investments -U.S. Bank

June 30, 2022TypeYieldDueMaturityPrincipalConstruction Fund:Overnight0.01%\$570,541.46

ADJ: Outstanding Requisitions Series 2016 A3 \$ - Balance \$ 570,541.46



South Village Community Development District

Tax Collections

Fiscal Year Ending September 30, 2022

								\$	1,083,384.86 1,152,537.09 Debt	\$	392,595.00 417,654.26 Debt	\$	293,949.19 312,711.90 Debt	\$	Debt		700,885.00 745,622.34	\$ 3	283,455.47 301,548.37	\$ \$	949,238.00 1,009,827.66	-	358,000.00 380,851.06		, 285,220.55 ,558,745.27
Date	Gross Tax	С	ommissions/		Interest/		let Amount	3	ervice Fund 2016A-1	5	ervice Fund 2016A-2	5	ervice Fund 2016A-3	5	ervice Fund 2019		General Fund		Capital Reserve		Swim & Tennis		Golf Course		Total (Net)
Received	Received		Discounts		Penalties		Received		25.28%		9.16%		6.86%		5.22%		16.36%		6.61%		22.15%		8.35%		100.00%
11/10/21	\$ 130,357.4		7,857.98			\$	122,499.48	\$	30,970.19	ď	11,222.92	ď	8,402.98	ď	6,395.17	¢	20,035.85	¢.	8,103.00	¢.	27,135.40	ď	10,233.97	¢	122,499.48
	\$ 294.540.3		17,389.99			Ф \$	277.150.32	\$	70.068.85		25,391.42		19,011.42		14,468.83		45,330.34	\$	18.332.73	φ \$	61,392.78		23,153.96		277.150.32
	\$ 3,589,443.8		212,492.68			\$:	3,376,951.21	\$	853,757.18		309,382.95		231,645.50		176.296.17		552,329.67		223,375.97	\$	748,043.27		282,120.49		,376,951.21
	\$ 64,013.8		3,514.21			\$	60,499.65	\$	15,295.46		5,542.74		4,150.04	\$	3,158.43		9,895.24	\$	4,001.88	\$	13,401.54		5,054.32	\$	60,499.65
1/13/22			11,455.78			\$	220,441.76	\$	55,731.85				15,121.43	\$	11,508.32		36,055.16		14,581.61	\$	48,831.02		18,416.36	\$	220,441.76
2/11/22	\$ 62,886.3	2 \$	2,490.35			\$	60,395.97	\$	15,269.24	\$	5,533.24	\$	4,142.92	\$	3,153.02	\$	9,878.28	\$	3,995.03	\$	13,378.58	\$	5,045.66	\$	60,395.97
3/11/22	\$ 55,727.5	\$	1,720.98			\$	54,006.61	\$	13,653.89	\$	4,947.87	\$	3,704.64	\$	2,819.45	\$	8,833.25	\$	3,572.39	\$	11,963.24	\$	4,511.87	\$	54,006.61
4/11/22	\$ 50,945.8	3 \$	1,018.92			\$	49,926.96	\$	12,622.48	\$	4,574.11	\$	3,424.79	\$	2,606.47	\$	8,165.99	\$	3,302.53	\$	11,059.54	\$	4,171.05	\$	49,926.96
5/18/22	\$ 27,497.8	3 \$	566.46	\$	824.92	\$	27,756.34	\$	7,017.33	\$	2,542.93	\$	1,903.98	\$	1,449.04	\$	4,539.79	\$	1,836.01	\$	6,148.43	\$	2,318.85	\$	27,756.34
6/14/22	\$ 35,926.4	1		\$	1,077.76	\$	37,004.20	\$	9,355.36	\$	3,390.18	\$	2,538.34	\$	1,931.83	\$	6,052.36	\$	2,447.73	\$	8,196.96	\$	3,091.44	\$	37,004.20
6/9/22	\$ 15,653.8	7				\$	15,653.87	\$	3,957.59	\$	1,434.15	\$	1,073.79	\$	817.22	\$	2,560.33	\$	1,035.46	\$	3,467.56	\$	1,307.77	\$	15,653.87
TOTALS	\$ 4,558,891.0	1 \$	258,507.35	\$	1,902.68	\$ -	4,302,286.37	\$	1,087,699.42	\$	394,158.50	\$	295,119.84	\$	224,603.96	\$	703,676.26	\$ 2	284,584.33	\$	953,018.32	\$	359,425.73	\$4	,302,286.37
=	\$ 1,481,857.93 100%																								

			Golf Cap					
On Roll:	Rec Fund		Reserve	(Golf Course	2016A-1/2	2016A-3	2019
•		4	413115353	4	413115346	V#154	V#170	V#155
	207.102		207.104		207.103			
24-Nov	\$ 27,135.40	\$	8,103.00	\$	10,233.97	\$ 42,193.11	\$ 8,402.98	\$ 6,395.17
8-Dec	\$ 809,436.05	\$	241,708.70	\$	305,274.45	\$ 95,460.27	\$ 19,011.42	\$ 14,468.83
29-Dec	\$ 13,401.55	\$	4,001.88	\$	5,054.32			
21-Jan						\$ 259,906.18	\$ 250,916.97	\$ 190,962.92
24-Jan	\$ 48,831.02	\$	14,581.61	\$	18,416.36	\$ 1,000,000.00	\$ -	
18-Mar	\$ 25,341.82	\$	7,567.42	\$	9,557.53	\$ 39,404.25	\$ 7,847.57	\$ 5,972.47
14-Apr	\$ 11,059.54	\$	3,302.53	\$	4,171.04	\$ 17,196.59	\$ 3,424.79	\$ 2,606.48
25-May	\$ 6,148.42	\$	1,836.00	\$	2,318.85	\$ 9,560.25	\$ 1,903.98	\$ 1,449.03
28-Jun	\$ 8,196.97	\$	2,447.73	\$	3,091.44	\$ 12,745.54	\$ 2,538.34	\$ 1,931.84
	\$ 949,550.77	\$	283,548.87	\$	358,117.96	\$ 1,476,466.18	\$ 294,046.05	\$ 223,786.75
Bal to Transfer	\$ 3,467.55	\$	1,035.46	\$	1,307.77	\$ 5,391.74	\$ 1,073.79	\$ 817.22

121000248

C.

South Village Community Development District

Summary of Invoices

August 9, 2022

Fund	Date	Check No.s	Amount
General Fund	6/1-6/30	3311-3323	\$ 75,052.01
Total Invoices for A	Approval		\$ 75,052.01

^{**}FedEx invoices are available by request

AP300R YEAR-TO-DATE ACCOUNTS PAYABLE PREPAID/COMPUTER CHECK REGISTER RUN 7/28/22 PAGE 1
*** CHECK DATES 06/01/2022 - 06/30/2022 *** SOUTH VILLAGE CDD - GENERAL

	BANK A	A SOUTH VILLAGE CDD			
CHECK VEND# DATE	INVOICEEXPENSED TO DATE INVOICE YRMO DPT ACCT# SUB	VENDOR NAME SUBCLASS	STATUS	AMOUNT	CHECK AMOUNT #
6/03/22 00029	1/08/21 FY2021 202101 320-57200-46300 FY21 COST SHARE AGMT	0	*	28,476.91	
	MII	DDLE VILLAGE CDD			28,476.91 003311
6/21/22 00045	6/10/22 SSI10615 202205 320-57200-34500		*	295.00	
	SECURITY SVC - 5/1-5/31 6/10/22 SSI10615 202205 320-57200-34500 SECURITY SVC - 5/1-5/31		V	295.00-	
	CLA	AY COUNTY SHERIFF'S OFFICE			.00 003312
6/21/22 00060	5/19/22 2022-225 202205 310-51300-48000 MAY 22 ADVERTISING)	*	33.00	
	5/26/22 2022-225 202205 310-51300-48000 MAY 22 ADVERTISING		*	30.00	
	CLA	AY TODAY NEWSPAPER			63.00 003313
	4/08/22 22 202204 310-51300-49000 AMORT SCH SERIES 2016-2/3		*	500.00	
	DIS	SCLOSURE SERVICES, LLC			500.00 003314
6/21/22 00018	6/01/22 282 202206 310-51300-34000 JUN 22 MGMT FEES)	*	4,333.33	
	6/01/22 282 202206 310-51300-35100 JUN 22 INFO TECH	0	*	83.33	
	6/01/22 282 202206 310-51300-31300 JUN 22 DISSEMINATION	0	*	708.33	
	6/01/22 282 202206 310-51300-51000 JUN 22 OFFICE SUPPLIES	0	*	.30	
	6/01/22 282 202206 310-51300-42000 JUN 22 POSTAGE	0	*	199.40	
	6/01/22 282 202206 310-51300-42500 JUN 22 COPIES)	*	31.20	
	6/01/22 282 202206 310-51300-41000 JUN 22 TELEPHONE	0	*	92.17	
	GON 22 TELEPHONE GOV	VERNMENTAL MANAGEMENT SERVICES			5,448.06 003315
6/21/22 00168	4/05/22 3054490 202204 310-51300-31500 APR 22 ATTORNEY FEES)	*	935.00	
	APR 22 ATTORNEY FEES KUT	FAK ROCK LLP			935.00 003316
6/21/22 00063	6/01/22 659387 202206 320-57200-46800)	*	2,862.00	
	JUN 22 - LAKE CONTRACT THE	E LAKE DOCTORS, INC.			2,862.00 003317
6/21/22 00163	6/07/22 187166 202205 310-51300-31100 MAY 22 - ENGINEER SVCS)	*	205.00	

SVIL SOUTH VILLAGE PPOWERS

AP300R	YEAR-TO-DATE ACC	OUNTS PAYABLE	PREPAID/COMPUTER	CHECK REGISTER	RUN	7/28/22	PAGE	2
*** CHECK DATES 06/01/2022 - 06/30/20)22 *** SOUT	H VILLAGE CDD	- GENERAL					

BANK A SOUTH VILLAGE CDD - GENERAL

	BANI	K A SOUTH VILLAGE CDD		
	INVOICEEXPENSED TO DATE INVOICE YRMO DPT ACCT# SU	VENDOR NAME S B SUBCLASS	TATUS	AMOUNTCHECK AMOUNT #
	6/07/22 187167 202205 310-51300-31 MAY 22 - ENGINEER SVCS	100	* 2,	018.97
		MATTHEWS DESIGN GROUP		2,223.97 003318
6/21/22 00076	5/27/22 17696 202205 320-57200-46 MAY 22 - PHSE 5&6 MAINT		* 3,	528.03
	5/28/22 17658 202205 320-57200-46	200	* 13,	478.21
	MAY 22 - LNDSCPE CONTRACT 5/28/22 17674 202205 320-57200-46. MAY 22 - PHSE 5&6 MAINT	200	* 1,	614.02
	6/03/22 17783 202206 320-57200-46	500	* 1,	200.00
	LNDSCPE CTRLER REPLCMENT 6/06/22 17748 202206 320-57200-46. HANGING/INSTALL PLANTS	100	* 2,	075.00
		TREE AMIGOS OUTDOOR SERVICES		21,895.26 003319
6/30/22 00109	6/08/22 83463 202206 320-57200-46 BACKFLOW TEST / CERTIFIED	000	* 2,	208.00
		BOB'S BACKFLOW & PLUMBING SERVICES		2,208.00 003320
6/30/22 00038	5/01/22 05012022 202205 320-57200-43		* 6,	435.80
	MAY 22 - WATER/SEWER 5/01/22 05012022 202205 320-57200-46 MAY 22 - WATER/SEWER	600	* 1,	408.64
		CLAY COUNTY UTILTITY AUTHORITY		7,844.44 003321
6/30/22 00031	6/01/22 06012022 202206 320-57200-43	000	* 1,	697.95
	6/01/22 06012022 202206 320-57200-46	600	*	447.42
	JUN 22 ELECTRIC	CLAY ELECTRIC COOPERATIVE, INC.		2,145.37 003322
6/30/22 00076	6/23/22 17866 202206 320-57200-46	100	*	450.00
	Q2 FLOWERS	TREE AMIGOS OUTDOOR SERVICES		450.00 003323
		TOTAL FOR BANK A	75,	052.01
		TOTAL FOR REGISTER	75,	052.01

SVIL SOUTH VILLAGE PPOWERS



Clay Today 3513 US Hwy 17 Fleming Island, FL 32003 904-264-3200 310 51°,

INVOICE

Invoice Number: 2022-225638 Invoice Date: 5/19/2022

Due Date: 6/19/2022

Advertiser

South Village CDD c/o GMS LLC

Customer ID 20081

BILL TO Sarah Sweeting South Village CDD c/o GMS LLC 475 W TOWN PL #114 ST AUGUSTINE, FL 32092

PO# Pub. Issue Year	Ad Size Color Net
candidate qualifying period CT - Clay Today May 19 2022	Column Inch Black & White \$33.00
	\$33.00

Total:	\$33.00








Call Cassandra at 904-264-3200 to pay by credit card.

Please mail payments to: Osteen Media Group 3513 US Hwy 17 Fleming Island Florida 32003



Payment is due on or before 6/19/2022. Thank you for your business. Please pay from this invoice.

PUBLISHER AFFIDAVIT

PUBLISHER AFFIDAVIT CLAY TODAY

Published Weekly Fleming Island, Florida

STATE OF FLORIDA COUNTY OF CLAY:

Before the undersigned authority personal appeared Jon Cantrell, who on oath says that he is the published of the "Clay Today" a newspaper published weekly at Fleming Island in Clay County, Florida; that the attached copy of advertisement

Being a Notice of General Election In the matter of Qualifying Period for Candidates

LEGAL; 34715

Was published in said newspaper in the issues:

5/19/22

Affiant Further says that said "Clay Today" is a newspaper published at Fleming Island, in said Clay County, Florida, and that the said newspaper Has heretofore been continuously published in said Clay County, Plorida, Weekly, and has been entered as Periodical material matter at the post Office in Orange Park, in said Clay County, Florida, for period of one year next proceeding the first publication of the attached copy of advertisement; and affiant further says that he has neither paid nor promised any person, firm or corporation any discount, rebate, commission or refund for the purpose of securing this advertisement for publication in the said newspaper.

ribed before me 05/19/2022

3513 US HWY 17 Fleming Island FL 32003 Telephone (904) 264-3200 FAX (904) 264-3285 E-Mail: christie@osteenmediagroup.com

NOTICE OF GENERAL **ELECTION**

NOTICE OF GENERAL

ELECTION

NOTICE OF QUALIFYING PERIOD FOR CANDIDATES FOR THE BOARD OF SUPERVISORS OF THE SOUTH VILLAGE COMMUNITY DEVELOPMENT DISTRICT

Notice is hereby given that the qualifying period for candidates for the office of Supervisor of the South Village Community Development District ("District" Visit commence at noon on June 13, 2022, and close at noon on June 17, 2022. Candidates must qualify for the office of Supervisor with the Clay County Supervisor of Elections located at 500 N. Orange Avenue, Green Cove Springs, Florida 32043; Phr. (304) 269-6350. All candidates shall qualify for Individual sease in accordance with Section 99.061, Florida Statutes, and must also be a "qualified elector" of the District, as delined in Section 190.003, Florida Statutes. A "qualified elector" is any person at least 18 years of age who is a cilizen of the United States, a legal resident of the State of Florida and of the District, and who is registered to vote with the Clay County Supervisor of Elections. Campaigns shall be conducted in accordance with Chapter 106, Florida Statutes.

The South Village Community Development District has three (3) seals up for election, specillically seats 1, 3 and 5. Each seat carries a four-year term of office. Elections are nonparlisan and will be held at the same time as the general election on November 8, 2022, and in the manner prescribed by law for general elections.

For additional information, please contact the Clay County Supervisor of Elections.

For additional information, please contact the Clay County Supervisor of Elections.

Legal 34715 Published May 19, 2022 in Clay County's Clay Today Newspaper



Clay Today 3513 US Hwy 17 Fleming Island, FL 32003 310

INVOICE

Invoice Number: 2022-225948 Invoice Date: 5/26/2022

Due Date: 6/30/2022

Advertiser South Village CDD c/o GMS LLC

> **Customer ID** 20081

904-264-3200

BILL TO Sarah Sweeting South Village CDD c/o GMS LLC 475 W TOWN PL #114 ST AUGUSTINE, FL 32092

PO#	Pub.	lasue	Yoar	Ad Size	Color	Net
June 7 meeling	CT - Clay Today	May 26	2022	Column Inch	Black & White	\$30.00
National Languages and September 1 American Control of the	ског току пишером выполня по при составления при составления при при при составления по поставления по поставления п Составления при при при составления при составления при составления при при при составления при составления по	Management of the State of the	Promise was to accommiss to the supplied to the control of the state o	Contracting the contract of th	Carrier Country and Country and an account of the Annual Association of Paris Country Country Country Country	\$30,00
L.,,,,,,,,,,,,,,,,,,,,,,,,,,,,,,,,,,,,			\$	L		\$

Total: \$30,00








Call Cassandra at 904-264-3200 to pay by credit card.

Please mail payments to: Osteen Media Group 3513 US Hwy 17 Fleming Island Florida 32003



Payment is due on or before 6/30/2022. Thank you for your business. Please pay from this invoice.



PUBLISHER AFFIDAVIT

PUBLISHER AFFIDAVIT CLAY TODAY

Published Weekly Fleming Island, Florida

STATE OF FLORIDA COUNTY OF CLAY:

Before the undersigned authority personal appeared Jon Cantrell, who on oath says that he is the published of the "Clay Today" a newspaper published weekly at Fleming Island in Clay County, Florida; that the attached copy of advertisement Being a Notice of Meeting

In the matter of 6/7 meeting

LEGAL: 35262

Was published in said newspaper in the issues:

5/26/22

Affiant Further says that said "Clay Today" is a newspaper published at Fleming Island, in said Clay County, Florida, and that the said newspaper Has heretofore been continuously published in said Clay County, Florida, Weekly, and has been entered as Periodical material matter at the post Office in Orange Park, in said Clay County, Florida, for period of one year next proceeding the first publication of the attached copy of advertisement; and affiant further says that he has neither paid nor promised any person, firm or corporation any discount, rebate, commission or refund for the purpose of securing this advertisement for publication in the said newspaper.

Sypen to me and subscribed before me 05/26/2022

3513 US HWY 17 Fleming Island FL 32003 Telephone (904) 264-3200 FAX (904) 264-3285 È-Mail: christie@osteenmediagroup.com

NOTICE OF MEETING

NOTICE OF MEETING


South Village Community Development District
The regular meeting of the Board of Supervisors
of the South Village Community Development
District will be held on Tuesday, June 7, 2022
at 6:30 p.m. at the Eagle Landing Residents
Club, 3975 Eagle Landing Parkway, Orange
Park, Florida 32085. The meeting is open to
the public and will be conducted in accordance
with the provisions of Florida Law for Community Development Districts, A copy of the agenda
for this meeting may be obtained from the Disrict Manager, at 475 West Town Place, Suite
114, St. Augustine, FL 32092 (and phone (904)
940-3550). This meeting may be continued to
a date, time, and place to be specified on the
record at the meeting.
Any person requiring special accommodations at this meeting because of a disability or
physical impairment should contact fire District
Office at (904) 940-5560 at least two calendar
days prior to the meeting: If you are hearing
or speech impaired, please contact the Florida
Relay Service at 1-800-955-8770, for aid in contacting the District Office.
Each person who decides to appeal any action
taken at these meetings is advised that person
will need a record of the proceedings and that
accordingly, the person may need to ansure
that a verbatim record of the proceedings is
made, including the testimony and evidence,
upon which such appeal is to be based.
James Oliver, District Manager
Legal 3562 Published May 26, 2022 in Clay
Caunty's Clay Today Newspaper.

Disclosure Services LLC

1005 Bradford Way Kingston, TN 37763

Invoice

Date	Invoice #
4/8/2022	22



Terms	Due Date
Net 30	5/8/2022

	Description	Amount	
Amortization Schedule Series 2016A-2 5-1-22 Prepay 70,000 Amortization Schedule Series 2016-3 5-1-22 Prepay 95,000			250.00 250.00
8 11 11			
1 1 1			
Si Si			
N4			
4 4 7		Total	\$500.0
e. B		Payments/Credits	\$0.00
Phone #	E-mail	Balance Due	\$500.00
865-717-0976	tcarter@disclosureservices.info		

Governmental Management Services, LLC

1001 Bradford Way Kingston, TN 37763

Invoice

Invoice #: 282

Invoice Date: 6/1/22 Due Date: 6/1/22

Case:

P.O. Number:

Payments/Credits

Balance Due

\$0.00

\$5,448.06

Bill To:

South Village CDD 475 West Town Place Suite 114 St. Augustine, FL 32092

Description	Hours/Qty	Rate	Amount
Management Fees - June 2022		4,333.33	4,333.33
nformation Technology - June 2022		83.33	83.33
Dissemination Agent Services - June 2022		708.33	
Office Supplies		0.30	0.30
ostage		199.40	
Copies		31.20	31.20
Telephone	KO, ANG HASILING	92.17	92.17
	Vinger-	***	

•	a de la constante de la consta		
	***************************************	411111111111111111111111111111111111111	
	***************************************	***************************************	
	AND CONTRACTOR OF THE CONTRACT		
	44.1.1.1.1.1.1.1.1.1.1.1.1.1.1.1.1.1.1.		
	Total	(1977), 111 (2011) 111 11	\$5,448.06

KUTAK ROCK LLP

TALLAHASSEE, FLORIDA

Telephone 404-222-4600 Facsimile 404-222-4654

Federal ID 47-0597598

May 31, 2022

3.5 3°

Check Remit To:

Kutak Rock LLP PO Box 30057 Omaha, NE 68103-1157

Wire Transfer Remit To:

ABA #104000016 First National Bank of Omaha Kutak Rock LLP A/C # 24690470 Reference: Invoice No. 3054490

Client Matter No. 19723-1

Mr. Jim Oliver South Village CDD Governmental Management Services - St. Augustine Suite 114 475 West Town Place St. Augustine, FL 32092

Invoice No. 3054490

19723-1

Re: South Village CDD - General Counsel For Professional Legal Services Rendered

04/05/22	K. Buchanan	2.50	687.50	Prepare for and attend board meeting; confer with district chairman; prepare amenity warning letter
04/06/22	K. Buchanan	0.40	110.00	Perform meeting follow up
04/25/22	K. Buchanan	0.50	137.50	Attend agenda call
TOTAL HOU	JRS	3.40		

TOTAL FOR SERVICES RENDERED

\$935.00

TOTAL CURRENT AMOUNT DUE

\$935.00



4651 Salisbury Rd., Suite155, Jacksonville, PL 32256 PH: (904) 431-3914

200 200	9775N
8.28888	8 73
X 3656	8 8 4

SOUTH VILLAGE CDD HONOURS GOLF 3989 EAGLE LANDING PKWY ORANGE PARK, FLORIDA 32065

10000000	N	V	0		C	200
樱	8 %	465	10000	綴	40000	12000000

Invoice #	659387
Account #	719371
Invoice Date	6/1/2022
Due Date	6/11/2022
Rep	MAS

Invoice Questions: AR@LakeDoctors.com

ļ.,		· · · · · · · · · · · · · · · · · · ·			
Purchase	Order Number	,	Terms	Invoice Da	te Reflects Mouth of
			NET 10 DAYS		vice Provided
Item			Description		Amount
	Monthly Water N	lanagement Service (R)	ng nggan sa internal ng phanasa sa sa sa sa sa sa sa tababahan yang na sa sa sa sa sa sa sa sa	entry filt in de la Lagrand filt Laury III in Lagrand (2001). 2009 Seen Lagrand (2004) en de la Lagrand (2004)	2,862.00
;	moone of the Control			to analytic section of the section o	
• •		1	ake-Cont. 2,862.	ract	
	OL TRANSPORTER TO THE TRANSPORTE		2,862.0	1	
	7 T T T T T T T T T T T T T T T T T T T		-//4	HAND?	
OUTSTANDING	BALANCE	\$2,862.00		1 1.00	
	Thank	you! For your business!	The state of the s	Total Invoice	\$2,862.00
Please include your Please remit payme	ents to: The Lake l LOCKI PO Box	Doctors, Inc. BOX	ur check with your remitt	ance stub.	

Bill To			
SOUTH VILLAGE CDD			
HONOURS GOLF			
989 EAGLE LANDING PKWY			
)RANGE PARK, FLORIDA 32065			

Remittance Stub

For	address	and	contact	updates,	please	email	us	at
	cust	ome	rservice	@lakedo	ctors.co	m.		

Amount Enclosed	Invoice #	659387
7	Account #	719371
	Date	6/1/2022

Mastercard	Visa American Express
Card#	A) 1 4 900 1 100 100 100 100 100 100 100 100 1
Card Verification #	
Exp. Date #	
Print Name	mary commodulum AMI die Objection in Nation common met 1 dielet en 2 ° 1 kansa das massa and according in mass
Billing Address:	Check box if same as above

Project Manager

Alex Acree



Marilee Giles GMS, LL.C 475 West Town Place Suite 114

St. Augustine, FL 32092

June 7, 2022

Invoice No:

187166

Project

20258.00

South Village CDD District Engineer

This invoice includes charges for tasks performed for your project, including:

- May CDD Meeting
- · CDD Meeting Conference Call

Please call Alex Acree if you have any questions or concerns regarding your project.

For billing inquiries, please contact our Accounting Department.

Professional Services through May 31, 2022

Phase

001

Engineering Services

	Hours	Rate	Amount	
Sr. Project Manager	1.00	175.00	175.00	
Project Support	.50	60.00	30.00	
Total Labor				205
N.			Total Due:	\$205

Billed to Date

š.	Current Due	Prior Billed	Billed to Date
Labor	205.00	20,101.25	20,306.25
Expense	0.00	560.57	560.57
Totals	205.00	20,661.82	20,866.82

Project Manager

Alex Acree

MATTHEWS DESIGN GROUP

Marileé Giles GMS, LLC

475 West Town Place

Suite 114

St. Augustine, FL 32092

June 7, 2022

Invoice No:

187167

Project

20258.01

South Village CDD District Engineer

This invoice includes charges for tasks performed for your project, including:

• Work on Storm and Sanitary Needs Analysis

Please call Alex Acree if you have any questions or concerns regarding your project.

For billing inquiries, please contact our Accounting Department.

Professional Services through May 31, 2022

Phase

001

Wastewater and Stormwater Needs Analysis

Hours	Rate	Amount	
.25	215.00	53.75	
14.00	135.00	1,890.00	
.25	85.00	21.25	
			1,965.00
	.25 14.00	.25 215.00 14.00 135.00	.25 215.00 53.75 14.00 135.00 1,890.00

Phase

002

Public Facilities Report

	Hours	Rate	Amount
Project Coordinator 3	.25	85.00	21.25

Total Labor

21.25

Finance Charge

1.50 % of 2,181.25

(balance over 30 days)

32.72

Total Due:

\$2,018.97

Outstanding Invoices

Number	Date	Balance
186964	5/6/2022	2,181.25
Total		2,181.25

Billed to Date

 1_1^2

;	Current Due	Prior Billed	Billed to Date
Labor	1,986.25	2,610.00	4,596.25
Expense	0.00	13.00	13.00

Project	20258.01	South Village CDD District Engineer		Invoice	187167	
Interes	t	32.72	0.00	32.72		
Totals		2,018.97	2,623.00	4.641.97		



Invoice

Invoice#: 17658

Date: 05/28/2022

Billed To: South Village CDD

3989 Eagle Landing Pkwy Orange Park FL 32065 Project: 20080

Eagle Landing

2105 Harbor Lake Drive

Fleming Island FL 32003

DescriptionQuantityPriceExt PriceMay Monthly Landscaping Maintenance Services1.0013,478.2113,478.21

Landscape-Contract
#13,478.21

Authorities
5.31.22

Notes:

THANK YOU FOR YOUR BUSINESS!

Invoice Total: \$13,478.21

320 572 462



Invoice

Invoice#: 17674

Date: 05/28/2022

Billed To: South Village CDD

3989 Eagle Landing Pkwy Orange Park FL 32065

Project: 20080

Eagle Landing

3989 Eagle Landing Parkway

Orange Park FL 32065

Description Quantity **Price Ext Price** May Maintenance Ammendment to New Tynes Blvd Extension 1.00 1,614.02 1,614.02 Notes: Invoice Total: \$1,614.02

Phase 5:6 Maint



Invoice#: 17696

Date: 05/27/2022

Billed To: South Village CDD

3989 Eagle Landing Pkwy Orange Park FL 32065

Project: 20250

Westbank Eagle Landing 3989 Eagle Landing Parkway

Orange Park FL 32065

Description

Quantity

Price

Ext Price

May monthly landscape maintenance

1.00

3,528.03

3,528.03

Notes:

Invoice Total:

\$3,528.03

310 CAL PA

Phase 5:6 Maint
\$3,528.03

5000-18 Highway 17 No. 235 Fleming Island, FL 32003 Office: (904) 778-1030 Fax; (904) 778-1045 Email:cryan@treeamigosoutdoor.com Website: www.TreeAmigosOutdoor.com



Invoice#: 17748

Date: 06/06/2022

Billed To: South Village CDD

3989 Eagle Landing Pkwy Orange Park FL 32065

Project: 30080

Eagle Landing O/S

3989 Eagle Landing Parkway

Orange Park FL 32065

Description	Quantity	Price	Ext Price
hanging baskets and concrete planter install			
(3) yards peat based potting soil @95,00 each (72) 1 gallon multi color lantana @ \$8.00 each (3) yards peat based potting soil @ \$95,00 each	1.00	285.00	285.00
	1.00	612.00	612.00
	1.00	285.00	285.00
(98) 1 gallon multi color lantana @ \$8.00 each (3) containers osmocote flower fertilzier @ \$20.00 each	1.00	833.00	833.00
	1.00	60.00	60.00

Landscape-Contingency

Notes:

Invoice Total:

\$2,075.00



Invoice#: 17783

Date: 06/03/2022

Billed To: South Village CDD

3989 Eagle Landing Pkwy Orange Park FL 32065 Project: 30080

Eagle Landing O/S

3989 Eagle Landing Parkway

Orange Park FL 32065

Description	Quantity	Price	Ext Price
Controller Replacement			
(1) Hunter I-Core 30 Station outdoor controller	1.00	1,200.00	1,200.00
Notes:		Invoice Total:	\$1.200.00

E

 \sim

Landscape - Irrigation Repairs
#1,200.00

Bob's Backflow & Plumbing Services, Inc.

4640 Subchaser Ct, Ste 113 Jacksonville, FL 32244

310 547 460

Invoice 83463

Invoice Date 6/8/2022

Bill To

Eagle Landing c/o Governmental Management Services 475 West Town Place Suite 114 St Augustine, FL 32092 Job Location

Eagle Landing Various Adresses Orange Park, FL 32065

Bob's Backflow & Plumbing Services, Inc. 4640 Subchaser Ct, Ste 113 Jacksonville, FL 32244

Phone # 904-268-8009

Fax # 904-292-4403

Please detach and return top portion with payment

P.O. Number	Terms	Due Date
arriverses (Marie Marie Ma	Net 30	7/8/2022

	DOTTONIA CONTROL AND			
Serviced	Description	Quantity	Price Each	Amount
	Backflow Test: Backflow Test/ Certified and submitted to proper Water Utility Provider - Passed	1	0.00	0.00
:	Device Subtotal			207.00
	1" Apollo RPLF4A S#:812845 - Potable 4045-2 Eagle Landing Pkwy. Material Warranty			
	Labor to remove #1 check rubber, clean, flush, test, and certify	1.5	90.00	135.00
	Backflow Test: Backflow Test/ Certified and submitted to proper	1	0.00	0.00
	Water Utility Provider - Passed			
	Device Subtotal			135.00
	1" Wilkins 975XL S#:1922872 - Potable 890 Oakleaf Plantation			
1,	Pkwy.	1	1	
f	Labor to replace #1 & #2 check rubber, RV rubber kit, clean, flush, test, and certify	1,5	90.00	135.00
	Wilkins RK34-950XLR 950/975 Double Check Kit .75"-1"	1	53.00	53.00
	Wilkins RK34-975RV 975 Relief Valve Kit 3/4"-1"	1 1	52.00	52.00
	Backflow Test: Backflow Test/ Certified and submitted to proper	1	0.00	0.00
P.	Water Utility Provider - Passed Device Subtotal			240.00
*4				
	1 and considered in	ا میرا		
	Lanascape Continger	157		
	Landscape Continger	'		,
7	Matter 14.0	<i>\</i>	The second secon	
3				
1	<i>"</i>			
,				

Thank you for your business. We appreciate your prompt payment.

Please make checks payable to Bob's Backflow and include your invoice number.

Total\$2,208.00Payments/Credits\$0.00Balance Due\$2,208.00

Bob's Backflow & Plumbing Services, Inc.

4640 Subchaser Ct, Ste 113 Jacksonville, FL 32244

Invoice 83463

Invoice Date 6/8/2022

Bill To

Eagle Landing c/o Governmental Management Services 475 West Town Place Suite 114 St Augustine, FL 32092

Job Location

Eagle Landing Various Adresses Orange Park, FL 32065

Bob's Backflow & Plumbing Services, Inc. 4640 Subchaser Ct, Ste 113 Jacksonville, FL 32244

Phone # 904-268-8009

Fax # 904-292-4403

Please detach and return top portion with payment

P.O. Number	Terms	Due Date
The second se	Net 30	7/8/2022

	According to the second of the			
Serviced	Description	Quantity	Price Each	Amount
6/6/2022	1 1/2" Wilkins 975XL S#:2182692 - Potable 3965 Eagle Landing			
	Pkwy.			
1	Labor 2 Men to replace the existing backflow preventer, clean, flush	2.25	180.00	405.00
	test, and certify. Replace horizontal galvanized piping.			
	1.5" Wilkins 975XL2 - New serial# ACI9631	1	655,00	655.00
	Piping & Materials	1	65.00	65.00
	Insulation to protect the device against future freeze damage.	1 !	50,00	50.00
1	Backflow Test: Backflow Test/ Certified and submitted to proper	1 .	0,00	0.00
	Water Utility Provider - Passed			
	Device Subtotal			1,175.00
	2" Apollo RPLF4A S#:672358 - Potable 3973 Eagle Landing Pkwy.			
	Labor to replace #1 check rubber, clean, flush, test, and certify	1,5	90.00	135.00
<u> </u>	Apollo/Conbraco RP4A/DC4A 4A-008-01 2" Check Rubber 1 Each	1.0	42.00	42.00
1	Backflow Test: Backflow Test/ Certified and submitted to proper	1	0.00	0.00
	Water Utility Provider - Passed	,	0.00	0.00
	Device Subtotal			177.00
1	D04109 03010101			177.00
	1 1/2" Wilkins 975XL S#:W254680 - Potable 3975 Eagle Landing			
	Pkwv.			
	Labor to replace #1 & #2 check rubber, RV rubber kit, clean, flush,	1.5	90.00	135.00
1	test, and certify			
1	Wilkins RK114-950XLR 950/975 Double Check Kit 1.25"-2" 2 Each	1	72,00	72.00
	Wilkins RK114-975RV 975 Relief Valve Kit 1 1/4"-2"	1	67,00	67.00
1	Backflow Test: Backflow Test/ Certified and submitted to proper	1	0.00	0.00
1	Water Utility Provider - Passed			
1	Device Subtotal			274.00
	Of Millian O75VI CH(9118990 Irrigation 2070 Faula Landing			
<i>'</i>	2" Wilkins 975XL S#:2116320 - Irrigation 3979 Eagle Landing Pkwv.			
	Labor to replace #1 & #2 check rubber, clean, flush, test, and certify	1.5	90.00	135,00
1	Wilkins RK114-950XLR 950/975 Double Check Kit 1,25"-2" 2 Each	1.5	72.00	72.00
	TANIMIS TATTIA-SOUNCIT SOUSTO BOUDIO CHOCK MIL 1.25 °Z Z ESCIT	'	12.00	72.00

Thank you for your business. We appreciate your prompt payment.

Please make checks payable to Bob's Backflow and include your invoice number.

Total
Payments/Credits
Balance Due

South Village CDD

Utility Schedule

Clay County Utility Authority

Account#	Service Address		May-22
00213095	3924-1 Eagle Landing Pkwy	\$	205.12
00213119	3988-1 Eagle Landing Parkway	\$	109.17
00215602	3968-1 Eagle Landing Parkway	\$	161.37
00220803	3973 Eagle Landing Parkway	\$	99.21
00222067	3989 Eagle Landing Parkway	\$	500.00
00229064	3979-2 Eagle Landing Parkway	\$	4,036.33
00230632	3965-1 Eagle Landing Parkway	\$	169.23
00230638	3965-2 Eagle Landing Parkway	\$	204.67
00230640	3965-3 Eagle Landing Parkway	\$	177.47
00230641	3975 Eagle Landing Parkway	\$	284.20
00230642	3979 Eagle Landing Parkway	\$	224.26
00235500	4108-1 Eagle Landing Parkway Irr	\$	33.61
00233750	1433-1 Eagle Landing Parkway		166.59
00502768	2180 Club Lake Drive Reclaimed Irr	\$	21.83
00556739	1294 Autumn Pines Drive	\$	42.74
00589114	932 Tynes Blvd	\$	139.92
00589118	932 Tynes Blvd - Recl Irr	\$	1,076.01
00589635	988 Tynes Blvd - Recl Irr	\$	85.22
00589637	953 Tynes Blvd - Recl Irr	\$	29.46
00589665	1003 Oakland Hills - Recl Irr	\$	78.03
		\$	7,844.44
	Vendor#38	#0A.V	
	001.320.57200.43100	\$	6,435.80

1,408.64 7,844.44

001.320.57200.46600



Customer Name: South Village Community Development District

Bill Date: 6/9/2022

Customer # 00235500

Route # MC05531950

Service Address: 4108-1 Eagle Landing Parkway Reclaimed Irrigation

Are you prepared for hurricane season? Visit

		1	Water				
Meter	Meter	Read	Days	Pre	vious	Current	Current
Number	Size	Date	Billed	Re	ading	Reading	Usage
Base Charg	jes (Prepaid)	6/9/2	.022 to	7/8/2	2022		\$0.00
Consumptio	on Charges	Tier '	1	0.0	Х		\$0.00
Proration Fa	actor:	Tier 2	2	0.0	Х		\$0.00
j		Tier 3	3	0.0	Х		\$0.00
*4		Tier 4	1	0.0	Х		\$0.00
Alternative V	Water Supply S	Surcharg	е				

www.claycountygov.com/community/emergencymanagement/disaster-preparedness for more information.

Conserving Clay Tip #1: Water-efficient landscaping helps save water and can reduce your irrigation bill. Learn more at

www.sjrwmd.com/water-conservation/waterwiselandscaping

Know your days! Lawn and landscape irrigation is allowed no more than two days per week on designated days during Daylight Savings Time. Visit www.sjrwmd.com/wateringrestrictions to learn more.

Sewer \$0.00 Base Charges (Prepaid) Consumption Charges

		10	(4)(3)			
Meter	Meter	Read	Days	Previou	s Current	Current
Number (Size	Date	Billed	Reading	g Reading	Usage
58743726	.75	6/6/2022	34	1814	1824	10.0
Base Charg	es (Prepai	d)				\$25.31
Consumptio	n Charges	Tier 1	10	0.0 x	0.83	\$8.30
Proration Fa	actor: 1.133	33 Tier 2		х	1.63	\$0.00
<i>j.</i>		Tier 3		X	2.46	\$0.00

Please pay \$33.61 by 6/30/2022 to avoid a \$3.00 late fee. Make checks payable to CLAY COUNTY UTILITY AUTHORITY.

Your last payment of \$32.78 was posted to your account on 05/23/2022.

SJRWMD Cost Recovery Charge Capacity Fees (Prepaid)

Current Charges

\$33.61

\$0.00

Previous Balance

Late Charge (If Applicable)

\$0.00

TOTAL AMOUNT DUE

\$33.61

Please return this portion with payment

Clay County Utility Authority 3176 Old Jennings Road Middleburg, Florida 32068

> 00235500 Customer# Route # MC05531950

Route Group 26

Lend A Helping Hand (If Applicable)

Current Charges Past Due After

Bill Date

Current Charges

\$0.00 Previous Balance

Bill Summary

6/9/2022

6/30/2022

\$33.61

Total Amount Due \$33.61

South Village Community Development Di

4108-1 Eagle Landing Parkway Reclaimed Irrigation

ADDRESSEE

· MAIL PAYMENT TO:

SOUTH VILLAGE COMMUNITY DEVELOPMENT DISTRICT 3989 EAGLE LANDING PKWY ORANGE PARK, FL 32065

Clay County Utility Authority 3176 Old Jennings Road Middleburg, Florida 32068



\$0.00

\$166.59

\$166.59

Customer Name: Eagle Landing Limited Partnership

Service Address: 1433-1 Eagle Landing Parkway Reclaimed Irrigation

regally Meter Meter Days Previous Current Current Read Number Size Billed Reading Reading Usage Date Base Charges (Prepaid) 6/9/2022 to 7/8/2022 \$0.00 0.0 \$0.00 Consumption Charges Tier 1 \$0.00 Proration Factor: Tier 2 0.0 Х Tier 3 Х \$0.00 0.0 Tier 4 0.0 \$0.00 Alternative Water Supply Surcharge

er e
\$0.00
X
(e

<u> </u>		Κ.	(SUETE					
Meter	Meter	Read	Days	Pre	vious	Cı	ırrent	Current
Number	Size	Date	Billed	Re	ading	Rea	ading	Usage
70067265	.75	6/6/2022	34		2270	2	2347	77.0
Base Charg	es (Prepai	id)						\$25.31
Consumptio	n Charges	Tier 1	24	4.9	х	0.83		\$20.67
Proration Fa	actor: 1.13	33 Tier 2	ę	9.1	Х	1.63		\$14.83
ŧ.		Tier 3	43	3.0	Х	2.46		\$105.78

SJRWMD Cost Recovery Charge

Capacity Fees (Prepaid)

Current Charges

Previous Balance \$0.00

Late Charge (If Applicable)

TOTAL AMOUNT DUE

Bill Date: 6/9/2022

Customer #

00233750

Route #

MC05530373

Are you prepared for hurricane season? Visit

www.claycountygov.com/community/emergencymanagement/disaster-preparedness for more information.

Conserving Clay Tip #1: Water-efficient landscaping helps save water and can reduce your irrigation bill. Learn more at

www.sirwmd.com/water-conservation/waterwiselandscaping

Know your days! Lawn and landscape irrigation is allowed no more than two days per week on designated days during Daylight Savings Time. Visit www.sjrwmd.com/wateringrestrictions to learn more.

Please pay \$166.59 by 6/30/2022 to avoid a \$3.00 late fee. Make checks payable to CLAY COUNTY UTILITY AUTHORITY.

Your last payment of \$163.78 was posted to your account on 05/23/2022.



Please return this portion with payment

Clay County Utility Authority 3176 Old Jennings Road Middleburg, Florida 32068

> Customer# 00233750 Route #

MC05530373

Route Group 26

Bill Summary

Bill Date 6/9/2022 \$166.59 Current Charges

Current Charges Past Due After

6/30/2022

Lend A Helping Hand (If Applicable)

\$0.00

Previous Balance

Total Amount Due

\$166.59

1433-1 Eagle Landing Parkway Reclaimed Irrigation

Eagle Landing Limited Partnership

ADDRESSEE

MAIL PAYMENT TO:

EAGLE LANDING LIMITED PARTNERSHIP C/O GMS-SF, LLC 5385 N NOB HILL ROAD SUNRISE, FL 33351

Clay County Utility Authority 3176 Old Jennings Road Middleburg, Florida 32068



Customer Name: SOUTH VILLAGE CDD

Bill Date: 06/09/2022

Customer #: 00556739

Service Address: 1294 Autumn Pines Drive Reclaimed Irrigation

Route #: KS05553657

			Wate	Ĭ.			
Meter Number	Meter Size	Read Date	Days Billed	-	revious eading	Current Reading	Current Usage
Base Charg	jes (Prepaid)	06	i/09/22 to	07/0	8/22		\$0.00
Consumption	on Charges	Ti	er 1	0.0	Х	0.00	\$0.00
Proration F	actor: 0.0000	TI	er 2	0.0	X	0.00	\$0.00
		Ti	er 3	0.0	X	0.00	\$0.00
		Ti	er 4	0.0	Χ	0.00	\$0.00

Are you prepared for hurricane season? Visit www.claycountygov.com/community/emergency-management/disaster-preparedness for more information.

\$0.00 **Le** \$0.00 Kn

Conserving Clay Tip #1: Water-efficient landscaping helps save water and can reduce your irrigation bill. Learn more at www.sjrwmd.com/water-conservation/waterwise-landscaping

Know your days! Lawn and landscape irrigation is allowed no more than two days per week on designated days during Daylight Savings Time. Visit www.sjrwmd.com/ wateringrestrictions to learn more.

warrent Jsage Ma

Please pay \$42.74 by 6/30/2022 to avoid a \$3.00 late fee. Make checks payable to CLAY COUNTY UTILITY AUTHORITY.

Your last payment of \$40.25 was posted to your account on 05/23/2022.

	Sewer			
Base Charges (Prepaid)				\$0.00
Consumption Charges	0.0	X	0.00	\$0.00
	Barren	W-10-2		

Meter Number	Meter Size	Read Date	Days Billed		evious eading	Current Reading	Current Usage
69806737	.75	06/06/22	34		707	728	21
Base Charge	s (Prepaid	i)			***************************************		\$25,31
Consumption	Charges	Tie	r 1	21.0	X	0.83	\$17.43
Proration Fac	tor: 1.133	3 Tie	r 2	0.0	Х	1.63	\$0.00
!		Tie	r 3	0.0	Х	2.46	\$0.00

SJRWMD Cost Recovery Charge	\$0.00
Capacity Fees (Prepaid)	\$0.00
Deposit Interest Refund	\$0.00
Current Charges	\$42.74
Previous Balance	\$0.00
Late Charge (If Applicable)	\$0.00
TOTAL AMOUNT DUE	\$42.74

Please return this portion with payment



Clay County Utility Authority 3176 Old Jennings Road Middleburg, Florida 32068

Bill Summary

Bill Date	06/09/22
Current Charges	\$42.74
Current Charges Pest Due After	06/30/22
Lend A Helping Hand (If Applicable)	\$0.00
Previous Balance	\$0.00
Total Amount Due	\$42.74

SOUTH VILLAGE CDD

Customer #:00556739

1294 Autumn Pines Drive Reclaimed Irrigation

Route #:KS05553657

Route Group:27

- ANDIDIN ESISIELE

AYC0608B 6862 2 AV 0.426 7000006925 00.0018.0155 6862/2

> SOUTH VILLAGE CDD 3989 EAGLE LANDING PKWY ORANGE PARK FL 32065-2641



MATERIANAMIENTE IKON

eftfblugflifengiffalakijligilfilggilligingtglikialliagibengeba



Customer Name: SOUTH VILLAGE CDD

Bill Date: 06/09/2022

Customer #: 00502768

Service Address: 2180 Club Lake Drive Reclaimed Irrigation

Route #: MC05531542

Meter Number	Meter Size	Read Date	Days Billed		revious leading	Current Reading	Current Usage
Base Charg	es (Prepaid)	06	/09/22 to	07/0	8/22	handlin 650 hittin 650 kahanes satirdira	\$0.00
Consumption		Tie	er 1	0.0	Х	0.00	\$0.00
Proration Fa	actor: 0.0000	Tie	or 2	0,0	Х	0.00	\$0.00
		Tie	er 3	0.0	Х	0.00	\$0.00
		Ti	9r 4	0.0	Х	0.00	\$0.00

Are you prepared for hurricane season? Visit www.claycountygov.com/community/emergencymanagement/disaster-preparedness for more information.

Alternative Water Supply Surcharge

helps save water and can reduce your irrigation bill. Learn more at www.sjrwmd.com/water-conservation/ waterwise-landscaping

Conserving Clay Tip #1: Water-efficient landscaping

\$0.00

Know your days! Lawn and landscape irrigation is allowed no more than two days per week on designated days during Daylight Savings Time. Visit www.sjrwmd.com/ wateringrestrictions to learn more.

	Sewer			
Base Charges (Prepaid)				\$0.00
Consumption Charges	0.0	Х	0.00	\$0.00
		traction to the control of the contr		

Please pay \$21.83 by 6/30/2022 to avoid a \$3.00 late fee. Make checks payable to CLAY COUNTY UTILITY **AUTHORITY.**

			Hellise	}			
Meter Number	Meter Size	Read Date	Days Billed		evious eading	Current Reading	Current Usage
82790894	.625	06/06/22	34		717	723	6
Base Charge	s (Prepaid	i)					\$16.85
Consumption	Charges	Tie	r 1	6.0	Х	0.83	\$4.98
Proration Fac	tor: 1.133	3 Tie	r 2	0.0	Х	1.63	\$0.00
		Tie	r 3	0.0	Х	2.46	\$0.00

Your last payment of \$21.00 was posted to your account on 05/23/2022.

Other Charges	
SJRWMD Cost Recovery Charge	\$0.00
Capacity Fees (Prepaid)	\$0.00
Deposit Interest Refund	\$0.00
Current Charges	\$21.83
Previous Balance	\$0.00
Late Charge (If Applicable)	\$0.00
TOTAL AMOUNT DUE	\$21.83

Please return this portion with payment



Clay County Utility Authority 3176 Old Jennings Road Middleburg, Florida 32068

Will Summarry

Bill Date 06/09/22 **Current Charges** \$21.83 **Current Charges Past Due After** 06/30/22 Lend A Helping Hand (If Applicable) \$0.00 **Previous Balance** \$0.00 Total Amount Due \$21.83

SOUTH VILLAGE CDD

Customer #:00502768

2180 Club Lake Drive Reclaimed Irrigation

Route #:MC05531542

Route Group:26

AYC0608B 6862 2 AV 0.426 7000006924 00.0018.0155 6862/1



SOUTH VILLAGE CDD C/O GMS-SF, LLC 3989 EAGLE LANDING PKWY ORANGE PARK FL 32065-2641



WAIL PAYMENT TO:

agiggg:001000 aut 6 ffeger 0 febrafagit 8 ff ff o 9 6 8 8 ff o 1 gent fra 1 aut o 1 au 1 au 1



Customer Name: SOUTH VILLAGE COMMUNITY DEVELOPMENT

DISTRICT Service Address: 3968-1 Eagle Landing Parkway Reclaimed Irrigation

Bill Date: 06/09/2022

Customer #: 00215602

Route #: MC05530632

Meter Number	Meter Size	Read Date	Days Billed		revious eading	Current Reading	Current Usage
Base Charg	jes (Prepaid)	06/	09/22 to	07/0	8/22		\$0.00
Consumptio	on Charges	Tie	r 1	0.0	X	0.00	\$0.00
Proration F	actor: 0.0000	Tle	r 2	0.0	Х	0.00	\$0.00
		Tie	r 3	0.0	Х	0.00	\$0.00
		Tie	r 4	0,0	Х	0.00	\$0.00

Are you prepared for hurricane season? Visit www.claycountygov.com/community/emergencymanagement/disaster-preparedness for more information.

Conserving Clay Tip #1: Water-efficient landscaping helps save water and can reduce your irrigation bill. Learn more at www.sirwmd.com/water-conservation/ waterwise-landscaping

Know your days! Lawn and landscape irrigation is allowed no more than two days per week on designated days during Daylight Savings Time. Visit www.sjrwmd.com/ wateringrestrictions to learn more.

Please pay \$161.37 by 6/30/2022 to avoid a \$3.00 late fee. Make checks payable to CLAY COUNTY UTILITY AUTHORITY.

Your last payment of \$217.81 was posted to your account on 05/23/2022.

Control of the Contro	Sewer	والمادة والمراجع والمار		
Base Charges (Prepaid)				\$0.00
Consumption Charges	0.0	Χ	0.00	\$0.00
	page 1			

Meter Number	Meter Size	Read Date	Days Billed		evious eading	Current Reading	Current Usage
48011409	2	06/08/22	34	(2772	2804	32
Base Charge	s (Prepaid	i)		·			\$134.8
Consumption		Tie	r 1	32.0	Х	0.83	\$26.5
Proration Fac	otor: 1,133	3 Tie Tie		0.0	X X	1.63 2.46	\$0.00 \$0.00

Other Charges	
SJRWMD Cost Recovery Charge	\$0.00
Capacity Fees (Prepaid)	\$0.00
Deposit Interest Refund	\$0.00
Current Charges	\$161.37
Previous Balance	\$0.00
Late Charge (If Applicable)	\$0.00
TOTAL AMOUNT DUE	\$161.37

Please return this portion with payment



Clay County Utility Authority 3176 Old Jennings Road Middleburg, Florida 32068

SOUTH VILLAGE COMMUNITY DEVELOPMENT

3968-1 Eagle Landing Parkway Reclaimed Irrigation

Customer #:00215602 Route #:MC05530632

Route Group:26

ADDINESSEE

AYC0608B 2000000771 22/4

Bill Date

Current Charges

Previous Balance

Total Amount Due

Current Charges Past Due After

Lend A Helping Hand (If Applicable)

MAIL PAYMENT TO:

nulle 0000 1 Mes ut 18 dans of the 200 1 Marting of the 190 feet of 1 1 and 16 and 18 and 18

Bill Summery

06/09/22

\$161.37

06/30/22

\$0.00

\$0.00

\$161.37

CLAY COUNTY UTILITY AUTHORITY 3176 OLD JENNINGS ROAD MIDDLEBURG, FL 32068

SOUTH VILLAGE COMMUNITY DEVELOPMENT DISTRICT C/O GMS-SF, LLC 3989 EAGLE LANDING PKWY ORANGE PARK FL 32065-2641 CCUA-1170-4

00215602 4 MC05530632 0000016137 0000000 06302022 0 0



3176 Old Jennings Road, Middleburg, Florida 32068 Please visit us on the web at www.clayutility.org Hours: Monday - Friday, 8am-5pm Phone: 904-272-5999

Customer Name: SOUTH VILLAGE COMMUNITY DEVELOPMENT

DISTRICT Service Address: 3988-1 Eagle Landing Parkway Reclaimed Irrigation

Bill Date: 06/09/2022

Customer #: 00213119

Route #: MC05530624

Meter Number	Meter Size	Read Date	Days Billed		revious eading	Current Reading	Current Usage
Base Charges	(Prepaid)	06/	09/22 to	07/0	8/22	and the other measurement of the state of th	\$0.00
Consumption (Charges	Tie	r 1	0.0	Х	0.00	\$0.00
Proration Facto	or: 0.0000	Tie	r2	0.0	Х	0.00	\$0.00
		Tie	r 3	0.0	Х	0.00	\$0.00
		Tie	r 4	0.0	Х	0.00	\$0.00

\$0.00 Alternative Water Supply Surcharge

Se	war	Academic delication of the second	-	
Base Charges (Prepaid)				\$0.00
Consumption Charges	0.0	Х	0.00	\$0.00

Meter Number	Meter Size	Read Date	Days Billed		evious eading	Current Reading	Current Usage
56081900	1.5	06/06/22	34	1	2821	12851	30
Base Charge	s (Prepaid	i)					\$84.27
Consumption	Charges	Tie	r 1	30.0	X	0.83	\$24.90
Proration Fac	tor: 1.133	3 Tie Tie	r 2 r 3	0.0	X X	1.63 2.4 6	\$0.00 \$0.00

Other Charges	
SJRWMD Cost Recovery Charge	\$0.00
Capacity Fees (Prepaid)	\$0.00
Deposit Interest Refund	\$0.00
Current Charges	\$109.17
Previous Balance	\$0.00
Late Charge (If Applicable)	\$0.00
TOTAL AMOUNT DUE	\$1 09.17

Are you prepared for hurricane season? Visit www.claycountygov.com/community/emergencymanagement/disaster-preparedness for more information.

Conserving Clay Tip #1: Water-efficient landscaping helps save water and can reduce your irrigation bill. Learn more at www.sjrwmd.com/water-conservation/ waterwise-landscaping

Know your days! Lawn and landscape irrigation is allowed no more than two days per week on designated days during Daylight Savings Time. Visit www.sjrwmd.com/ wateringrestrictions to learn more.

Please pay \$109.17 by 6/30/2022 to avoid a \$3.00 late fee. Make checks payable to CLAY COUNTY UTILITY **AUTHORITY.**

Your last payment of \$214.16 was posted to your account on 05/23/2022.

Please return this portion with payment



Clay County Utility Authority 3176 Old Jennings Road Middleburg, Florida 32068

SOUTH VILLAGE COMMUNITY DEVELOPMENT

3988-1 Eagle Landing Parkway Reclaimed Irrigation

Customer #:00213119

Route #:MC05530624

Route Group:26

ADDRESSEE

AYC0608B 2000000770 22/3

> SOUTH VILLAGE COMMUNITY DEVELOPMENT DISTRICT C/O GMS-SF, LLC 3989 EAGLE LANDING PKWY ORANGE PARK FL 32065-2641



Bill Summary

06/09/22
\$109.17
06/30/22
\$0.00
\$0.00
\$109.17

MAIL PAYMENT TO:



Customer Name:

SOUTH VILLAGE COMMUNITY DEVELOPMENT

Bill Date: 06/09/2022

Customer #: 00213095

DISTRICT
Service Address: 3924-1 Eagle Landing Parkway Reclaimed Irrigation

Route #: MC05530000

Meter Number	Meter Size	Read Date	Days Billed		revious eading	Current Reading	Current Usage
Base Chard	jes (Prepaid)	06	/09/22 to	07/0	8/22		\$0,0
Consumptic		Tie	er 1	0.0	Х	00,0	\$0.00
roration F	actor: 0.0000	Tie	er 2	0.0	Х	0.00	\$0.00
		Tie	er 3	0.0	X	0.00	\$0.00
		Tie	er 4	0.0	Х	0.00	\$0.0

Are you prepared for hurricane season? Visit www.claycountygov.com/community/emergencymanagement/disaster-preparedness for more information.

Conserving Clay Tip #1: Water-efficient landscaping helps save water and can reduce your irrigation bill. Learn more at www.sjrwmd.com/water-conservation/ waterwise-landscaping

	(6) (A(6)),		, ,	
Base Charges (Prepaid)				\$0.00
Consumption Charges	0.0	Х	0.00	\$0.00
			CONTRACTOR OF THE STATE OF THE	and the contract of the contract of

Know your days! Lawn and landscape irrigation is allowed no more than two days per week on designated days during Daylight Savings Time. Visit www.sjrwmd.com/ wateringrestrictions to learn more.

			Rous -			en la companya de la La companya de la co	enter e entre en
Meter Number	Meter Size	Read Date	Days Billed		evious eading	Current Reading	Current Usage
70785051	1.5	06/06/22	34	2	4003	24118	115
Base Charge	s (Prepaid	j)					\$84.27
Consumption	n Charges	Tie	ri	85.0	Х	0.83	\$70.55
Proration Fa	ctor: 1.133	13 Tie Tie	. –	28.3 1.7	X X	1.63 2.46	\$46.13 \$4.18

Please pay \$205.12 by 6/30/2022 to avoid a \$3.00 late fee. Make checks payable to CLAY COUNTY UTILITY **AUTHORITY.**

Other Charges SJRWMD Cost Recovery Charge \$0.00 Capacity Fees (Prepaid) \$0.00 Deposit Interest Refund \$0.00 **Current Charges** \$205.13 Previous Balance \$-0.01 Late Charge (If Applicable) \$0.00 Your last payment of \$681.57 was posted to your account on 05/23/2022.

Please return this portion with payment



TOTAL AMOUNT DUE

Clay County Utility Authority 3176 Old Jennings Road Middleburg, Florida 32068

[Still Still marriage

Bill Date 06/09/22 **Current Charges** \$205.13 **Current Charges Past Due After** 06/30/22 Lend A Helping Hand (If Applicable) \$0.00 Previous Balance \$-0.01 Total Amount Due \$205.12

SOUTH VILLAGE COMMUNITY DEVELOPMENT DISTRICT

Customer #:00213095

3924-1 Eagle Landing Parkway Reclaimed Irrigation

Route #:MC05530000

Route Group:26

AND PRESSEE:

AYC0608B 2000000769 22/2 MAIL PAYMENT TO:

off 166 and 16

CLAY COUNTY UTILITY AUTHORITY 3176 OLD JENNINGS ROAD MIDDLEBURG, FL 32068

SOUTH VILLAGE COMMUNITY DEVELOPMENT DISTRICT C/O GMS-SF, LLC 3989 EAGLE LANDING PKWY **ORANGE PARK FL 32065-2641**



\$205.12

00213095 3 MC05530000 0000020512 0000000 06302022 0 0



Customer Name: SOUTH VILLAGE COMMUNITY DEVELOPMENT

DISTRICT Service Address: 3965-1 Eagle Landing Parkway Pool Tank

Bill Date: 06/09/2022

information.

Customer #: 00230632

Route #: MC05530013

			Water				
Meter Number	Meter Size	Read Date	Days Billed		evious eading	Current Reading	Current Usage
74320712	1.5	06/06/22	34		2437	2491	54
Base Charge	s (Prepaid	d) 06/	09/22 to	07/0	8/22		\$55.78
Consumption	Charges	Tie	r1 5	4.0	Х	2.06	\$111.24
Proration Fac	ctor: 1.133	3 Tie	r 2	0.0	X	0.00	\$0.00
		Tie	r 3	0.0	Х	0.00	\$0.00
		Tie	r 4	0.0	Х	0.00	\$0.00

Alternative Water Supply Surcharge

\$1.12

1

Are you prepared for hurricane season? Visit www.claycountygov.com/community/emergencymanagement/disaster-preparedness for more

Know your days! Lawn and landscape irrigation is allowed no more than two days per week on designated days during Daylight Savings Time. Visit www.sjrwmd.com/ wateringrestrictions to learn more.

Please pay \$169.23 by 6/30/2022 to avoid a \$3.00 late fee. Make checks payable to CLAY COUNTY UTILITY **AUTHORITY.**

Your last payment of \$105.37 was posted to your account on 05/23/2022.

Consumer Confidence and UCMR4 Reports are available at our office and online at: www.clayutility.org/wqr/OPG.pdf

Bill Summary

06/09/22

\$169.23

06/30/22

\$0.00

\$0.00

\$169.23

	Selwer			
Base Charges (Prepaid)				\$0.00
Consumption Charges	0.0	Х	4.60	\$0.00

Meter Number	Meter Size	Read Date	Days Billed		evious ading	Current Reading	Current Usage
		pageons are an inches agrees to the bridge					
Base Charg	jes (Prepaid)						\$0.00
Base Charg Consumption	.,	Tier	1	0.0	Х	0.00	\$0.00 \$0.00

Other Charges	
SJRWMD Cost Recovery Charge	\$1.09
Capacity Fees (Prepaid)	\$0.00
Deposit Interest Refund	\$0.00
Current Charges	\$169.23
Previous Balance	\$0.00
Late Charge (If Applicable)	\$0.00
TOTAL AMOUNT DUE	\$169.23

Please return this portion with payment



Clay County Utility Authority 3176 Old Jennings Road Middleburg, Florida 32068

SOUTH VILLAGE COMMUNITY DEVELOPMENT DISTRICT

3965-1 Eagle Landing Parkway Pool Tank

Customer #:00230632

Route #:MC05530013

Route Group:26

MAIL PAYMENT TO:

CLAY COUNTY UTILITY AUTHORITY 3176 OLD JENNINGS ROAD MIDDLEBURG, FL 32068

AYC0608B 2000000776 22/9

> SOUTH VILLAGE COMMUNITY DEVELOPMENT DISTRICT C/O GMS-SF, LLC 3989 EAGLE LANDING PKWY **ORANGE PARK FL 32065-2641**



Bill Date

Current Charges

Previous Balance

Total Amount Due

Current Charges Past Due After

Lend A Helping Hand (If Applicable)

00230632 3 MC05530013 0000016923 0000000 06302022 0 0

CCUA-1170-4



Customer Name: SOUTH VILLAGE COMMUNITY DEVELOPMENT

DISTRICT
Service Address: 3965-3 Eagle Landing Parkway Pool Tank

Bill Date: 06/09/2022

Customer #: 00230640

Route #: MC05530016

Meter Number	Meter Size	Read Date	Days Billed		revious eading	Current Reading	Current Usage
58535800	1.5	06/06/22	34		2457	12515	58
Base Charge	es (Prepaid	i) 06/	09/22 to	07/0	8/22		\$55.78
Consumptio	n Charges	Tie	r1 8	0.8	Х	2.06	\$119.48
Proration Fa	ctor: 1.133	3 Tie	r 2	0.0	Х	0.00	\$0.00
		Tie	r 3	0.0	Х	0.00	\$0.00
1		Tie	r 4	0.0	Х	0.00	\$0.00

Alternative Water Supply Surcharge \$1.12

	Siewer			
Base Charges (Prepaid)				\$0.00
Consumption Charges	0.0	Χ	4.60	\$0.00

Meter Number	Meter Size	Read Date	Days Billed		evious eading	Current Reading	Current Usage
Base Charg	es (Prepaid)						\$0,00
Consumption		Tier	1	0.0	Χ	0.00	\$0.00
Proration F	actor: 0.0000	Tier Tier		0.0	X X	0.00 00.0	\$0.00 \$0.00

Other Charges	
SJRWMD Cost Recovery Charge	\$1.09
Capacity Fees (Prepaid)	\$0.00
Deposit Interest Refund	\$0.00
Current Charges	\$177.47
Previous Balance	\$0.00
Late Charge (If Applicable)	\$0.00
TOTAL AMOUNT DUE	\$177.47

Are you prepared for hurricane season? Visit www.claycountygov.com/community/emergencymanagement/disaster-preparedness for more information.

Conserving Clay Tip #1: Water-efficient landscaping helps save water and can reduce your irrigation bill. Learn more at www.sirwmd.com/water-conservation/ waterwise-landscaping

Know your days! Lawn and landscape irrigation is allowed no more than two days per week on designated days during Daylight Savings Time. Visit www.sirwmd.com/ wateringrestrictions to learn more.

Please pay \$177.47 by 6/30/2022 to avoid a \$3.00 late fee. Make checks payable to CLAY COUNTY UTILITY AUTHORITY.

Your last payment of \$148,63 was posted to your account on 05/23/2022.

Consumer Confidence and UCMR4 Reports are available at our office and online at: www.clayutility.org/wgr/OPG.pdf

Please return this portion with payment



Clay County Utility Authority 3176 Old Jennings Road Middleburg, Florida 32068

SOUTH VILLAGE COMMUNITY DEVELOPMENT

3965-3 Eagle Landing Parkway Pool Tank

Customer #:00230640

Route #:MC05530016

Route Group:26

ANDID RESISEE

AYC0608B 2000000779 22/12

> SOUTH VILLAGE COMMUNITY DEVELOPMENT DISTRICT C/O GMS-SF, LLC 3989 EAGLE LANDING PKWY **ORANGE PARK FL 32065-2641**



Bill Summarry

Bill Date 06/09/22 **Current Charges** \$177.47 06/30/22 **Current Charges Past Due After** Lend A Helping Hand (If Applicable) \$0.00 **Previous Balance** \$0.00 **Total Amount Due** \$177.47

MANU PAYAMENTI TO

0.000 0.000 0.000 0.000 0.000 0.000 0.000 0.000 0.000 0.000 0.00000 0.0000 0.0000 0.0000 0.0000 0.0000 0.0000 0.0000 0.0000 0.000



Customer Name:

SOUTH VILLAGE COMMUNITY DEVELOPMENT

DISTRICT
Service Address: 3975 Eagle Landing Parkway Residents Club

Bill Date: 06/09/2022

Customer #: 00230641

Route #: MC05530017

Meter Number	Meter Size	Read Date	Days Billed		evious eading	Current Reading	Current Usage
70003711	1.5	06/06/22	34	-	1798	1813	15
Base Charge	s (Prepaid	1) 06/	09/22 to (07/0	8/22		\$55.78
Consumption	n Charges	Tie	r1 1	5.0	Х	2.06	\$30.90
Proration Fa	ctor: 1.133	3 Tie	r 2	0.0	Х	0.00	\$0.00
		Tie	r3 (0.0	Х	0.00	\$0.00
		Tie	r4 1	0.0	Х	0.00	\$0.00

Alternative Water Supply Surcharge

\$1.12

Dave Charles (Denseld)	<u>्राक्षतंत्रला</u>			# 10 P O 4
Base Charges (Prepaid) Consumption Charges	15.0	Х	4.60	\$126.31 \$69.00
	Reuse	,,,,,,,,,,,,,,,,,,,,,,,,,,,,,,,,,,,,,,,	i.	

Meter Number	Meter Size	Read Date	Days Billed		evious eading	Current Reading	Current Usage
Base Charg	es (Prepaid)		····				\$0.00
Consumption		Tier	1	0.0	Х	0.00	\$0.00
Proration Fa	actor: 0.0000	Tier	2	0.0	Х	0.00	\$0.00
		Tier	3	0.0	Х	0.00	\$0.00

Other Charges	
SJRWMD Cost Recovery Charge	\$1.09
Capacity Fees (Prepaid)	\$0.00
Deposit Interest Refund	\$0.00
Current Charges	\$284.20
Previous Balance	\$0.00
Late Charge (If Applicable)	\$0.00
TOTAL AMOUNT DUE	\$284.20

Are you prepared for hurricane season? Visit www.claycountygov.com/community/emergencymanagement/disaster-preparedness for more information.

Conserving Clay Tip #1: Water-efficient landscaping helps save water and can reduce your irrigation bill. Learn more at www.sjrwmd.com/water-conservation/ waterwise-landscaping

Know your days! Lawn and landscape irrigation is allowed no more than two days per week on designated days during Daylight Savings Time. Visit www.sirwmd.com/ wateringrestrictions to learn more.

Please pay \$284.20 by 6/30/2022 to avoid a \$3.00 late fee. Make checks payable to CLAY COUNTY UTILITY **AUTHORITY.**

Your last payment of \$230.92 was posted to your account on 05/23/2022.

Consumer Confidence and UCMR4 Reports are available at our office and online at: www.clavutility.org/wgr/OPG.pdf

Bill Simmone

06/09/22

\$284.20

06/30/22

\$0.00

\$0.00

\$284.20

Please return this portion with payment



Clay County Utility Authority 3176 Old Jennings Road Middleburg, Florida 32068

SOUTH VILLAGE COMMUNITY DEVELOPMENT

CCUA-1170-4

3975 Eagle Landing Parkway Residents Club

Customer #:00230641

Route #:MC05530017

Route Group:26

AND DIRECTED

MAIL PAYMENT TO

CLAY COUNTY UTILITY AUTHORITY 3176 OLD JENNINGS ROAD MIDDLEBURG, FL 32068

AYC0608B 2000000780 22/13

> SOUTH VILLAGE COMMUNITY DEVELOPMENT DISTRICT C/O GMS-SF, LLC 3989 EAGLE LANDING PKWY **ORANGE PARK FL 32065-2641**



Bill Date

Current Charges

Previous Balance

Total Amount Due

Current Charges Past Due After Lend A Helping Hand (If Applicable)

00230641 1 MC05530017 0000028420 0000000 06302022 0 0



Customer Name:

SOUTH VILLAGE COMMUNITY DEVELOPMENT

DISTRICT Service Address: 3979 Eagle Landing Parkway Athletic Club Bill Date: 06/09/2022

Customer #: 00230642

Route #: MC05530019

Meter Number	Meter Size	Read Date	Days Billed		revious leading	Current Reading	Current Usage
69850354	1.5	08/06/22	34		761	767	6
Base Charge	s (Prepald) 06/	09/22 to	07/0	8/22		\$55.78
Consumption	Charges	Tie	r 1	6.0	Х	2.06	\$12.36
Proration Fa	ctor: 1.133	3 Tie	r 2	0.0	Χ	0.00	\$0.00
		Tle	r 3	0.0	Χ	0.00	\$0,00
		Tie	r 4	0.0	Х	0.00	\$0.00

Alternative Water Supply Surcharge

\$1.12

	Sewer			
Base Charges (Prepaid)				\$126.31
Consumption Charges	6.0	Х	4.60	\$27.60
	(D) November			

Meter Number	Meter Size	Read Date	Days Billed		evious ading	Current Reading	Current Usage
Base Charg	jes (Prepaid)						\$0.00
Consumption	on Charges	Tier	1	0.0	Х	0.00	\$0.00
	actor: 0.0000	Tier	2	0.0	Х	0.00	\$0.00
Proration Fa							

Other Charges	
SJRWMD Cost Recovery Charge	\$1.09
Capacity Fees (Prepaid)	\$0.00
Deposit Interest Refund	\$0.00
Current Charges Previous Balance Late Charge (If Applicable)	\$224.26 \$0.00 \$0.00
TOTAL AMOUNT DUE	\$224.26

Are you prepared for hurricane season? Visit www.claycountygov.com/community/emergency-management/disaster-preparedness for more information.

Conserving Clay Tip #1: Water-efficient landscaping helps save water and can reduce your irrigation bill. Learn more at www.sjrwmd.com/water-conservation/waterwise-landscaping

Know your days! Lawn and landscape irrigation is allowed no more than two days per week on designated days during Daylight Savings Time. Visit www.sjrwmd.com/ wateringrestrictions to learn more.

Please pay \$224.26 by 6/30/2022 to avoid a \$3.00 late fee. Make checks payable to CLAY COUNTY UTILITY AUTHORITY.

Your last payment of \$230.92 was posted to your account on 05/23/2022.

Consumer Confidence and UCMR4 Reports are available at our office and online at: www.clayutility.org/wqr/OPG.pdf

Please return this portion with payment



Clay County Utility Authority 3176 Old Jennings Road Middleburg, Florida 32068

SOUTH VILLAGE COMMUNITY DEVELOPMENT DISTRICT

3979 Eagle Landing Parkway Athletic Club

Customer #:00230642 Route #:MC05530019

Route Group:26

Bill Summany

Bill Date	06/09/22
Current Charges	\$224.26
Current Charges Past Due After	06/30/22
Lend A Helping Hand (If Applicable)	\$0.00
Previous Balance	\$0.00
Total Amount Due	\$224.26

AVOIDIRIESISIEIE

AYC0608B 2000000781 22/14 MAIL PAYMENT TO:

ւկնելերիկիկույնիքուրկիրկենիկիկիկիկիներիիութերի

CLAY COUNTY UTILITY AUTHORITY 3176 OLD JENNINGS ROAD MIDDLEBURG, FL 32068

SOUTH VILLAGE COMMUNITY DEVELOPMENT DISTRICT C/O GMS-SF, LLC 3989 EAGLE LANDING PKWY ORANGE PARK FL 32065-2641



00230642 4 MC05530019 0000022426 0000000 06302022 0 0



Customer Name: SOUTH VILLAGE COMMUNITY DEVELOPMENT DISTRICT
Service Address: 3973 Eagle Landing Parkway Reclaimed Irrigation

Bill Date: 06/09/2022

Customer #: 00220803

Route #: MC05530008

Meter Number	Meter Size	Read Date	Days Billed	-	revious eading	Current Reading	Current Usage
Base Charg	es (Prepaid)	06	6/09/22 to	07/0	8/22		\$0.00
Consumption	on Charges	Ti	er 1	0.0	Х	0.00	\$0.00
Proration F	Proration Factor: 0.0000		er 2	0.0	Х	0.00	\$0.00
		TI	er 3	0.0	Х	0.00	\$0.00
		TI	er 4	0.0	Х	0.00	\$0.00
Alternative Water Supply Surcharge							

www.claycountygov.com/community/emergencymanagement/disaster-preparedness for more information.

Are you prepared for hurricane season? Visit

Conserving Clay Tip #1: Water-efficient landscaping helps save water and can reduce your irrigation bill. Learn more at www.sirwmd.com/water-conservation/ waterwise-landscaping

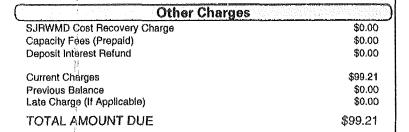
Know your days! Lawn and landscape irrigation is allowed no more than two days per week on designated days during Daylight Savings Time. Visit www.sirwmd.com/ wateringrestrictions to learn more.

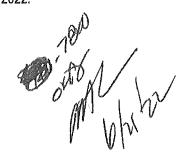
Sewer \$0.00 Base Charges (Prepaid) Х \$0.00 Consumption Charges 0.0 0.00

Please pay \$99.21 by 6/30/2022 to avoid a \$3.00 late fee. Make checks payable to CLAY COUNTY UTILITY AUTHORITY.

Meter Number	Meter Size	Read Date	Days Billed		evious eading	Current Reading	Current Usage
68417690	1.5	06/06/22	34	6	5503	6521	18
Base Charge	s (Prepaid	I)					\$84.2
Consumption		Tie	ir 1	18.0	X	0.83	\$14.9
Proration Fac	tor: 1.133		r 2 ir 3	0.0	X X	1.63 2.46	\$0.00 \$0.00

Your last payment of \$134.07 was posted to your account on 05/23/2022.





Please return this portion with payment



Clay County Utility Authority 3176 Old Jennings Road Middleburg, Florida 32068

Bill Summaray

Bill Date	06/09/22
Current Charges	\$99.21
Current Charges Past Due After	06/30/22
Lend A Helping Hand (If Applicable)	\$0.00
Previous Balance	\$0.00
Total Amount Due	\$99.21

SOUTH VILLAGE COMMUNITY DEVELOPMENT

3973 Eagle Landing Parkway Reclaimed Irrigation

Customer #:00220803

Route #:MC05530008

Route Group:26

ADDRESSES.

IMAIL PAYMENT TO:

AYC0608B 2000000773 22/6

ottebigggffdtoreftjaleitelbidefeligfgfaloggglegangterdeetheban

SOUTH VILLAGE COMMUNITY DEVELOPMENT DISTRICT C/O GMS-SF, LLC 3989 EAGLE LANDING PKWY ORANGE PARK FL 32065-2641





Customer Name:

SOUTH VILLAGE COMMUNITY DEVELOPMENT

Bill Date: 06/09/2022

Customer #: 00229064

DISTRICT Service Address: 3979-2 Eagle Landing Parkway Irrigation

Route #: MC05530018

Meter " Number	Meter Size	Read Date	Days Billed		evious eading	Current Reading	Current Usage
70003696	1.5	06/06/22	34	1	1697	12422	725
Base Charge	s (Prepaid	i) 06/	09/22 to	07/08	8/22		\$55.78
Consumption	Charges	eiT	r 1	56.7	Х	1.54	\$87.32
Proration Fac	ctor: 1,133	3 Tie	r 2	85.0	X	3.88	\$329.80
		Tie	r3 1	41.6	Х	5.03	\$712.25
,		Tie	r4 4	41.7	Х	6.45	\$2,848.97

Alternative Water Supply Surcharge

\$1.12

	narges 0.0 X 0.00 \$0.00			
Base Charges (Prepaid)				\$0.00
Consumption Charges	0.0	X	0.00	\$0.00
		A CONTRACTOR STORY		on Award August Total Column

Meter Number	Meter Size	Read Date	Days Billed		evious ading	Current Reading	Current Usage
Base Charg	es (Prepaid)		daning garage	tradrati Aventi Avi	C-1999) AND ADDRESS OF THE PERSONS ASSESSMENT ASS	Age and the second device	\$0.00
Consumption	n Charges	Tier	1	0.0	Х	0.00	\$0.00
Proration Factor: 0.0000		Tier	2	0.0	Х	0.00	\$0.00
	,	Tier	3	0.0	Х	0.00	\$0.00

Other Charges	
SJRWMD Cost Recovery Charge	\$1.09
Capacity Fees (Prepaid)	\$0.00
Deposit Interest Refund	\$0.00
Current Charges	\$4,036.33
Previous Balance	\$0.00
Late Charge (If Applicable)	\$0.00
TOTAL AMOUNT DUE	\$4,036.33

Are you prepared for hurricane season? Visit www.claycountygov.com/community/emergencymanagement/disaster-preparedness for more information.

Conserving Clay Tip #1: Water-efficient landscaping helps save water and can reduce your irrigation bill. Learn more at www.sjrwmd.com/water-conservation/ waterwise-landscaping

Know your days! Lawn and landscape irrigation is allowed no more than two days per week on designated days during Daylight Savings Time. Visit www.sjrwmd.com/ wateringrestrictions to learn more.

Please pay \$4036.33 by 6/30/2022 to avoid a \$3.00 late fee. Make checks payable to CLAY COUNTY UTILITY **AUTHORITY.**

Your last payment of \$3610.19 was posted to your account on 05/23/2022.

Consumer Confidence and UCMR4 Reports are available at our office and online at:

Elli Suramay

06/09/22

\$4,036,33

06/30/22

\$4.036.33

\$0.00

\$0.00

www.clayutility.org/wqr/OPG.pg

Bill Date

Current Charges

Previous Balance

Total Amount Due

Current Charges Past Due After

Lend A Helping Hand (If Applicable)

Please return this portion with payment



Clay County Utility Authority 3176 Old Jennings Road Middleburg, Florida 32068

SOUTH VILLAGE COMMUNITY DEVELOPMENT DISTRICT

Customer #:00229064 Route #:MC05530018 **Aoute Group:26**

3979-2 Eagle Landing Parkway Irrigation

AIDIDIRESISEE:

MAIL PAYMENT TO:

AYC0608B 2000000775 22/8

SOUTH VILLAGE COMMUNITY DEVELOPMENT DISTRICT C/O GMS-SF, LLC 3989 EAGLE LANDING PKWY **ORANGE PARK FL 32065-2641**





Customer Name: SOUTH VILLAGE CDD DBA EAGLE LANDING

Service Address: 953 Tynes Blvd Reclaimed Irrigation

Bill Date: 06/09/2022

Customer #: 00589637

Route #: MC05532929

Meter Number	Meter Size	Read Date	Days Billed		revious eading	Current Reading	Current Usage
		H-CORDER LIMITED CONTROL		-			Arrennehmelseth dambant determents
Base Charge	es (Prepaid)	06	/09/22 to	07/0	8/22		\$0.00
Consumption	n Charges	Tie	er 1	0.0	Х	0.00	\$0.00
Proration Fa	ctor: 0.0000	Tie	ər 2	0.0	Х	0.00	\$0.00
	Tie	er 3	0.0	Х	0.00	\$0.00	
		Tie	ər 4	0.0	Х	0.00	\$0.00

	Sewer			
Base Charges (Prepaid)				\$0.00
Consumption Charges	0.0	Χ	0.00	\$0.00
	Reguera			-

			Reuse)			
Meter Number	Meter Size	Read Date	Days Billed		evious ading	Current Reading	Current Usage
67643619	.75	08/06/22	34		123	128	5
Base Charge	s (Prepaid	i)			-,,,,,,,,,,,,,,,,,,,,,,,,,,,,,,,,,,,,,,	THE RESERVE OF THE PARTY OF THE	\$25,31
Consumption		Tie	r 1	5.0	Χ	0.83	\$4.15
Proration Fac	otor: 1.133		or 2 or 3	0.0	X X	1.63 2.46	\$0.00 \$0.00

Other Charges	
SJRWMD Cost Recovery Charge	\$0.00
Capacity Fees (Prepaid)	\$0.00
Deposit Interest Refund	\$0.00
Current Charges	\$29.46
Previous Balance	\$0.00
Late Charge (If Applicable)	\$0.00
TOTAL AMOUNT DUE	\$29.46

Are you prepared for hurricane season? Visit www.clavcountvgov.com/communitv/emergencymanagement/disaster-preparedness for more information.

Conserving Clay Tip #1: Water-efficient landscaping helps save water and can reduce your irrigation bill. Learn more at www.sjrwmd.com/water-conservation/ waterwise-landscaping

Know your days! Lawn and landscape irrigation is allowed no more than two days per week on designated days during Daylight Savings Time. Visit www.sjrwmd.com/ wateringrestrictions to learn more.

Please pay \$29.46 by 6/30/2022 to avoid a \$3.00 late fee. Make checks payable to CLAY COUNTY UTILITY **AUTHORITY.**

Your last payment of \$26.14 was posted to your account on 05/23/2022.

Phase 5:6 Maint

Please return this portion with payment



Clay County Utility Authority 3176 Old Jennings Road Middleburg, Florida 32068

SOUTH VILLAGE CDD DBA EAGLE LANDING

Customer #:00589637

953 Tynes Blvd Reclaimed Irrigation

Route #:MC05532929 Route Group:27

ADDRESSEE:

AYC0608B 6866 1 AV 0.426 7000006931 00.0018.0159 6866/1



SOUTH VILLAGE CDD DBA EAGLE LANDING 3989 EAGLE LANDING PKWY ORANGE PARK FL 32065-2641



Bill Summary

Bill Date	06/09/22
Current Charges	\$29.46
Current Charges Past Due After	08/30/22
Lend A Helping Hand (If Applicable)	\$0.00
Previous Balance	\$0.00
Total Amount Due	\$29.46

xH98H6gggfxegfffx6xH6ftfff8ggjf6frggggbggggffrqggeorferig



SOUTH VILLAGE CDD DBA EAGLE LANDING Customer Name: Bill Date: 06/09/2022 Customer #: 00589635 Route #: MC05560746

Service Address: 988 Tynes Blvd Reclaimed Irrigation

Are you pre	epared for nurricane season? Visit
www.clayco	ountygov.com/community/emergency-
manageme	nt/disaster-preparedness for more
information	* 7

Conserving Clay Tip #1: Water-efficient landscaping helps save water and can reduce your irrigation bill. Learn more at www.sjrwmd.com/water-conservation/ waterwise-landscaping

Know your days! Lawn and landscape irrigation is allowed no more than two days per week on designated days during Daylight Savings Time. Visit www.sirwmd.com/ wateringrestrictions to learn more.

Please pay \$85.22 by 6/30/2022 to avoid a \$3.00 late fee. Make checks payable to CLAY COUNTY UTILITY **AUTHORITY.**

Your last payment of \$53.75 was posted to your account on 05/23/2022.

010.11

Meter Number	Meter Size	Read Date	Days Billed		revious eading	Current Reading	Current Usage
				A710	~ /AA	82.14 14 11 1 12 12 14 10 11 14 14 14 14 14 1 14 14 14 14 14 14 14 14 14 14 14 14 14	
	es (Prepaid)	-	i/09/22 to				\$0.00
Consumptio	n Charges	Ti	er 1	0.0	Х	0.00	\$0.00
Proration Fa	actor: 0.0000	Ti	er 2	0.0	Х	0.00	\$0.00
·		TI	er 3	0.0	Х	0.00	\$0.00
		Ti	er 4	0.0	Х	0.00	\$0.00
Altamativa	Water Supply	Surchard	10				\$0.00

Motor	Mater	Dood	Dave	Province	Current	Current
			Reuse			- 6
Consump	otion Charges		0.0	Х	0.00	\$0.00
Base Charges (Prepaid)						\$0.00
A THE PERSON NAMED IN COLUMN TWO IS NOT THE OWNER.	shight and property of the second				- AND THE PROPERTY OF THE PARTY	

Meter Number	Meter Size	Read Date	Days Billed		evious eading	Current Reading	Current Usage
87777243	†	06/08/22	34		358	403	47
Base Charge	s (Prepaid	i)					\$42.13
Consumption		Tie	r 1	41.9	Х	0.83	\$34.78
Proration Fac	otor: 1.133	3 Tie	r 2	5.1	Х	1.63	\$8.31
		Tie	r 3	0.0	Х	2.46	\$0.00

Other Charges	
SJRWMD Cost Recovery Charge	\$0.00
Capacity Fees (Prepaid)	\$0.00
Deposit Interest Refund	\$0.00
Current Charges	\$85.22
Previous Balance	\$0.00
Late Charge (If Applicable)	\$0.00
TOTAL ÂMOUNT DUE	\$85.22

Please return this portion with payment



Clay County Utility Authority 3176 Old Jennings Road Middleburg, Florida 32068

SOUTH VILLAGE CDD DBA EAGLE LANDING

Customer #:00589635

988 Tynes Blvd Reclaimed Irrigation

Route #:MC05560746 Route Group:26

AND DESIGNET

AYC0608B 6864 1 AV 0.426 7000006929 00.0018.0157 6864/1



SOUTH VILLAGE CDD DBA EAGLE LANDING 3989 EAGLE LANDING PARKWAY ORANGE PARK FL 32065-2641



BIII Surmanay

Bill Date	06/09/22
Current Charges	\$85.22
Current Charges Past Due After	06/30/22
Lend A Helping Hand (If Applicable)	\$0.00
Previous Balance	\$0.00
Total Amount Due	\$85.22



SOUTH VILLAGE CDD DBA EAGLE LANDING

Bill Date: 06/09/2022

Customer #: 00589665

Service Address: 1003 Oakland Hills Reclaimed Irrigation

Route #: MC05532254

Meter Number	Meter Size	Read Date	Days Billed		evious eading	Current Reading	Current Usage
Base Charg	jes (Prepaid)	0€	3/09/22 to	07/0	8/22		\$0.00
Consumption	on Charges	TI	er 1	0.0	X	0.00	\$0.00
Proration Factor: 0.0000		Ti	er 2	0.0	X	0.00	\$0.00
*		TI	er 3	0.0	Х	0.00	\$0.00
		Ti	er 4	0.0	Х	0.00	\$0.00

Are you prepared for hurricane season? Visit www.claycountygov.com/community/emergencymanagement/disaster-preparedness for more information.

Sewar Base Charges (Prepaid) \$0.00 Х 0.00 \$0.00 Consumption Charges 0.0

Conserving Clay Tip #1: Water-efficient landscaping helps save water and can reduce your irrigation bill. Learn more at www.sirwmd.com/water-conservation/ waterwise-landscaping

Know your days! Lawn and landscape irrigation is allowed no more than two days per week on designated days during Daylight Savings Time. Visit www.sirwmd.com/ wateringrestrictions to learn more.

Reuse Meter Current Current Meter Read Days Previous Number Size Date Billed Reading Reading Usage 67643620 .75 06/08/22 34 901 942 41 \$25.31 Base Charges (Prepaid) Х \$20.67 0.83 Consumption Charges Tier 1 24.9 Proration Factor: 1.1333 Tier 2 Х 1.63 \$14.83 9.1 x Tier 3 7.0 2.46 \$17.22

Please pay \$78.03 by 6/30/2022 to avoid a \$3.00 late fee. Make checks payable to CLAY COUNTY UTILITY **AUTHORITY.**

Your last payment of \$33.61 was posted to your account on 05/23/2022.

Other Charges \$0.00 SJRWMD Cost Recovery Charge \$0,00 Capacity Fees (Prepaid) Deposit Interest Refund \$0.00 **Current Charges** \$78.03 Previous Balance \$0.00 Late Charge (If Applicable) \$0.00 TOTAL AMOUNT DUE \$78.03 Phuse 536 Maint 478.03 Author

Please return this portion with payment

Clay County Utility Authority 3176 Old Jennings Road Middleburg, Florida 32068

BIII COMMINGRAY

Bill Date 06/09/22 Current Charges \$78.03 06/30/22 **Current Charges Past Due After** Lend A Helping Hand (If Applicable) \$0.00 \$0.00 **Previous Balance Total Amount Due** \$78.03

SOUTH VILLAGE CDD DBA EAGLE LANDING

Customer #:00589665

1003 Oakland Hills Reclaimed Irrigation

Route #:MC05532254

Route Group:27

WINDHAMA

AYC0608B 6863 1 AV 0.426

7000006928 00.0018.0156 6863/1



SOUTH VILLAGE CDD DBA EAGLE LANDING 3989 EAGLE LANDING PKWY **ORANGE PARK FL 32065-2641**



MAIL PAYMENT TO:

x # 1 | # 1 | # 1 | # 1 | # 1 | # 1 | # 1 | # 1 | # 1 | # 1 | # 1 | # 1 | # 1 | # 1 | # 1 | # 1 | # 1 | # 1 | # 1 | # 1 | # 1 | # 1 | # 1 | # 1 | # 1 | # 1 | # 1 | # 1 | # 1 | # 1 | # 1 | # 1 | # 1 | # 1 | # 1 | # 1 | # 1 | # 1 | # 1 | # 1 | # 1 | # 1 | # 1 | # 1 | # 1 | # 1 | # 1 | # 1 | # 1 | # 1 | # 1 | # 1 | # 1 | # 1 | # 1 | # 1 | # 1 | # 1 | # 1 | # 1 | # 1 | # 1 | # 1 | # 1 | # 1 | # 1 | # 1 | # 1 | # 1 | # 1 | # 1 | # 1 | # 1 | # 1 | # 1 | # 1 | # 1 | # 1 | # 1 | # 1 | # 1 | # 1 | # 1 | # 1 | # 1 | # 1 | # 1 | # 1 | # 1 | # 1 | # 1 | # 1 | # 1 | # 1 | # 1 | # 1 | # 1 | # 1 | # 1 | # 1 | # 1 | # 1 | # 1 | # 1 | # 1 | # 1 | # 1 | # 1 | # 1 | # 1 | # 1 | # 1 | # 1 | # 1 | # 1 | # 1 | # 1 | # 1 | # 1 | # 1 | # 1 | # 1 | # 1 | # 1 | # 1 | # 1 | # 1 | # 1 | # 1 | # 1 | # 1 | # 1 | # 1 | # 1 | # 1 | # 1 | # 1 | # 1 | # 1 | # 1 | # 1 | # 1 | # 1 | # 1 | # 1 | # 1 | # 1 | # 1 | # 1 | # 1 | # 1 | # 1 | # 1 | # 1 | # 1 | # 1 | # 1 | # 1 | # 1 | # 1 | # 1 | # 1 | # 1 | # 1 | # 1 | # 1 | # 1 | # 1 | # 1 | # 1 | # 1 | # 1 | # 1 | # 1 | # 1 | # 1 | # 1 | # 1 | # 1 | # 1 | # 1 | # 1 | # 1 | # 1 | # 1 | # 1 | # 1 | # 1 | # 1 | # 1 | # 1 | # 1 | # 1 | # 1 | # 1 | # 1 | # 1 | # 1 | # 1 | # 1 | # 1 | # 1 | # 1 | # 1 | # 1 | # 1 | # 1 | # 1 | # 1 | # 1 | # 1 | # 1 | # 1 | # 1 | # 1 | # 1 | # 1 | # 1 | # 1 | # 1 | # 1 | # 1 | # 1 | # 1 | # 1 | # 1 | # 1 | # 1 | # 1 | # 1 | # 1 | # 1 | # 1 | # 1 | # 1 | # 1 | # 1 | # 1 | # 1 | # 1 | # 1 | # 1 | # 1 | # 1 | # 1 | # 1 | # 1 | # 1 | # 1 | # 1 | # 1 | # 1 | # 1 | # 1 | # 1 | # 1 | # 1 | # 1 | # 1 | # 1 | # 1 | # 1 | # 1 | # 1 | # 1 | # 1 | # 1 | # 1 | # 1 | # 1 | # 1 | # 1 | # 1 | # 1 | # 1 | # 1 | # 1 | # 1 | # 1 | # 1 | # 1 | # 1 | # 1 | # 1 | # 1 | # 1 | # 1 | # 1 | # 1 | # 1 | # 1 | # 1 | # 1 | # 1 | # 1 | # 1 | # 1 | # 1 | # 1 | # 1 | # 1 | # 1 | # 1 | # 1 | # 1 | # 1 | # 1 | # 1 | # 1 | # 1 | # 1 | # 1 | # 1 | # 1 | # 1 | # 1 | # 1 | # 1 | # 1 | # 1 | # 1 | # 1 | # 1 | # 1 | # 1 | # 1 | # 1 | # 1 | # 1 | # 1 | # 1 | # 1 | # 1 | # 1 | # 1 | # 1 | # 1 | # 1 | # 1 | # 1 | # 1



Customer Name: SOUTH VILLAGE CDD Bill Date: 06/09/2022 Customer #: 00589118
Service Address: 932 Tynes Bivd Reclaimed Irrigation Route #: MC05560744

Meter Meter Number Size	Read Date	Days Billed		revious leading	Current Reading	Current Usage
Base Charges (Prepaid)	06/	09/22 to	07/0	8/22		\$0.00
Consumption Charges	Tie	r 1	0.0	Х	0.00	\$0.00
Proration Factor: 0.0000	Tie	r 2	0.0	Х	0.00	\$0.00
1	Tie	r 3	0.0	Х	0.00	\$0.00
r	Tie	r 4	0.0	X	0.00	\$0.00

	Sewer			
Base Charges (Prepaid) Consumption Charges	0.0	х	0.00	\$0.00 \$0.00
	Pennso			

Meter Number	Meter Size	Read Date	Days Billed		evious eading	Current Reading	Current Usage
72979832	2	06/06/22	34	2	2410	2898	488
Base Charge	s (Prepaid	l)		***************************************			\$134.81
Consumption	Charges	Tie	r 1	136.0	Х	0.83	\$112.88
Proration Fac	ctor: 1.133	3 Tie	r 2 r 3	45.3 306.7	X X	1.63 2.46	\$73.84 \$754.48

Other Charge	s
SJRWMD Cost Recovery Charge	\$0.00
Capacity Fees (Prepaid)	\$0.00
Deposit Interest Refund	\$0.00
Current Charges	\$1,076.01
Previous Balance	\$0.00
Late Charge (If Applicable)	\$0.00
TOTAL AMOUNT DUE	\$1,076.01

Are you prepared for hurricane season? Visit www.claycountygov.com/community/emergency-management/disaster-preparedness for more information.

Conserving Clay Tip #1: Water-efficient landscaping helps save water and can reduce your irrigation bill. Learn more at www.sjrwmd.com/water-conservation/waterwise-landscaping

Know your days! Lawn and landscape irrigation is allowed no more than two days per week on designated days during Daylight Savings Time. Visit www.sjrwmd.com/wateringrestrictions to learn more.

Please pay \$1076.01 by 6/30/2022 to avoid a \$3.00 late fee. Make checks payable to CLAY COUNTY UTILITY AUTHORITY.

Your last payment of \$504.01 was posted to your account on 05/23/2022.

Phuse 596 Moint

6.27.22

Please return this portion with payment



Clay County Utility Authority 3176 Old Jennings Road Middleburg, Florida 32068

SOUTH VILLAGE CDD

Customer #:00589118

932 Tynes Blvd Reclaimed Irrigation

Route #:MC05560744
Route Group:26

Addites see

AYCO608B 6862 2 AV 0.426 7000006927 00.0018.0155 6862/4

> SOUTH VILLAGE CDD DBA: EAGLE LANDING 3989 EAGLE LANDING PKWY ORANGE PARK FL 32065-2641



Fill Summarry

 Bill Date
 06/09/22

 Current Charges
 \$1,076.01

 Current Charges Past Due After
 06/30/22

 Lend A Helping Hand (If Applicable)
 \$0.00

 Previous Balance
 \$0.00

 Total Amount Due
 \$1,076.01

MAIL PAYMENT TO:



Customer Name: SOUTH VILLAGE CDD Bill Date: 06/09/2022
Service Address: 932 Tynes Blvd

Customer #: 00589114 Route #: MC05560742

Meter Number	Meter Size	Read Date	Days Billed	-	revious leading	Current Reading	Current Usage
88835384	1	06/06/22	34	••••••	30	37	7
Base Charge	s (Prepaid)	06	/09/22 to	07/0	8/22		\$27.92
Consumption	Charges	Tie	er 1	7.0	Х	2.06	\$14.42
Proration Fac	ctor: 1.1333	Tie	er 2	0.0	Х	0.00	\$0.00
		Tie	er 3	0.0	Х	0.00	\$0.00
Ì		Tie	er 4	0.0	Х	0.00	\$0.00
Alternative V	ater Suppl	y Surcharg	0				\$1,12

	herwer -		and the second second	
Base Charges (Prepaid)				\$63.17
Consumption Charges	7.0	X	4.60	\$32.20

			leus)			
Meter Number	Meter Size	Read Date	Days Billed		evious eding	Current Reading	Current Usage
Base Charg	es (Prepaid)						\$0.00
Consumption		Tier	1	0.0	Х	0.00	\$0.00
Proration Fa	actor: 0.0000	Tier Tier	-	0.0	X X	0.00 0.00	\$0.00 \$0.00

Other Charges	
SJRWMD Cost Recovery Charge	\$1.09
Capacity Fees (Prepaid)	\$0.00
Deposit Interest Refund	\$0.00
· ·	
Current Charges	\$139.92
Previous Balance	\$0.00
Late Charge (If Applicable)	\$0.00
TOTAL AMOUNT DUE	\$139.92

Are you prepared for hurricane season? Visit www.claycountygov.com/community/emergency-management/disaster-preparedness for more information.

Conserving Clay Tip #1: Water-efficient landscaping helps save water and can reduce your irrigation bill. Learn more at www.sjrwmd.com/water-conservation/waterwise-landscaping

Know your days! Lawn and landscape irrigation is allowed no more than two days per week on designated days during Daylight Savings Time. Visit www.sjrwmd.com/ wateringrestrictions to learn more.

Please pay \$139.92 by 6/30/2022 to avoid a \$3.00 late fee. Make checks payable to CLAY COUNTY UTILITY AUTHORITY.

Your last payment of \$126.60 was posted to your account on 05/23/2022.

Consumer Confidence and UCMR4 Reports are available at our office and online at:

www.clayutility.org/wqr/OPG.pdf

Bill Date

Current Charges

Previous Balance

Total Amount Due

Current Charges Past Due After

Lend A Helping Hand (If Applicable)

Phase 5:6 Maint

Bill Summary

Please return this portion with payment



Clay County Utility Authority 3176 Old Jennings Road Middleburg, Florida 32068

ANDIDIRIESISIEE:

SOUTH VILLAGE CDD

932 Tynes Blvd

Customer #:00589114

Route #:MC05560742

Route Group:26

MAIL PAYMENT TO:

06/09/22

\$139.92

06/30/22

\$139.92

\$0.00

\$0.00

AYC0608B 6862 2 AV 0.426 7000006926 00.0018.0155 6862/3

SOUTH VILLAGE CDD DBA: EAGLE LANDING 3989 EAGLE LANDING PKWY ORANGE PARK FL 32065-2641



sfg18tqqqff4jssqt|felstbffqflffftqqff3fefjqqqfftsqffsqrqfeetqedsq

South Village CDDUtility Schedule

Clay County Utility Authority

Account#	Service Address	May-22
00213095	3924-1 Eagle Landing Pkwy	\$ 205.12
00213119	3988-1 Eagle Landing Parkway	\$ 109.17
00215602	3968-1 Eagle Landing Parkway	\$ 161.37
00220803	3973 Eagle Landing Parkway	\$ 99.21
00222067	3989 Eagle Landing Parkway	\$ 500.00
00229064	3979-2 Eagle Landing Parkway	\$ 4,036.33
00230632	3965-1 Eagle Landing Parkway	\$ 169.23
00230638	3965-2 Eagle Landing Parkway	\$ 204.67
00230640	3965-3 Eagle Landing Parkway	\$ 177.47
00230641	3975 Eagle Landing Parkway	\$ 284.20
00230642	3979 Eagle Landing Parkway	\$ 224.26
00235500	4108-1 Eagle Landing Parkway Irr	\$ 33.61
00233750	1433-1 Eagle Landing Parkway	\$ 166.59
00502768	2180 Club Lake Drive Reclaimed Irr	\$ 21.83
00556739	1294 Autumn Pines Drive	\$ 42.74
00589114	932 Tynes Blvd	\$ 139.92
00589118	932 Tynes Blvd - Recl Irr	\$ 1,076.01
00589635	988 Tynes Blvd - Recl Irr	\$ 85.22
00589637	953 Tynes Blvd - Recl Irr	\$ 29.46
00589665	1003 Oakland Hills - Recl Irr	\$ 78.03
		\$ 7,844.44

Vendor#38	
001.320.57200.43100	\$ 6,435.80
001.320.57200.46600	\$ 1,408.64
	\$ 7,844.44



\$1.12

Customer Name: South Village Community Development District

Service Address: 3965-2 Eagle Landing Parkway Irrigation

Bill Date: 6/9/2022

Customer# 00230638

MC05530015 Route #

		V	<i>Nater</i>				
Meter	Meter	Read	Days	Pre	vious	Current	Current
Number	Size	Date	Billed	Re	ading	Reading	Usage
72741390	1.5	6/6/2022	34		1840	1912	72.0
Base Charges (Prepaid) 6/9/2022 to 7/8/2022 \$55.78							
Consumption	Charges	Tier 1	5	6.7	X	1.54	\$87.32
Proration Fact	tor: 1.1333	Tier 2	1.	5.3	Х	3.88	\$59.36
		Tier 3		0.0	х	5.03	\$0.00
		Tier 4		0.0	Х	6.45	\$0.00

Are you prepared for hurricane season? Visit

www.claycountygov.com/community/emergencymanagement/disaster-preparedness for more information.

Conserving Clay Tip #1: Water-efficient landscaping helps save water and can reduce your irrigation bill. Learn more at

www.sjrwmd.com/water-conservation/waterwiselandscaping

Know your days! Lawn and landscape irrigation is allowed no more than two days per week on designated days during Daylight Savings Time. Visit www.sjrwmd.com/wateringrestrictions to learn more.

Sewer Base Charges (Prepaid) \$0.00 Consumption Charges Х Days Previous Current Current Meter Meter Read Billed Reading Number Size Date Reading Usage \$0.00 Base Charges (Prepaid) 0.0 \$0.00 **Consumption Charges** Tier 1 х \$0.00 Proration Factor: 0.0 Tier 2 х Tier 3 0.0 \$0.00 Х

Please pay \$204.67 by 6/30/2022 to avoid a \$3.00 late fee. Make checks payable to CLAY COUNTY UTILITY AUTHORITY.

Your last payment of \$181.65 was posted to your account on 05/23/2022.

\$1.09 SJRWMD Cost Recovery Charge Capacity Fees (Prepaid) **Current Charges** \$204.67

Consumer Confidence and UCMR4 Reports are available at our office and online at:

Bill Summany

www.clayutility.org/wqr/OPG.pdf

Bill Date

Current Charges

Previous Balance

Late Charge (If Applicable)


TOTAL AMOUNT DUE

Alternative Water Supply Surcharge

\$204.67

\$0.00

Please return this portion with payment



Customer # 00230638 Route # MC05530015

Route Group 26

Lend A Helping Hand (If Applicable)

Previous Balance

Current Charges Past Due After

\$204.67 Total Amount Due

6/9/2022

\$204.67

6/30/2022

\$0.00

South Village Community Development Di 3965-2 Eagle Landing Parkway Irrigation

ADDRESSEE

MAIL PAYMENT TO:

SOUTH VILLAGE COMMUNITY DEVELOPMENT DISTRICT C/O GMS-SF, LLC 3989 EAGLE LANDING PKWY ORANGE PARK, FL 32065

Clay County Utility Authority 3176 Old Jennings Road Middleburg, Florida 32068

South Village CDD

Utility Schedule

Clay Electric Cooperative

Account #	Service Address	J	lun-22	,
5875489	3935-1 Eagle Landing/Water Fall	\$ 1	l,518.45 🖊	/
5929377	3935-2 Eagle Landing/St lights	 \$_	110.50 🗸	
6474431	4045-2 Eagle Crossing Dr	\$	69.00	\geq
9121614	938 TB Restroom	\$	34.12	_
9082354	875 TB Irrigation	\$	323.10 🗸	,
9117336	992 TB Camera Station	\$	32.60	
9117339	749 TB Camera Station	\$	31.10 V	•
9117340	3853 Pines Dr Camera Station	\$	26.50 V	
		\$ 2	2,145.37	
	Vendor #31			
	001.320.57200.43000	\$ 1	1,697.95	
	001.320.57200.46600	\$	447.42	
		 \$ 2	2,145.37	

South Village CDD

Utility Schedule

Clay Electric Cooperative

Account #	Service Address	Jun-22
5875489	3935-1 Eagle Landing/Water Fall	\$ 1,518.45
5929377	3935-2 Eagle Landing/St lights	\$ 110.50
6474431	4045-2 Eagle Crossing Dr	\$ 69.00
9121614	938 TB Restroom	\$ 34.12
9082354	875 TB Irrigation	\$ 323.10
9117336	992 TB Camera Station	\$ 32.60
9117339	749 TB Camera Station	\$ 31.10
9117340	3853 Pines Dr Camera Station	\$ 26.50
		\$ 2,145.37
	Vendor #31	
	001.320.57200.43000	\$ 1,697.95
	001.320.57200.46600	\$ 447.42
		\$ 2,145.37



Visit us online at CiayElectric.com

Toll Free: (800)-224-4917

Important Messages

If you are aware of an inoperative or malfunctioning outdoor light on Clay Electric's lines, call 1-800-224-4917 or use your MyClayElectric account to report the problem. Read your June Power Line for more

information.

Total **Amount Due** \$3,165.45 Due Date: 07/05/2022

Member Name EAGLE LANDING LIMITED PARTNSP Account # Trustee District: 06/13/2022 Statement Date: **Current Bill Due Date:** 07/05/2022 \$1,649.00 Previous Balance \$0.00 No Payment Received \$82.45 Late Charge Past Due Balance \$1,731.45

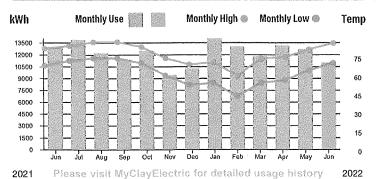
Current Charges Due 07/05/22 \$1,434.00

Past Due Balance of \$1,731.45 is subject to late fee, disconnection, and/or deposit if not


paid by 06/23/2022.


Service Address: #1 - 3935 EAGLE LANDING WATERFALL & LIGHTS

Rate Schedule Description	Meter No.	Reading From	g Dates To	Read Previous	lings Present	Multiplier	kWh Usage
GENERAL SERVICE-NON DEMAND	152191563	05/11/22	06/10/22	51777	62787	1	11,010



	ut Camina Datail	λ.
	ent Service Detail	
Access Charge		\$27.00
Energy Charge	11,010 kWh @ 0.0813	\$895.11
Power Cost Adjustment	11,010 kWh @ 0.0304	\$334.70
FLA Gross Receipts Tax		\$32.21
Florida State Sales Tax		\$89.59
Clay County Sales Tax		\$19.34
Clay Co Public Ser Utility Ta	×	\$35.26
Operation Round Up		\$0.79
Total Current Charges for	this Location	\$1,434.00





KEEP SEND

Billings not paid in full will incur a late charge of \$5.00 or 5% of the delinquent amount (whichever is greater) that will be added to your account.



PO Box 308 Keystone Heights, FL 32656-0308

PAY YOUR BILL 24/7

ONLINE: Check or credit/debit card at ClayElectric.com or download the mobile app.



1 MB 0.485 EAGLE LANDING LIMITED PARTNSP 5385 N NOB HILL RD SUNRISE FL 33351-4761

5 5732 C-22

The state of the s	Secure de la company de la com
Account Number	5875489
Past Due Balance	\$1,731.45
Current Charges Due 07/05/22	\$1,434.00
Total Amount Due	\$3,165.45

Checks must be in U.S. funds and drawn on a U.S. bank.







A Touchstone Energy Cooperative



POWER OUTAGES:

Steps to follow:

Check your fuses and breakers to ensure the problem is not within your electrical system.

- ▶ If the outage is not within your system, report it by calling 888-434-9844
 - Always stay away from downed power lines.

CONTACT US

Phone: 800-224-4917 Web: ClayElectric.com Mailing: PO Box 308

Keystone Heights, FL 32656

DOWNLOAD OUR APP:







DEFINITIONS:

Access Charge: The Access Charge recovers some of the fixed costs that come directly from serving an individual member, regardless of how much electricity is used. These costs include the cost of the meter, wire and other equipment used to deliver electricity to the home or business, as well as meter reading technology and billing expenses. All utilities have some type of an access charge. Power Cost Adjustment: The Power Cost Adjustment reflects the increases/decreases in the co-op's cost of power purchased wholesale from Seminole Electric Cooperative. The fluctuation in the Power Cost Adjustment is largely caused by changes in the cost of fuel for generation.

Operation Round Up: Operation Round Up is a program to generate and collect voluntary donations that are used to benefit organizations in Clay Electric's service area for the purpose of improving the quality of life of our members and their communities.



Auto Pay Free recurring payments from checking/savings or from a credit/debit card. Enroll at ClayElectric.com.

By Phone Free with checking/ savings account, or credit/debit card. Call (844) 936-2704.

Online Free with checking/savings account, or credit/debit card. Visit ClayElectric.com.

Pay Stations \$1.50 service fee** cash payments only. Visit ClayElectric.com for a list of authorized pay stations.

Mail Mail check or money order to: Clay Electric Cooperative P.O. Box 308 Keystone Heights, FL 32656



Visit us online at ClayElectric.com Toll Free: (800)-224-4917

Important Messages

If you are aware of an inoperative or malfunctioning outdoor light on Clay Electric's lines, call 1-800-224-4917 or use your MyClayElectric account to report the problem. Read your June Power Line for more

information.

Total **Amount Due** Due Date: 07/05/2022

EAGLE LANDING LIMITED Member Name PARTNSP 5929377 Account # Trustee District: 06/13/2022 **Statement Date:** 07/05/2022 **Current Bill Due Date:** Previous Balance \$110.00 \$0.00 No Payment Received Late Charge \$5.50 Past Due Balance \$115.50

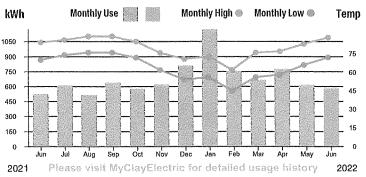
Current Charges Due 07/05/22

Past Due Balance of \$115.50 is subject to late fee, disconnection, and/or deposit if not paid by 06/23/2022.

\$105.00

Service Address: # 2 - 3935 EAGLE LANDING LANDSCAPE LIGHTS

Rate Schedule Description	Meter No.	Reading From	g Dates To	Read Previous	lings Present	Multiplier	kWh Usage
GENERAL SERVICE-NON DEMAND	152191565	05/11/22	06/10/22	24042	24622	1	580



Currei	nt Service Detail	
Access Charge		\$27.00
Energy Charge	580 kWh @ 0.0813	\$47.15
Power Cost Adjustment	580 kWh @ 0.0304	\$17.63
FLA Gross Receipts Tax		\$2.35
Florida State Sales Tax		\$6.54
Clay County Sales Tax		\$1.41
Clay Co Public Ser Utility Tax		\$2.88
Operation Round Up		\$0.04
Total Current Charges for th	nis Location	\$105.00

This Month Last Month This Month Avg Daily High Last Year 580 kWh kWh 88°F 30 days 29 days Avg kWh Avg kŴh 19 Avg kWh 18



KEEP SEND

Billings not paid in full will incur a late charge of \$5.00 or 5% of the delinquent amount (whichever is greater) that will be added to your account.



PO Box 308 Keystone Heights, FL 32656-0308

PAY YOUR BILL 24/7

ONLINE: Check or credit/debit card at ClayElectric.com or download the mobile app.



EAGLE LANDING LIMITED PARTNSP 5385 N NOB HILL RD SUNRISE FL 33351-0000

A SALAN STATE OF THE STATE OF T	
Account Number 5929377	
Market Ma	
Past Due Balance \$115.50	
Current Charges Due 07/05/22 \$105.00	
Experience production of the contract of the c	
Total Amount Due \$220.50	

Checks must be in U.S. funds and drawn on a U.S. bank.



CLAY ELECTRIC COOPERATIVE PO BOX 308 KEYSTONE HEIGHTS, FL 32656-0308 լեհրդՈհյլՈցելիներվեննյուիլեուլ<u>ի</u>կիրումիիիկիկիկիկիկիկ





A Touchstone Energy® Cooperative

POWER OUTAGES:

Steps to follow:

Check your fuses and breakers to ensure the problem is not within your electrical system.

If the outage is not within your system, report it by calling 888-434-9844

Always stay away from downed power lines.

CONTACT US

Phone: 800-224-4917 Web: ClayElectric.com Mailing: PO Box 308

Keystone Heights, FL 32656

DOWNLOAD OUR APP:







DEFINITIONS:

Access Charge: The Access Charge recovers some of the fixed costs that come directly from serving an individual member, regardless of how much electricity is used. These costs include the cost of the meter, wire and other equipment used to deliver electricity to the home or business, as well as meter reading technology and billing expenses. All utilities have some type of an access charge. Power Cost Adjustment: The Power Cost Adjustment reflects the increases/decreases in the co-op's cost of power purchased wholesale from Seminole Electric Cooperative. The fluctuation in the Power Cost Adjustment is largely caused by changes in the cost of fuel for generation.

Operation Round Up: Operation Round Up is a program to generate and collect voluntary donations that are used to benefit organizations in Clay Electric's service area for the purpose of improving the quality of life of our members and their communities.



Auto Pay Free recurring payments from checking/savings or from a credit/debit card. Enroll at ClayElectric.com.

By Phone Free with checking/ savings account, or credit/debit card. Call (844) 936-2704. Online Free with checking/savings account, or credit/debit card, Visit ClayElectric.com.

Pay Stations \$1.50 service fee** cash payments only. Visit ClavElectric.com for a list of authorized pay stations.

Mail Mail check or money order to: Clay Electric Cooperative P.O. Box 308 Keystone Heights, FL 32656



Important Messages

malfunctioning outdoor light on Clay Electric's

If you are aware of an inoperative or

lines, call 1-800-224-4917 or use your MyClayElectric account to report the problem.

Read your June Power Line for more

information.

Visit us online at ClayElectric.com Toll Free: (800)-224-4917

> Total **Amount Due**

> > Due Date: 07/05/2022

Member Name SOUTH VILLAGE COMMUNITY DEVEL DIST Account # 9121614

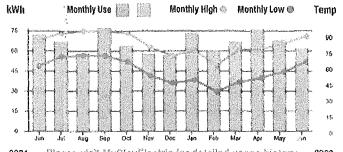
Trustee District: Statement Date: 06/13/2022

Current Bill Due Date: 07/05/2022 Previous Balance \$4.88

No Payment Received \$0.00 **Balance Forward** -\$4.88

Current Charges Due 07/05/22 \$39.00

Service Address: 935 TYNES BLVD RESTROOM



Currer	nt Service Detail	
Access Charge		\$27.00
Energy Charge	62 kWh @ 0.0813	\$5.04
Power Cost Adjustment	62 kWh @ 0.0304	\$1.88
FLA Gross Receipts Tax		\$0,87
Florida State Sales Tax		\$2.42
Clay County Sales Tax		\$0.52
Clay Co Public Ser Utility Tax	Elizabeth and Article	\$1.27
Total Current Charges for th	ls Location	\$39.00

2021 Places visit MyClayElectric for detailed usage history 2022 This Month. **Last Month** This Month Avg Daily High **Last Year** 88 kWh 62 kWh kWh

Phase 596 Maint

KEEP SEND

Billings not paid in full will incur a late charge of \$5.00 or 5% of the delinquent amount (whichever is greater) that will be added to your account.



PO Box 308 Keystone Heights, FL 32656-0308

PAY YOUR BILL 24/7 ONLINE: Check or credit/debit card at ClayElectric.com or download the mobile

DISC VER

SOUTH VILLAGE COMMUNITY DEVEL DIST 3989 EAGLE LANDING PKWY ORANGE PARK FL 32065-0000

Account Number 9	121614
Balance Forward	-\$4.88
Current Charges Due 07/05/22	\$39.00
Selection of the select	\$34.12

Checks must be in U.S. funds and drawn on a U.S. bank.







V/s/t us online at ClayElectric.com Toll Free: (800)-224-4917 Member Name SOUTH VILLAGE COMMUNITY
DEVEL DIST
Account # 5082354
Trustes District: 06
Statement Date: 06/13/2022
Current Bill Due Date: 07/05/2022
Previous Balance -\$37.59
No Payment Received \$0.00
Balance Forward -\$37.59

\$360.69

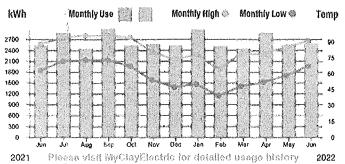
Important Messages

If you are aware of an inoperative or malfunctioning outdoor light on Clay Electric's lines, call 1-800-224-4917 or use your MyClayElectric account to report the problem. Read your June Power Line for more information.



Service Address: 875 TYNES BLVD IRRIGATION

Rate Schedule Description	Meter No. Rea		edings Present Multip	lier kWh Usage
GENERAL SERVICE-NON DEMAND	152055951 05/11/2	2 06/10/22 45956	48544 1	2,588



Curre	nt Service Detail	
Access Charge		\$27.00
Energy Charge	2,588 kWh @ 0.0813	\$210.40
Power Cost Adjustment	2,588 kWh @ 0.0304	\$78.68
FLA Gross Receipts Tax		\$8.10
Florida State Sales Tax		\$22.53
Clay County Sales Tax		\$4.86
Clay Co Public Ser Utility Ta	X	\$9.12
Total Current Charges for		\$360.69

Current Charges Due 07/05/22

This Month

Last Month

Last Year

2,548
kWh
30 days
Avg kWh
29 days
Avg kWh
88

Avg kWh
88

Pi²

2,544
kWh
29 days
Avg kWh
88

Avg kWh
88

Phase 5:6 Maint \$323.10

Å KEEP ▼ SEND

Billings not paid in full will incur a late charge of \$5.00 or 5% of the delinquent amount (whichever is greater) that will be added to your account.



PO Box 308 Keystone Helghts, FL 32656-0308

PAY YOUR BILL 24/7

ONLINE: Check or credit/debit card at ClayElectric.com or download the mobile app.



SOUTH VILLAGE COMMUNITY DEVEL DIST 3989 EAGLE LANDING PKWY ORANGE PARK FL 32065-0000

Account Number	9082354
Balance Forward	-\$37.59
Current Charges Due 07/05/22	
Total Amount Due	\$323.10

Checks must be in U.S. funds and drawn on a U.S. bank,







Toll Free: (800)-224-4917

Visit us online at ClayElectric.com

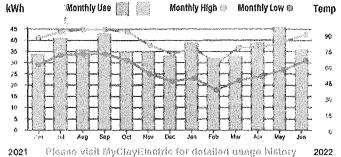
Important Messages

If you are aware of an inoperative or malfunctioning outdoor light on Clay Electric's lines, call 1-800-224-4917 or use your MyClayElectric account to report the problem. Read your June Power Line for more information.

Total **Amount Due** Due Date: 07/05/2022

Womber Name SOUTH VILLAGE COMMUNITY DEVEL DIST Account # 9117336 Trustee District: 06/13/2022 Statement Date: **Current Bill Due Date:** 07/05/2022 Previous Balance -\$3.10 No Payment Received \$0.00 **Balance Forward** -\$3.10 Current Charges Due 07/05/22 \$35.70

Readings Readings Multiplier kWh Usego To Previous Present	Garvice Address: 992 TYNES BLVD (State of the State
	Rate Schedule Description	water no substitute and the subs
GENERAL SERVICE-NON DEMAND 154736567 05/11/22 06/10/22 522 558 1 36	GENERAL SERVICE-NON DEMAND	



Currer	nt Service Detail	
Access Charge		\$27.00
Energy Charge	36 kWh @ 0.0813	\$2.93
Power Cost Adjustment	36 kWh @ 0.0304	\$1,09
FLA Gross Receipts Tax		\$0.80
Florida State Sales Tax		\$2.21
Clay County Sales Tax		\$0.48
Clay Go Public Ser Utility Tax		\$1.19
Total Current Charges for th	ls Location	\$35.70

This Month This Month Last Month Avg Daily High **Lest Year** 34 kWh 36 kWh Wh

Phase 5 & 6 Maint.

KEEP SEND

Billings not paid in full will incur a rate charge of \$5.00 or 5% of the delinquent amount (whichever is greater) that will be added to your account.



PO Box 308 Keystone Heights, FL 32656-0308

PAY YOUR BILL 24/7

ONLINE: Check or credit/debit card at ClayElectric.com or download the mobile app.



SOUTH VILLAGE COMMUNITY DEVEL DIST 3989 EAGLE LANDING PKWY ORANGE PARK FL 32065-0000

Account Number	9117336
Signals and integrating the property of the pr	र करते हैं। इस है जनके होते हैं। इस है अपने पर है
Balance Forward	-\$3.10
Current Charges Due 07/05/22	
Total Amount Due	\$32.60
FINESTATIONS DUB	ありて いん

Checks must be in U.S. funds and drawn on a U.S. bank.







Important Messages

malfunctioning outdoor light on Clay Electric's lines, call 1-800-224-4917 or use your MyClayElectric account to report the problem.

If you are aware of an inoperative or

Read your June Power Line for more

information.

Toll Free: (800)-224-4917

Visit us online at ClayElectric.com

Total **Amount Due**

> Due Date: 07/05/2022

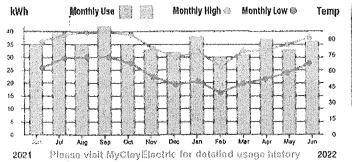
Monther Name SOUTH VILLAGE COMMUNITY DEVEL DIST Account # Trustee Dietrict: Statement Date: 08/13/2022

Current Bill Due Date:	07/05/2022
Previous Balance	-\$4.60
No Payment Received	\$0.00
Balance Forward	-\$4.60

Current Charges Due 07/05/22 \$35.70

Borvice Address: 749 TYNES BLVD CAMERA SYATION

Rate Schedule Description	Moter No	Reading Dates om To	Readings Previous Present	Multiplier kWh Usage
GENERAL SERVICE-NON DEMAND	154736569 05/	11/22 06/10/22	495 531	1 36



Curren	t Service Detail	
Access Charge		\$27.00
Energy Charge	36 kWh @ 0.0813	\$2.93
Power Cost Adjustment	36 kWh @ 0.0304	\$1.09
FLA Gross Receipts Tax		\$0.80
Florida State Sales Tax		\$2.21
Clay County Sales Tax		\$0.48
Clay Co Public Ser Utility Tax	Allega y 1 conframenos monocomo menos monocomo Al-Maletrolig =	\$1,19
Total Current Charges for thi		\$35.70

This Month Avg Daily High This Month **Last Month Last Year** 91°F 30 dave 29 days Avg kWh Avg town

Phase SiGMaint

KEEP SEND

Billings not paid in full will incur a late charge of \$5.00 or 5% of the delinquent amount (whichever is greater) that will be added to your account.



PO Box 308 Keystone Heights, FL 32656-0308

PAY YOUR BILL 24/7 ONLINE: Check or credit/debit card at ClayElectric.com or download the mobile app.



SOUTH VILLAGE COMMUNITY DEVEL DIST 3989 EAGLE LANDING PKWY ORANGE PARK FL 32065-0000

Account Number	9117339
Balance Forward	-\$4.60
Current Charges Due 07/05/22	
Total Amount Due	\$31.10

Checks must be in U.S. funds and drawn on a U.S. bank.







Important Messages

malfunctioning outdoor light on Clay Electric's

If you are aware of an inoperative or

lines, call 1-800-224-4917 or use your MyClayElectric account to report the problem.

Read your June Power Line for more

information.

Visit us online at ClayElectric.com Toll Free: (800)-224-4917

Total Amount Due

Due Date: 07/05/2022 Member Name SOUTH VILLAGE COMMUNITY

Account #

DEVEL DIST

9117940

06

Trustee District: 06/13/2022 Statement Date: Current Bill Due Date: 07/05/2022

Previous Balance -\$4.63 No Payment Received \$0.00

Balance Forward -\$4.63

Current Charges Due 07/05/22 \$31.13

Sarvice Address: 3853 ROYAL PINSS DR CAMERA STATION

This Month	Last Month	This Month Last Year	Avg Daily High	
0 kWh 30 days Avg kWh 0	0 kWh 29 days Avg kWh 0	0 kWh 28 days Avp kWh 0	88°F	FFOCT

Current Service Detail	
Access Charge	\$27.00
FLA Gross Receipts Tex	\$0.70
Florida State Sales Tax	\$1.93
Clay County Sales Tax	\$0.42
Clay Co Public Ser Utility Tax	\$1.08
Total Current Charges for this Location	\$31.13

Phase 526 Maint.

KEEP SEND

Billings not paid in full will incur a late charge of \$5.00 or 5% of the delinquent amount (whichever is greater) that will be added to your account.



PO Box 308 Keystone Heights, FL 32656-0308

PAY YOUR BILL 24/7

ONLINE: Check or credit/debit card at ClayElectric.com or download the mobile app.



SOUTH VILLAGE COMMUNITY DEVEL DIST 3989 EAGLE LANDING PKWY ORANGE PARK FL 32065-0000

Account Number	9117340
Balance Forward	-\$4.63
Current Charges Due 07/05/22	\$31.13
Total Amount Due	\$26.50

Checks must be in U.S. funds and drawn on a U.S. bank.







Invoice#: 17866

Date: 06/23/2022

Billed To: Eagle Landing

Project: 30080

Eagle Landing O/S

Description Quantity Price Ext Price
Q2 flowers 1.00 450.00 450.00
Notes: Invoice Total: \$450.00

Landscape-Contingency